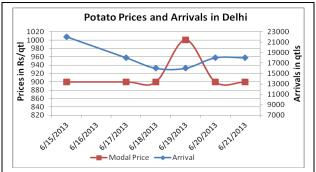
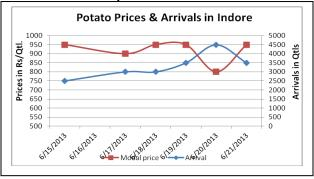
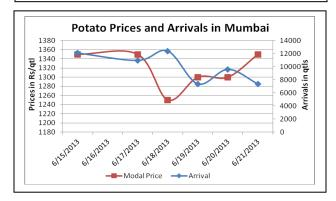
Potato Fundamentals:

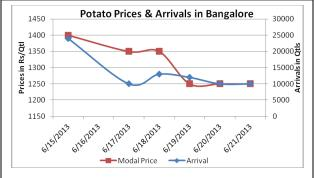
- In Delhi, maximum prices are being fetched by Haldwani potato at Rs 1950/ quintal followed by H.P/Una and U.P 'Chiosona' variety at Rs 1400 and Rs 1200/ quintal respectively.
- In **Samastipur (Bihar)**, release from cold storages is low by approximately 50% compared to previous year during same time. The reason is less demand in market and higher quantity stored in cold storages compared to last year.
- **In Kanpur,** potato modal prices have increased from Rs 775 to Rs 850/ quintal in last 3-4 days because of heavy rainfall. The other reason is green vegetables prices is rising so, consumers are shifting towards potato and demand is rising.

Potato Wholesale Prices & Arrivals trend in Consumption Centers









(Source: AGRIWATCH)

Potato Prices & Arrivals in major Mandi as on 20.06.2013

Mandis	Burdwan(W.B)	Khandauli	Farrukhabad	Kanpur	Indore	Tarkeshwar(W.B)	Bangalore
Price (Rs./Qtl)	725	700-800	800-850	750-950	500-1400	780	1200-1300
Arrivals (Qtl)	-	50000	800	12000	3500	-	10000

Potato Prices & Arrivals in major Mandi as on 19.06.2013

Mandis	Burdwan(W.B)	Khandauli	Farrukhabad	Kanpur	Indore	Tarkeshwar(W.B)	Bangalore
Price (Rs./Qtl)	730	700-800	800-850	700-900	500-1100	780	1200-1300
Arrivals (Qtl)	-	49000	800	11000	4500	-	10000

(Source: Agriwatch)





Market Intelligence System

Daily Potato Report

21 June, 2013

Potato Futures Analysis: (as on 20th June 2013)

Symbol	Exchange	Expiry Date	Today's Close Price	Previous Close Price	Net Change	Today's Open Interest	Previous Day Open Interest	Change
POTATO	MCX	15-Jul-13	853.5	848.1	5.4	7380	8190	-810
POTATO	NCDEX	20-Jun-13	860	850	10	1300	2300	-1000
POTATO	NCDEX	19-Jul-13	772	771	1	3200	3400	-200
POTATO	NCDEX	20-Aug-13	725	726	-1	10200	10200	0

(Source: MCX, NCDEX)

Daily Price Chart of MCX- Agra July Contract:



(Source: Agriwatch)

In MCX, July contract prices are hovering in the range of Rs 835 to Rs 865/ quintal. On the lower side, prices may find support at a level of Rs 820/ quintal whereas on the higher side prices may find resistance at a level of Rs 880/ quintal. Relative Strength Index (RSI) Indicator is moving upward which suggest prices may increase in coming days.

Expected Range-835-860





Market Intelligence System

Daily Potato Report

21 June, 2013

Potato Prices in major markets – Wholesale vs. Retail as on 20th June 2013

Centre	Min. Price	Max. Price	Modal Price	Retail Price
ABOHAR	400	560	480	1500
AGRA	800	900	850	1400
AHMEDABAD	750	1200	975	1500
AMRITSAR	450	550	500	1000
BANGALORE	1200	1300	1900	2400
BHUBANESHWAR	750	850	800	1000
CHANDIGARH	1375	1500	1438	2500
CHENNAI	1600	1800	1700	2400
DELHI	1280	1400	1360	1600
DELHI	800	1000	900	1200
GANGATOK	1200	1600	1400	1700
GUWAHATI	950	1050	1000	1300
INDORE	500	1400	1125	2000
JAIPUR	900	1000	955	1500
JAMMU	1000	1200	1100	1800
KOLKATA	840	860	850	1300
LUCKNOW	900	1100	1000	1400
NASIK	1400	1500	1460	1700
PATNA	800	1000	900	1400
PUNE	1100	1300	1200	1600
RAIPUR	900	1200	1100	1800
RANCHI	830	895	875	1200
SRINAGAR	1300	1500	1400	2000
TRIVENDRUM	2400	2800	2600	3500

(Source: State Civil Supplies Dept)

Disclaimer

The information contained in this document has been compiled by Agriwatch from sources believed to be reliable, such as NHB, Agmarknet, etc. and directly from traders in mandis. However, users of this data are requested to use the information with due caution and crosscheck with other sources. This document is not, and should not be construed as an offer to sell or buy any commodities. This document may not be reproduced, distributed or published without the express consent of SFAC



