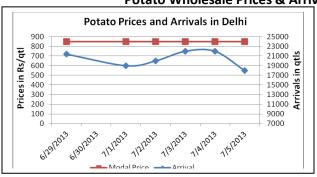
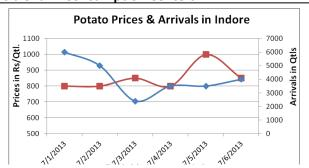
8 July, 2013

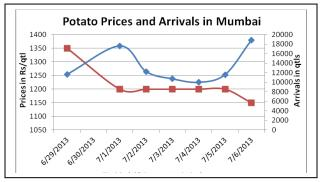
Potato Fundamentals:

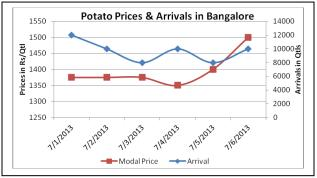
- In Bangalore, potato are arriving in market from U.P and West Bengal which are contributing approximately 75% and 25% respectively.
- In West Bengal, Tarkeshwar and Burdwan market prices are hovering in the range of Rs 780/ quintal and Rs 700/ quintal respectively.
- In Delhi, 80% of potato crop is arriving in market from Agra region whereas rest 20% is arriving in market from Shimla and Indore.
- **In Kanpur**, approximately 15% of cold storage potato has been released compared to 35% same time last year. Prices are hovering in the range of Rs 700 to 950/ quintal which are 20% lesser than last year.

Potato Wholesale Prices & Arrivals trend in Consumption Centers









(Source: AGRIWATCH)

Potato Prices & Arrivals in major Mandi as on 06.7.2013

Mandis	Burdwan(W.B)	Khandauli	Farrukhabad	Kanpur	Indore	Tarkeshwar(W.B)	Bangalore
Price (Rs./Qtl)	Closed	-	800-825	750-950	500-1200	Closed	1300-1700
Arrivals (Qtl)	-	-	4000	13000	4000	-	10000

Potato Prices & Arrivals in major Mandi as on 05.7.2013

Mandis	Burdwan(W.B)	Khandauli	Farrukhabad	Kanpur	Indore	Tarkeshwar(W.B)	Bangalore
Price (Rs./Qtl)	700	1000-1100	800-825	750-950	500-1200	780	1300-1500
Arrivals (Qtl)	-	40000	4000	13000	3500	-	8000

(Source: Agriwatch)





Potato Futures Analysis: (as on 6th July 2013)

Exchange	Expiry Date	Today's Close Price	Previous Close Price	Net Change	Today's Open Interest	Previous Day Open Interest	Change
MCX	15-Jul-13	798	795.3	2.7	1290	1410	-120
MCX	14-Aug-13	733.8	746	-12.2	13890	14040	-150
MCX	14-Sep-13	690.7	706.1	-15.4	15030	14700	330
NCDEX	19-Jul-13	746	775	-29	300	400	-100
NCDEX	20-Aug-13	683.00	696.00	-13	11500	12100	-600
NCDEX	20-Sep-13	650.00	675.00	-25	26300	27200	-900

(Source: MCX, NCDEX)

Daily Price Chart of MCX- Agra July Contract:



Candlestick chart trend reveals berishness in market as prices are continuously falling from last few days. RSI is moving downward. Prices closed below 9 and 18 days EMAs. Volumes are not supporting the prices in the market. Market is expected weak ahead as market participants are liquidating their long positions.

Potato Prices in major markets - Wholesale vs. Retail as on 6th July 2013





Market Intelligence System

Daily Potato Report

8 July, 2013

S. No.	Centre	Min. Price	Max. Price	Modal Price	Retail Price
1	AGRA	800	900	850	1400
2	AHMEDABAD	750	1200	975	1400
3	BHOPAL	1100	1200	1150	1300
4	BHUBANESHWAR	775	825	800	1100
5	CHANDIGARH	1125	1188	1156	2000
6	DELHI	800	1000	900	2000
7	INDORE	500	1200	850	2000
8	MUMBAI	900	1150	1025	2000
9	BANGALORE	1300	1700	1500	1800
10	CHENNAI	1700	1900	1800	2400
11	DEHRADUN	1483	1650	1600	2500
12	DEHRADUN	1000	1125	1075	1600
13	GANGATOK	1400	2000	1700	2000
14	GUWAHATI	950	1050	1000	1400
15	JAIPUR	1000	1100	1060	1600
16	JAMMU	1000	1100	1050	1500
17	JAMMU	800	1000	900	1300
18	LUCKNOW	900	1100	1000	1200
19	NASIK	1200	1300	1260	1500
20	RANCHI	722	810	775	1000
21	SHIMLA	1700	1900	1800	2000
22	TRIVANDRUM	2000	2500	2250	3000
				//	

(Source: State Civil Supplies Dept)

Disclaimer

The information contained in this document has been compiled by Agriwatch from sources believed to be reliable, such as NHB, Agmarknet, etc. and directly from traders in mandis. However, users of this data are requested to use the information with due caution and crosscheck with other sources. This document is not, and should not be construed as an offer to sell or buy any commodities. This document may not be reproduced, distributed or published without the express consent of SFAC



