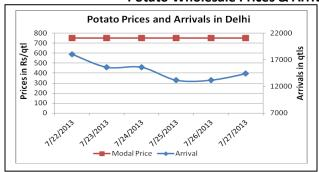
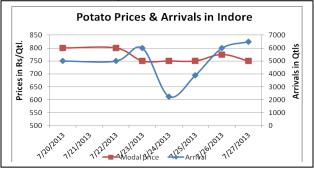
29 July, 2013

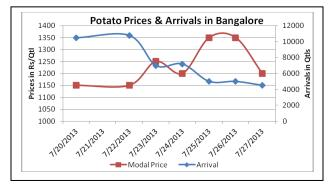
Potato Fundamentals:

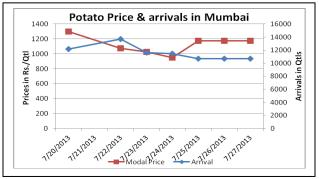
- In **West Bengal**, approximately 38% of cold storage potatoes have been released compared to previous year total cold storage capacity of 33% during same time.
- **In Bihar**, release from cold storage is approximately 20% compared to previous year's release of 40% during same time. Potato market ahead seems to be sluggish due to higher stock.
- In **Khandauli (Agra)**, approximately 15-20% of potatoes are released from the cold storages compared to previous year release of approximately 30% during same time
- According to trade sources in samastipur (Bihar), releases from cold storages have declined to 60-70% compared to previous year during same time.

Potato Wholesale Prices & Arrivals trend in Consumption Centers









(Source: AGRIWATCH)

Potato Prices & Arrivals in major Mandis as on 27.7.2013

Mandis	Burdwan(W.B)	Khandauli	Farrukhabad	Kanpur	Indore	Tarkeshwar(W.B)	Bangalore
Price (Rs./Qtl)	Closed	700-800	700-720	500-850	500-1000	Closed	1000-1400
Arrivals (Qtl)	-	22500	4500	11000	6500	-	4500

Potato Prices & Arrivals in major Mandis as on 26.7.2013

Mandis	Burdwan(W.B)	Khandauli	Farrukhabad	Kanpur	Indore	Tarkeshwar(W.B)	Bangalore
Price (Rs./Qtl)	720	700-800	700-800	500-800	500-1050	780	1300-1400
Arrivals (Qtl)	-	21700	4000	14000	6000	-	5000

(Source: Agriwatch)





29 July, 2013

Potato Futures Analysis: (as on 27th July 2013)

Symbol	Exchange	Expiry Date	Today's Close Price	Previous Close Price	Net Change	Today's Open Interest	Previous Day Open Interest	Change
POTATO	MCX	14-Aug-13	624	703	-79	62100	12660	49440
POTATO	MCX	14-Sep-13	694.8	653.7	41.1	12870	22050	-9180
POTATO	NCDEX	20-Aug-13	3501.00	669.00	2832	970	930	40
POTATO	NCDEX	20-Sep-13	3369.00	644.00	2725	2070	2080	-10

(Source: MCX, NCDEX)

Daily Price Chart of MCX- Agra August Contract:



(Source: Agriwatch)

Candlestick chart pattern reveals bearish trend in the market, however prices are trying to recover. RSI is moving up in oversold zone indicates prices may go up for short term. Prices closed below 9 and 18 days EMAs. Volumes are not supporting the prices in the market.





29 July, 2013

Potato Prices in major markets - Wholesale vs. Retail as on 26 July 2013

Centre	Min. Price	Max Price	Modal Price	Retail Price
AGRA	600	700	650	1200
AHMEDABAD	650	1150	900	1500
AMRITSAR	600	700	650	1500
BANGALORE	1200	1400	1300	1800
CHANDIGARH	1125	1250	1188	1800
CHENNAI	1600	1800	1700	2400
DEHRADUN	1050	1115	1075	1600
DELHI	700	2000	1350	2500
DELHI	600	950	775	1500
GANGATOK	1500	2000	1800	2000
GUWAHATI	950	1250	1100	1800
INDORE	500	1050	775	1800
JAIPUR	775	825	805	1250
JAMMU	1000	1200	1100	1500
KOLKATA	800	820	810	1100
LUCKNOW	800	1000	900	1150
NASIK	1000	1200	1110	1400
PATNA	750	850	800	1300
RAIPUR	900	1150	1100	1600
RANCHI	737	800	780	1000
SHIMLA	2200	2400	2300	2500
SRINAGAR	1150	1300	1200	1800
SURAT	1000	1200	1100	1800

(Source: State Civil Supplies Dept)

Disclaimer

The information contained in this document has been compiled by Agriwatch from sources believed to be reliable, such as NHB, Agmarknet, etc. and directly from traders in mandis. However, users of this data are requested to use the information with due caution and crosscheck with other sources. This document is not, and should not be construed as an offer to sell or buy any commodities. This document may not be reproduced, distributed or published without the express consent of SFAC



