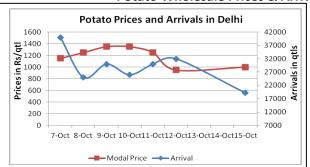
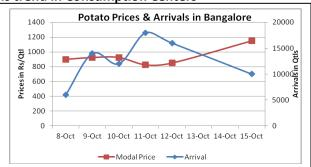
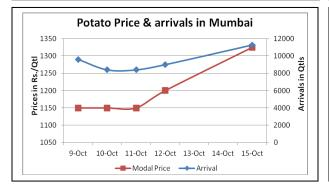
Potato Fundamentals:

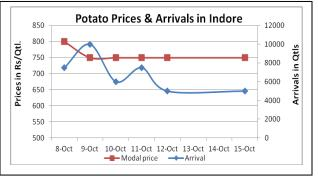
- In **Bangalore**, maximum potato crop is arriving in market from 'Hassan' only whereas hardly 5%-10% of crop is arriving from U.P which is able to fetch a price of Rs 1300/ quintal.
- In **West Bengal an U.P,** sowing is expected to start after 'Diwali' only which normally starts during mid of October. According to trade sources from West Bengal, potato prices are expected to increase further once trading starts in market after the occasion of Durga Puja.
- In **Khandauli (Agra)**, prices of potatoes are stable and hovering in the range of Rs 800 to Rs 1000/ quintal from last few days because of higher demand during this season.
- In **Delhi**, potato crop is arriving in market from U.P, M.P, Karnataka and Shimla. In wholesale market Surya variety from U.P is able to fetch a maximum price of Rs 1750/ quintal among cold storages variety. Fresh potatoes are ranging between Rs 1900 to Rs 2600/ quintal.

Potato Wholesale Prices & Arrivals trend in Consumption Centers









(Source: AGRIWATCH)

Potato Prices & Arrivals in major Mandis as on 15.10.2013

Mandis	Burdwan(W.B)	Khandauli	Farrukhabad	Kanpur	Indore	Tarkeshwar(W.B)	Bangalore
Price (Rs./Qtl)	Closed	900-1000	800-900	600-900	500-1000	Closed	1000-1300
Arrivals (Qtl)	Closed	54000	3240	10600	5000	Closed	10000

Potato Prices & Arrivals in major Mandis as on 12.10.2013

Mandis	Burdwan(W.B)	Khandauli	Farrukhabad	Kanpur	Indore	Tarkeshwar(W.B)	Bangalore
Price (Rs./Qtl)	Closed	800-1000	800-900	600-1000	500-1000	Closed	800-900
Arrivals (Qtl)	Closed	80000	2250	16000	5000	Closed	16000

(Source: Agriwatch)





Market Intelligence System

Daily Potato Report

17 October, 2013

Potato Futures Analysis: (As on 15th October2013)

	Exchange	Expiry Date	Today's Close Price	Previous Close Price	Net Change	Today's Open Interest	Previous Day Open Interest	Change
POTATO	MCX	31-Mar-14	875.80	870.70	5.1	7110	7110	0
POTATO	MCX	30-Apr-14	845.70	837.00	8.7	2520	2505	15

(Source: MCX)

Daily Price Chart of MCX- Agra March Contract:



Candlestick chart pattern reveals bullish sentiments in the market. RSI is moving upward indicates prices may go up for short term. Prices closed above 9 and 18 days EMAs. On the higher side, prices may find resistance at a level of Rs 890/ quintal whereas on the lower side prices may find support at a level of 855/ quintal. Overall it is expected that market is firm for next few days.





Potato Prices in major markets - Wholesale vs. Retail as on 15 October 2013

Centre	Min. Price	Max. Price	Modal. Price	Retail Price
AHMEDABAD	900	1500	1200	1700
AMRITSAR	550	750	650	1500
BANGALORE	1500	1700	1600	2200
CHANDIGARH	900	1100	1000	1600
CHENNAI	1400	1600	1500	2000
DELHI	900	1100	1000	2500
GUWAHATI	1200	1350	1275	1600
INDORE	500	1000	750	1800
JAIPUR	750	850	805	1300
JAMMU	1500	1600	1550	2000
LUCKNOW	1000	1200	1100	1360
MUMBAI	1150	1600	1375	2000
NAGPUR	950	1250	1100	2000
NASIK	1000	1200	1110	1400
PATNA	1000	1100	1050	1600
RAIPUR	1000	1200	1100	1800
RANCHI	705	790	770	1000
SHIMLA	1400	1500	1450	2000
SRINAGAR	1100	1300	1200	1500
SURAT	1000	1100	1050	1600
TRIVANDRUM	2000	2400	2200	3000

(Source: State Civil Supplies Dept)

Disclaimer

The information contained in this document has been compiled by Agriwatch from sources believed to be reliable, such as NHB, Agmarknet, etc. and directly from traders in mandis. However, users of this data are requested to use the information with due caution and crosscheck with other sources. This document is not, and should not be construed as an offer to sell or buy any commodities. This document may not be reproduced, distributed or published without the express consent of SFAC



