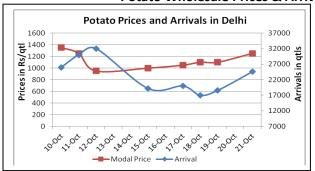
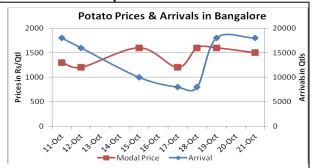
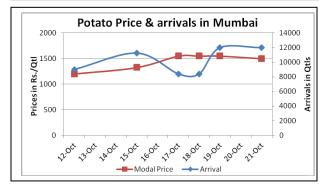
Potato Fundamentals:

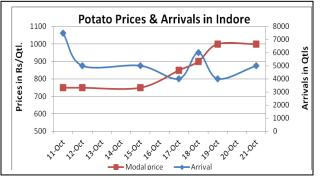
- In **West Bengal**, Tarkeshwar market prices have increased and trading around Rs 1020/ quintal and expected to increase ahead.
- In **Delhi**, potato crop is arriving in market from U.P, M.P, Karnataka and Shimla. In wholesale market Surya variety from U.P is able to fetch a maximum price of Rs 1800/ quintal among cold storages variety. Fresh potatoes are ranging between Rs 1750 to Rs 2650/ quintal.
- In **Bangalore**, maximum potato crop is arriving in market from 'Hassan' only whereas hardly 5%-10% of crop is arriving from U.P which is able to fetch a price of Rs 1300/ quintal.
- In **Khandauli (Agra)**, prices of potatoes are stable and hovering in the range of Rs 900 to Rs 1200/ quintal from last few days because of higher demand during this season.

Potato Wholesale Prices & Arrivals trend in Consumption Centers









(Source: AGRIWATCH)

Potato Prices & Arrivals in major Mandis as on 21.10.2013

Mandis	Burdwan(W.B)	Khandauli	Farrukhabad	Kanpur	Indore	Tarkeshwar(W.B)	Bangalore
Price (Rs./Qtl)	1000	1500-1600	1000-1100	800-1150	500-1500	1100	1200-1800
Arrivals (Qtl)	-	63000	1800	22000	5000	-	18000

Potato Prices & Arrivals in major Mandis as on 19.10.2013

Mandis	Burdwan(W.B)	Khandauli	Farrukhabad	Kanpur	Indore	Tarkeshwar(W.B)	Bangalore
Price (Rs./Qtl)	Closed	1300-1400	900-1000	700-1200	500-1500	Closed	1400-1800
Arrivals (Qtl)		72000	3600	17000	4000	-	18000

(Source: Agriwatch)





22 October, 2013

Potato Futures Analysis: (As on 21th October2013)

	Exchange	Expiry Date	Today's Close Price	Previous Close Price	Net Change	Today's Open Interest	Previous Day Open Interest	Change
POTATO	MCX	31-Mar-14	895.00	884.40	10.6	8505	8145	360
POTATO	MCX	30-Apr-14	855.70	850.00	5.7	3090	2745	345

(Source: MCX)

Daily Price Chart of MCX- Agra March Contract:



(Source: Agriwatch)

Candlestick chart pattern reveals bullish sentiment in the market. RSI is moving up in overbought zone indicates prices may correct in short term. Prices closed above 9 and 18 days EMAs. Volumes are not supporting the prices in the market.





22 October, 2013

Potato Prices in major markets – Wholesale vs. Retail as on 21 October 2013

Centre	Min. Price	Max. Price	Modal Price	Retail Price
AHMEDABAD	1000	1500	1250	1700
BANGALORE	1000	1400	1200	1800
CHENNAI	1600	1800	1700	2400
DELHI	875	2750	1812	3000
GANGATOK	1500	1700	1600	2100
GUWAHATI	1400	1600	1500	1800
INDORE	500	1500	1000	1800
JAIPUR	1000	1100	1060	1600
JAMMU	1600	1700	1650	2000
KOLKATA	970	990	980	1300
LUCKNOW	1125	1325	1225	1600
MUMBAI	1300	1600	1450	2000
NAGPUR	950	1250	1100	2000
NASIK	1100	1300	1210	1500
PATNA	1300	1400	1350	1700
RAIPUR	1200	1400	1340	2000
RANCHI	1400	1800	1680	2500
SHIMLA	2400	2600	2500	3000
SRINAGAR	1200	1400	1300	1800

(Source: State Civil Supplies Dept)

Disclaimer

The information contained in this document has been compiled by Agriwatch from sources believed to be reliable, such as NHB, Agmarknet, etc. and directly from traders in mandis. However, users of this data are requested to use the information with due caution and crosscheck with other sources. This document is not, and should not be construed as an offer to sell or buy any commodities. This document may not be reproduced, distributed or published without the express consent of SFAC



