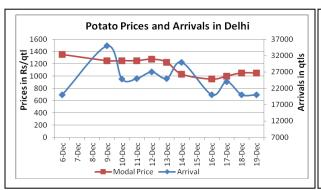
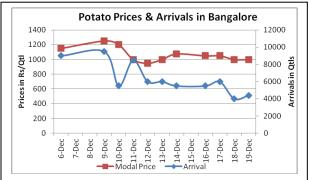
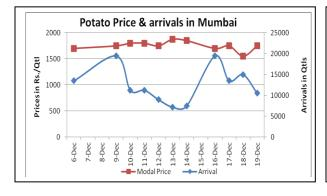
Potato Fundamentals:

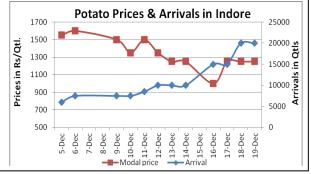
- Potato arrivals were reported down in Mumbai domestic market.
- In West Bengal, approximately 8-10% of potatoes are left in cold storages which were filled with 64 lakh tons of potatoes this year.
- In UP, Potato crop is in maturity stage, crop condition is good. However, continuation of fog and severe cold may impact on potato production in coming days.
- In Bangalore, around 80% of potatoes are coming from U.P and rest 20% is arriving in market from local ("Kolar") region.
- In Delhi, prices of cold storage crop from U.P and Punjab is hovering in the range of Rs 1000-Rs 1400/quintal. Prices of new crop from Punjab, Haryana and U.P are hovering in the range of Rs 1120-Rs 1400/quintal.

Potato Wholesale Prices & Arrivals trend in Consumption Centers









(Source: AGRIWATCH)

Potato Prices & Arrivals in major Mandis as on 19.12.2013

Mandis	Burdwan(W.B)	Khandauli	Farrukhabad	Kanpur	Indore	Tarkeshwar(W.B)	Bangalore
Price (Rs./Qtl)	1120	1500-1400	950-1000	800-1100	500-2000	1200-1250	900-1100
Arrivals (Qtl)	-	20000	30000	24000	15000	-	4400

Potato Prices & Arrivals in major Mandis as on 18.12.2013

Mandis	Burdwan(W.B)	Khandauli	Farrukhabad	Kanpur	Indore	Tarkeshwar(W.B)	Bangalore
Price (Rs./Qtl)	1120	1400-1500	1025	800-1200	500-2000	1280	900-1100
Arrivals (Qtl)	-	18000	20000	20000	20000	-	4000

(Source: Agriwatch)





Market Intelligence System

Potato Futures Analysis: (As on 20th December 2013)

	Exchange	Expiry Date	Today's Close Price	Previous Close Price	Net Change	Today's Open Interest	Previous Day Open Interest	Change
POTATO	MCX	31-Mar-14	963.90	959.10	4.8	20445	20235	210
POTATO	MCX	30-Apr-14	954.40	948.00	6.4	9750	9450	300
POTATO	MCX	30-May-14	975.90	962.00	13.9	5010	4980	30
POTATO	MCX	30-Jun-14						

(Source: MCX)

Daily Price Chart of MCX- Agra March Contract:



(Source: Agriwatch)

Candlestick chart pattern reveals bullish trend in the market. RSI is moving upward indicates prices may go up further for short term. Prices closed above 9 and 18 days EMAs which indicates short term up trend in market. Prices may take support at 940 levels in coming days.





Market Intelligence System

Daily Potato Report 20th December 2013

Potato Prices in major markets – Wholesale vs. Retail as on 19 December 2013

Centre	Min Price	Max Price	Modal Price	Retail Price
AHMEDABAD	1200	1900	1550	1700
AMRITSAR	640	820	780	1500
BANGALORE	1600	2000	1750	2800
BARAUT	900	1000	950	1300
BHOPAL	1400	1600	1500	1800
CHANDIGARH	1000	1200	1100	1600
CHENNAI	2000	2400	2200	3200
DELHI	1000	1400	1200	2000
GANGATOK	1800	2100	2000	3500
GUWAHATI	1780	1820	1800	2000
HYDERABAD	1100	1500	1300	2000
JAIPUR	1000	1100	1055	1800
LUCKNOW	1000	1200	1100	1500
MUMBAI	2500	3200	2800	4000
NASIK	1900	2000	1960	2200
PATNA	1400	1700	1550	2000
PUNE	1500	2000	1800	2500
RANCHI	1500	1800	1750	2500
SURAT	1700	2000	1850	3000
TRIVENDRUM	2800	3200	3000	3800

(Source: State Civil Supplies Dept)

Disclaimer

The information contained in this document has been compiled by Agriwatch from sources believed to be reliable, such as NHB, Agmarknet, etc. and directly from traders in mandis. However, users of this data are requested to use the information with due caution and crosscheck with other sources. This document is not, and should not be construed as an offer to sell or buy any commodities. This document may not be reproduced, distributed or published without the express consent of SFAC



