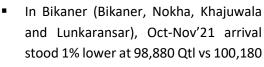
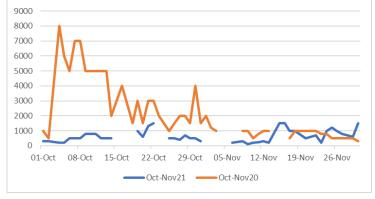


- In Jodhpur, guar seed prices remained steady as compared to previous day amid firm arrival, In Rajasthan arrival stood at 4,000 Qtl as compared to 3,650 Qtl previous day, In Haryana arrival stood at 2,400 Qtl Vs 2,950 Qtl previous day. Additionally, futures market too went down.
- India's guar gum exports increased in the month of October 2021 by 21.74% to 23,292 tonnes compared to 19,132 tonnes during previous month at an average FoB of US \$ 1849 per tonne in the month of Oct'2021 as compared to US \$ 1756 per tonne previous month. Further, the gum shipments were up by 62.53% in Oct'2021 compared to the same period last year. Of the total exported quantity, around 10,083 tonnes bought by US, Russia 3,327 tonnes, Germany 2,711 tonnes, china 789 tonnes, Australia 466 tonnes and Canada 911 tonnes.
- India's guar split exports decreased in the month of Oct'2021 by 29.51% to 2,580 tonnes compared to 3,660 tonnes previous month at an average FoB of US \$ 1325 per tonne in the month of Oct'21 compared to US \$ 1,370 per tonne previous month. However, the guar split shipments gone down by 24.78 % in Oct 2021 compared to the same period last year. Of the total exported quantity, around 1,900 tonnes bought by China, US 500 tonnes and Netherland 120 tonnes.
- In sri Ganganagar, Oct-Nov'21 arrival stood 74% lower at 27,450 Qtl vs 104,900 Qtl in same period last year. Whereas, in Oct'21 arrival stood 85% lower at 13,400 Qtl vs 88,000 Qtl and in Noveber'21 arrival stood 17% lower at 14,050 Qtl vs 16,900 Qtl last year same period.



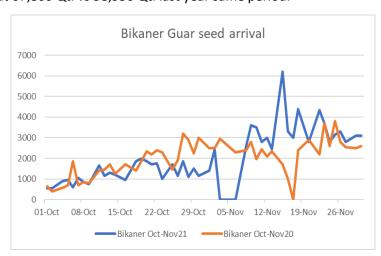


Sri ganganagrar guar seed arrival In Qtl

Qtl in same period last year. Whereas, in Oct'21 arrival stood 25% lower at 31,080 Qtl vs 41,230 Qtl and in Noveber'21 arrival stood 15% higher at 67,800 Qtl vs 58,950 Qtl last year same period.

■ In November'21, Jodhpur guar seed prices declined by 20-22% on firm arrival of new season crop and prices closed to one month low. Jodhpur guar gum corrected by 25-29% in November followed by weakness in guar seed prices. However, guar seed prices are still more than 45% higher YoY on lower production expectation.





arrival stood at 11,040 Qtl vs 7,210 Qtl previous week and in Gujarat arrival stood at 441 Qtl vs 556 Qtl previous week.

As on 24th Nov 2021, data released by Baker Hughes, the number of oilrigs in USA increased by 6 to 467 compared to 461 previous week. Monthly oilrig count in Oct'21 stood at 438 vs 201 last year same period. Increase in oilrig count continued this week as well, increase in oilrig count in US likely to boost export



- demand which is major importer of guar. Additionally, Currently rupee against US dollar remained weak, likely to stimulate guar exports.
- As per sources, farmers are willing to hold more guar produce this year due to anticipation of higher prices in future.
- According to Rajasthan govt 2021-22 first advance estimates, Guar seed production estimate pegged at 13.73 lakh tonnes vs 11.36 lakh tonne last year, Additionally, 2021-22 acreage stood at 21.13 lakh hectare as compared to 24.84 lakh hectare last year. Yield pegged higher at 650 kg/Ha vs 458 kg/Ha last year.
- According to Gujarat govt 2021-22 first advance estimates, Guar Seed production estimate pegged at 1.01 lakh tonne Vs 0.85 Lakh tonnes last year, Additionally, 2021-22 acreage stood at 1.21 lakh ha Vs 1.22 lakh ha. Yield pegged higher at 873 kg/ha Vs 699 Kg/ Ha last year.
- According to the provisional data from Agricultural and Processed Food Products Export Development Authority (APEDA), the guar gum exports from India increased by 30% to 1.07 lakh tonnes during April-July (2020-2021) this fiscal vs 0.82 lakh tonnes during the corresponding period last year. In value terms, the exports witnessed a decline of 27% to Rs. 865 crores vs Rs. 683 Cr. crores same period last year.

Previous Updates:

- India's guar gum exports increased in the month of September 2021 by 4.76% to 19,132 tonnes compared to 18,262 tonnes during Aug 2021 at an average FoB of US \$ 1756 per tonne in the month of Sept'2021 as compared to US \$ 1699 per tonne in the month of Aug 2021. Further, the gum shipments were up by 37.85% in Sept'2021 compared to the same period last year. Of the total exported quantity, around 7,535 tonnes is bought by US, Russia 3,261 tonnes, Germany 2,117 tonnes, china 696 tonnes, Australia 686 tonnes and Canada 547 tonnes.
- India's guar split exports increased in the month of Sept'2021 by 72.64% to 3,660 tonnes compared to 2,120 tonnes during Aug'2021 at an average FoB of US \$ 1370 per tonne in the month of Sept'21 compared to US \$ 1101 per tonne in the month of Aug'2021. However, the guar split shipments gone up by 83 % in Sept 2021 compared to the same period last year. Of the total exported quantity, around 3,330 tonnes bought by China, US 240 tonnes and Netherland 120 tonnes.
- Outlook: The guar seed and guar gum prices are likely to trade with weak to steady bias amid firm arrival which kept prices under pressure. Guar seed prices are expected to trade around Rs5200-5600/Qtl.

NCDEX-FUTURES MARKET – Guar Seed									
Contract	%	Open	High	Low	Close	Volume	Change	OI	Change
Dec-21	-0.20	5510	5725	5510	5605	13155	-5665	28585	-4810
Jan-22	-0.30	5655	5793	5600	5667	31885	4775	43380	6720



NCDEX-FUTURES MARKET- Guar Gum									
Contract	%	Open	High	Low	Close	Volume	Change	OI	Change
Dec-21	-0.27	9892	10048	9662	9775	5990	255	15320	-4,550
Jan-22	-0.29	9950	10184	9780	9896	13805	320	38715	3,460

Guar seed Stock Position:							
Stocks	Demat	In-Process	Total				
Stocks	04-Dec-21	04-Dec-21	04-Dec-21				
Bikaner	17011	100	17111				
Deesa	138	-	138				
Sri Ganganagar	1291	-	1291				
Jodhpur	714	-	714				
Nokha	-	-	-				



Guar Gum Stock Position:						
Stocks	Demat	In-Process	Total			
	04-Dec-21	04-Dec-21	04-Dec-21			
Deesa	120	-	120			
Bikaner	3635	50	3685			
Jodhpur	13830	80	13910			
Nokha	4273	50	4323			
Sri Ganganagar	90	-	90			
			06-Dec-21			
Churi and Korma Prices:			06-Dec-21			
Commodity	Center		Rs./75 kg.			
Churi	Jodhpur		2422.5			
Korma	Jodhpur	3735				
Churi	Sri Ganganagar	NA				
Korma	Sri Ganganagar	NA				

Guar Export Prices:	06-Dec-21	06-Dec-21	
	Variety	Value (Rs/Kg)	Value (\$/MT)
Guargum/Split (Mundra Port)		NR	NR
Guargum Powder	200 Mesh 5000 CPS	NR	NR
-	200 Mesh 3500 CPS	NR	NR
Guargum Meal	Meal 40%	NR	NR
_	Meal 50%	NR	NR



Guar seed EDD:					
	10-Dec-21	10-Jan-21	10-Feb-22	10-Mar-22	10-Apr-22
Bikaner	200	1582	502	40	20
Deesa	-	-	-	-	-
Sri Ganganagar	30	-			
Jodhpur	-	-	-	-	-
Nokha	-	-	-	-	-

Guar Gum EDD:								
	10-Dec-21	10-Jan-21	10-Feb-22	10-Mar-22	10-Apr-22			
Deesa	-	-	-	-	-			
Bikaner	50	553	74	596	-			
Jodhpur	685	80	313	546	690			
Nokha	75	200	339	249	389			
Sri Ganganagar	-	-	10	-	30			



Commodity Prices (Rs/QtI)								
	District	Centre		6-Dec- 4-Dec-				
Guar Seed			21	21				
	Jodhpur	Jodhpur (Loose)	5400	5400	Unch			
	Codilpui	Jodhpur(Delivery)	5670	5670	Unch			
		Sri-Ganganagar(Loose)	5500	5350	150			
		Sri-Ganganagar (Delivery)	5650	5500	150			
	Sri-Ganganagar	Rawla (Loose)	NR	NR	-			
		Gharsana (Loose)	NR	NR	-			
		Raisinghnagar (Loose)	NR	NR	-			
		Bikaner (Loose)	5500	5480	20			
		Bikaner (Delivery)	5775	5754	21			
		Nokha(Loose)	5450	5500	-50			
Rajasthan	Bikaner	Nokha (Delivery)	5723	5775	-53			
-		Khajuwala (Loose)	5450	5500	-50			
		Khajuwala (Delivery)	5723	5775	-53			
		Lunkaransar (Loose)	5500	5500	Unch			
		Hanumangarh (Loose)	5500	5500	Unch			
		Hanumangarh (Delivery)	5775	5775	Unch			
	Hanumangarh	Nohar (Loose)	NR	NR	-			
		Pilibanga (Loose)	NR	NR	-			
	Nagaur	Nagaur (Loose)	NR	NR	-			
	Churu	Churu (Delivery)	NR	NR	-			
	Alwar	Alwar (Loose)	NR	NR	-			
	Higgs	Adampur (Loose)	5400	5150	250			
	Hisar	Adampur (Delivery)	5670	5408	263			
	Phiweni	Bhiwani (Delivery)	5700	5600	100			
	Bhiwani	Siwani (Loose)	5500	5500	Unch			
Haryana		Sirsa (Loose)	5300	5300	Unch			
	Since	Dhabwali (Loose)	NR	NR	-			
	Sirsa	Dhabwali (Delivery)	NR	NR	-			
		Ellanabad (Loose)	NR	NR	-			
	Fatehabad	Fatehabad (Loose)	5400	5300	100			
	Banaskantha	Deesa (Loose)	NA	NA	-			
Outomat	Patan	Patan (Loose)	5400	5135	265			
Gujarat	Rajkot	Rajkot (Loose)	5600	5675	-75			
	Jamnagar	Dhrol (Loose)	NA	NA	-			
Madhya Pradesh	Gwalior	Dabra (Loose)	NR	NR	-			



Guar Gum					
Rajasthan	Jodhpur	Jodhpur	10000	10100	-100
	Alwar	Alwar	NR	NR	-
	Hanumangarh	Nohar	NR	NR	-
	Bhiwani	Bhiwani	9800	9700	100
		Sirsa	10200	10000	200
Haryana	Sirsa	Dhabwali	NR	NR	-
		Ellanabad	NR	NR	-
	Fatehabad	Fatehabad	10100	10100	Unch

Guar Seed Arriva	als in Key Centers					
Commodity			Arrivals (Arrivals (Quintals)		
Guar Seed	District	Centre	6-Dec- 21	4-Dec- 21	Change	
	Jodhpur	Jodhpur	50	40	10	
		Sri-Ganganagar	1000	1000	Unch	
	Sri-Ganganagar	Rawla	NR	NR	-	
	Sri-Ganganagai	Gharsana	NR	NR	-	
		Raisinghnagar	NR	NR	-	
		Bikaner	1300	1000	300	
	Bikaner	Nokha	800	750	50	
Rajasthan	Dikaner	Khajuwala	200	150	50	
		Lunkaransar	500	600	-100	
		Hanumangarh	150	110	40	
	Hanumangarh	Nohar	NR	NR	-	
		Pilibanga	NR	NR	-	
	Nagaur	Nagaur	NR	NR	-	
	Churu	Churu	NR	NR	-	
	Alwar	Alwar	NR	NR	-	
	Hisar	Adampur	600	500	100	
	Bhiwani	Bhiwani	500	300	200	
	Diliwaiii	Siwani	500	50	450	
Haryana		Sirsa	1300	1500	-200	
	Sirsa	Dhabwali	NR	NR	-	
		Ellanabad	NR	NR	-	
	Fatehabad	Fatehabad	50	50	Unch	
	Banaskantha	Deesa	NA	NA	-	
Gujarat	Patan	Patan	64	13	51	
Gujarat	Rajkot	Rajkot	50	50	Unch	
	Jamnagar	Dhrol	NA	NA	-	



Madhya Pradesh	Gwalior	Dabra	NR	NR	-
Total Arrivals/Above	Total Arrivals/Above Markets		7064	6113	951

Disclaimer

The information and opinions contained in the document have been compiled from sources believed to be reliable. The company does not warrant its accuracy, completeness and correctness. Use of data and information contained in this report is at your own risk. This document is not, and should not be construed as, an offer to sell or solicitation to buy any commodities. This document may not be reproduced, distributed or published, in whole or in part, by any recipient hereof for any purpose without prior permission from the Company. IASL and its affiliates and/or their officers, directors and employees may have positions in any commodities mentioned in this document (or in any related investment) and may from time to time add to or dispose of any such commodities (or investment). Please see the detailed disclaimer at http://www.agriwatch.com/Disclaimer.asp© 2021 Indian Agribusiness Systems Pvt Ltd.