Today's Update

Today, Guar seed prices remained sideways at Rs. 4,935/qtl. In other cash market, Guar seed traded with steady to weak sentiments amid higher acreage. In Rajasthan, arrivals recorded at 420 qtl vs 700 qtl previous day. In Haryana, arrivals recorded at 850 Qtl Vs 800 qtl previous day. Jodhpur Guar seed delivery prices are expected to trade range bound with weak bias at Rs. 4800-5100/Qtl in near term amid higher acreage and above average rainfall in western Rajasthan.

As on 05th Aug'2022, as per data released by Baker Hughes, the number of oilrigs in USA decreased by 7 to 598 as compared to previous week at 605.

Weather and sowing Updates

As of 08th Aug'22, According to the Department of Agriculture, Rajasthan, Guar sowing is up by 73% at 29.71 Lakh hectare as compared to 17.13 Lakh hectare previous year same period. This season sowing area is high due to early rains and better returns.

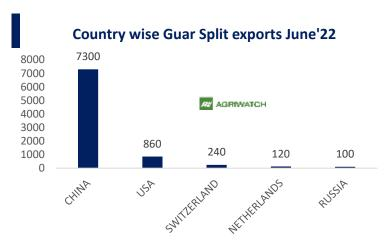
In western Rajasthan, from 1st
June to 08th Aug'2022
Cumulative rainfall is at 72%.
Higher acreage amid good rainfall kept Guar seed and gum prices under pressure.
The prices have corrected by more than 20% since April due to forecast of normal rains and improved area under Guar seed.

Western Rajasthan Districts	Cumulative Rainfall Departure (%) 1st June to 08th Aug'22 In Western Rajasthan Districts		
Ganganagar	173%		
Bikaner	132%		
Jaisalmer	108%		
Churu	93%		
Jodhpur	85%		
Hanumangarh	73%		
Nagaur	73%		
Barmer AW AGRIWATCH	15%		
Jalor	15%		
Pali	8%		
West Rajasthan	72%		
Rajasthan	40%		

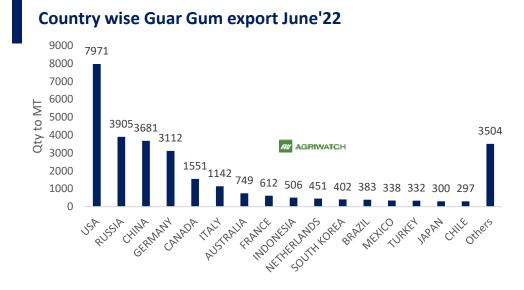


Guar Split Exports

India's Guar split exports increased in the month of June'2022 by 61% to 8,620 MT as compared to 5,347 MT previous month. However, the Guar split shipments down by 4.39% in June'22 compared to the same period last year. Out of the total exports, around 7,300 MT (84.69%) bought by China, US 860 MT (9.98%).



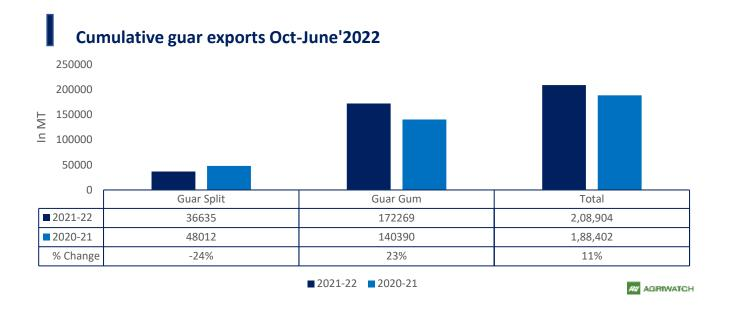
Guar Gum Exports: India's Guar gum exports increased in the month of June'2022 by 5.36% to 29,236 MT compared to 27,748 MT durin g previous month. However, the gum shipments were up by 56.28% in June'2022 compared to the same period last year. Out of the total exported quantity, around 7971 MT (27.27%) bought by US, Russia bought 3,905 MT (13.36%),



China 3,681 MT (12.59%), Germany 3,112 MT (10.64%). Export demand was driven by bullish crude oil prices. We expect Guar export in July'22 at 25,000-28,000 tonnes.

Total Cumulative Guar exports Oct-June'22 recorded up by 11% to 2.08 Lakh tonnes as compared to 1.88 Lakh tonnes previous year same period amid bullish crude oil prices and increase in oil rig count.





NCDEX-FUTU	NCDEX-FUTURES MARKET – Guar Seed								
Contract	% chg	Open	High	Low	Close	Volume	Change	OI	Change
Aug-22	-	-	-	-	-	-	-	-	-
Sept-22	-	-	-	-	-	-	-	-	-

NCDEX-FUT	NCDEX-FUTURES MARKET- Guar Gum								
Contract	% chg	Open	High	Low	Close	Volume	Change	OI	Change
Aug-22	-	-	-	-	-	-	-	-	-
Sept-22	-	-	-	-	-	-	-	-	-



Guar seed Stock Position:							
Stocks	Demat	In-Process	Total				
	08-Aug-22	08-Aug-22	08-Aug-22				
Bikaner	22416	0	22416				
Deesa	10	0	10				
Sri Ganganagar	1064	0	1064				
Jodhpur	387	0	387				
Nokha	0	0	0				

Guar Gum Stock Position:							
Stocks	Demat	In-Process	Total				
ototio	08-Aug-22	08-Aug-22	08-Aug-22				
Deesa	20	0	20				
Bikaner	4549	0	4549				
Jodhpur	11012	0	11012				
Nokha	1718	0	1718				
Sri Ganganagar	145	0	145				

	Churi and Korma Prices:			
Commodity	Centre	Rs./75 kg.		
Churi	Jodhpur	2100		
Korma	Jodhpur	3188		



Guar seed EDD:								
	10-Aug-22	10-Sept-22	10-Oct-22	10-Nov-22	10-Dec-22			
Bikaner	865	2045	1827	6460	3562			
Deesa	0	-	-	-	10			
Sri Ganganagar	41	20	110	320	266			
Jodhpur	-	-	60	298	30			
Nokha	-	-	-	-	-			

Guar Gum EDD:								
	10-Aug-22	10-Sept-22	10-Oct-22	10-Nov-22	10-Dec-22			
Deesa	20	-	-	-	-			
Bikaner	-	289	1055	656	708			
Jodhpur	640	746	2910	2781	471			
Nokha	40	154	400	270	195			
Sri Ganganagar	-	-	-	10	-			



Commodity			Prices (Prices (Rs/Qtl)		
Guar Seed	District	Centre	9-Aug-22	8-Aug-22	Change	
		Jodhpur (Loose)	4700	4700	Unch	
	Jodhpur	Jodhpur(Delivery)	4935	4935	Unch	
		Sri-Ganganagar(Loose)	4500	4400	100	
		Sri-Ganganagar (Delivery)	4650	4550	100	
	Sri-Ganganagar	Rawla (Loose)	NA	NA	-	
		Gharsana (Loose)	NA	4368	-	
		Raisinghnagar (Loose)	NA	4400	-	
		Bikaner (Loose)	4600	4550	50	
		Bikaner (Delivery)	4830	4778	53	
		Nokha(Loose)	4550	4550	Unch	
Rajasthan	Bikaner	Nokha (Delivery)	4778	4778	Unch	
		Khajuwala (Loose)	4600	4600	Unch	
		Khajuwala (Delivery)	4830	4830	Unch	
		Lunkaransar (Loose)	4550	4650	-100	
		Hanumangarh (Loose)	4450	4450	Unch	
	l	Hanumangarh (Delivery)	4673	4673	Unch	
	Hanumangarh	Nohar (Loose)	NA	NA	-	
		Pilibanga (Loose)	NA	NA	-	
	Nagaur	Nagaur (Loose)	NA	4600	-	
	Churu	Churu (Delivery)	4900	4900	Unch	
	Alwar	Alwar (Loose)	4450	4450	Unch	
	Hisan	Adampur (Loose)	4600	4720	-120	
	Hisar	Adampur (Delivery)	4830	4956	-126	
	Dhiwani	Bhiwani (Delivery)	NA	NA	-	
	Bhiwani	Siwani (Loose)	4810	4870	-60	
Haryana		Sirsa (Loose)	NA	4498	-	
	Sirco	Dhabwali (Loose)	NA	4400	-	
	Sirsa	Dhabwali (Delivery)	NA	4620	-	
		Ellanabad (Loose)	NA	4368	-	
	Fatehabad	Fatehabad (Loose)	NA	NA	-	
	Banaskantha	Deesa (Loose)	NA	NA		
Cuioret	Patan	Patan (Loose)	NA	NA	-	
Gujarat	Rajkot	Rajkot (Loose)	4730	4770	-40	
	Jamnagar	Dhrol (Loose)	4600	NA	-	
Madhya Pradesh	Gwalior	Dabra (Loose)	NA	NA	-	



Guar Gum					
Rajasthan	Jodhpur	Jodhpur	8850	8850	Unch
	Alwar	Alwar	8900	8900	Unch
	Hanumangarh	Nohar	NA	NA	-
	Bhiwani	Bhiwani	NA	NA	-
		Sirsa	NA	8800	-
Haryana	Sirsa	Dhabwali	NA	-	-
		Ellanabad	NA	-	-
	Fatehabad	Fatehabad	NA	NA	-

Guar Seed Arriva Commodity			Arrivals (Quintals)	
Guar Seed	District	Centre	9-Aug-22	8-Aug-22	Change
	Jodhpur	Jodhpur	NA	NA	-
		Sri-Ganganagar	100	50	50
		Rawla	NA	NA	-
	Sri-Ganganagar	Gharsana	NA	50	-
		Raisinghnagar	NA	8	-
		Bikaner	100	200	-100
		Nokha	30	50	-20
Rajasthan	Bikaner	Khajuwala	40	50	-10
		Lunkaransar	100	300	-200
		Hanumangarh	50	50	Unch
	Hanumangarh	Nohar	NA	NA	-
		Pilibanga	NA	NA	-
	Nagaur	Nagaur	NA	17	-
	Churu	Churu	NA	NA	-
	Alwar	Alwar	NA	NA	-
	Hisar	Adampur	450	500	-50
	Bhiwani	Bhiwani	NA	NA	-
	Bniwani	Siwani	400	300	100
Haryana		Sirsa	NA	167	-
	Sirsa	Dhabwali	NA	2	-
		Ellanabad	NA	50	-
	Fatehabad	Fatehabad	NA	NA	-
	Banaskantha	Deesa	NA	NA	-
Cuianat	Patan	Patan	NA	NA	-
Gujarat	Rajkot	Rajkot	75	200	-125
	Jamnagar	Dhrol	13	NA	-



Madhya Pradesh	Gwalior	Dabra	NA	NA	-
Total Arrivals/Above	Total Arrivals/Above Markets		1358	1994	-636

Disclaimer

The information and opinions contained in the document have been compiled from sources believed to be reliable. The company does not warrant its accuracy, completeness and correctness. Use of data and information contained in this report is at your own risk. This document is not, and should not be construed as, an offer to sell or solicitation to buy any commodities. This document may not be reproduced, distributed or published, in whole or in part, by any recipient hereof for any purpose without prior permission from the Company. IASL and its affiliates and/or their officers, directors and employees may have positions in any commodities mentioned in this document (or in any related investment) and may from time to time add to or dispose of any such commodities (or investment). Please see the detailed disclaimer at http://www.agriwatch.com/Disclaimer.asp© 2022 Indian Agribusiness Systems Limited