Today's Update

Today, Guar seed prices remained sideways at Rs. 4,830/qtl. In other cash market, Guar seed traded with steady sentiments amid higher acreage. In Rajasthan, arrivals recorded at 750 qtl vs 1078 qtl previous day. In Haryana, arrivals recorded at 700 vs 800 qtl. previous day. Jodhpur Guar seed delivery prices are expected to trade range bound with weak bias at Rs. 4800-5000/Qtl in near term amid higher acreage and above average rainfall in western Rajasthan.

As on 12th Aug'2022, as per data released by Baker Hughes, the number of oilrigs in USA increased by 3 to 601 as compared to previous week at 598.

Weather and sowing Updates

As of 08th Aug'22, According to the Department of Agriculture, Rajasthan, Guar sowing is up by 73% at 29.71 Lakh hectare as compared to 17.13 Lakh hectare previous year same period. This season sowing area is high due to early rains and better returns.

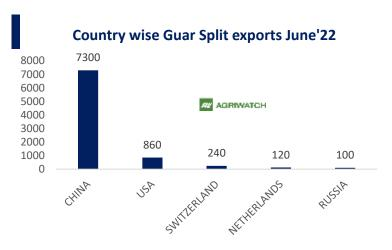
In western Rajasthan, from 1st
June to 08th Aug'2022
Cumulative rainfall is at 72%.
Higher acreage amid good rainfall kept Guar seed and gum prices under pressure.
The prices have corrected by more than 20% since April due to forecast of normal rains and improved area under Guar seed.

Western Rajasthan Districts	Cumulative Rainfall Departure (%) 1st June to 08th Aug'22 In Western Rajasthan Districts		
Ganganagar	173%		
Bikaner	132%		
Jaisalmer	108%		
Churu	93%		
Jodhpur	85%		
Hanumangarh	73%		
Nagaur	73%		
Barmer AW AGRIWATCH	15%		
Jalor	15%		
Pali	8%		
West Rajasthan	72%		
Rajasthan	40%		

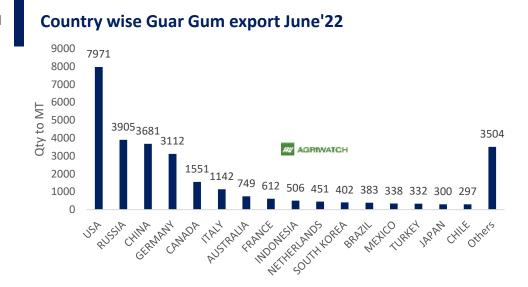


Guar Split Exports

India's Guar split exports increased in the month of June'2022 by 61% to 8,620 MT as compared to 5,347 MT previous month. However, the Guar split shipments down by 4.39% in June'22 compared to the same period last year. Out of the total exports, around 7,300 MT (84.69%) bought by China, US 860 MT (9.98%).

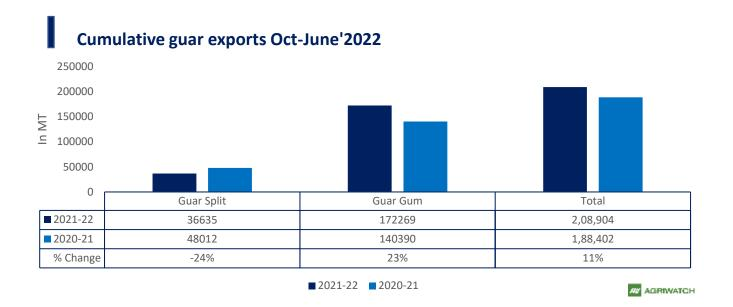


Guar Gum Exports: India's Guar gum exports increased in the month of June'2022 by 5.36% to 29,236 MT compared to 27,748 MT durin g previous month. However, the gum shipments were up by 56.28% in June'2022 compared to the same period last year. Out of the total exported quantity, around 7971 MT (27.27%) bought by US, Russia bought 3,905 MT (13.36%),



China 3,681 MT (12.59%), Germany 3,112 MT (10.64%). Export demand was driven by bullish crude oil prices. We expect Guar export in July'22 at 25,000-28,000 tonnes.

Total Cumulative Guar exports Oct-June'22 recorded up by 11% to 2.08 Lakh tonnes as compared to 1.88 Lakh tonnes previous year same period amid bullish crude oil prices and increase in oil rig count.



NCDEX-FUTURES MARKET – Guar Seed									
Contract	% chg	Open	High	Low	Close	Volume	Change	OI	Change
Aug-22	-	-	-	-	-	-	-	-	-
Sept-22	-	-	-	-	-	-	-	-	-

NCDEX-FUTURES MARKET- Guar Gum									
Contract	% chg	Open	High	Low	Close	Volume	Change	OI	Change
Aug-22	-	-	-	-	-	-	-	-	-
Sept-22	-	-	-	-	-	-	-	-	-



Guar seed Stock Position:							
Stocks	Demat	In-Process	Total				
	12-Aug-22	12-Aug-22	12-Aug-22				
Bikaner	21857	0	21857				
Deesa	10	0	10				
Sri Ganganagar	1024	0	1024				
Jodhpur	387	0	387				
Nokha	0	0	0				

Guar Gum Stock Position:							
Stocks	Demat	In-Process	Total				
	12-Aug-22	12-Aug-22	12-Aug-22				
Deesa	20	0	20				
Bikaner	4550	0	4550				
Jodhpur	10913	0	10913				
Nokha	1643	0	1643				
Sri Ganganagar	145	0	145				

	13-Aug-22	
Commodity	Centre	Rs./75 kg.
Churi	Jodhpur	2100
Korma	Jodhpur	3188



Guar seed EDD:					
	10-Aug-22	10-Sept-22	10-Oct-22	10-Nov-22	10-Dec-22
Bikaner	865	2045	1827	6460	3562
Deesa	0	-	-	-	10
Sri Ganganagar	41	20	110	320	266
Jodhpur	-	-	60	298	30
Nokha	-	-	-	-	-

Guar Gum EDD:								
	10-Aug-22	10-Sept-22	10-Oct-22	10-Nov-22	10-Dec-22			
Deesa	20	-	-	-	-			
Bikaner	-	289	1055	656	708			
Jodhpur	640	746	2910	2781	471			
Nokha	40	154	400	270	195			
Sri Ganganagar	-	-	-	10	-			



Commodity			Prices (Prices (Rs/Qtl)		
Guar Seed	District	Centre	13-Aug- 22	12-Aug- 22	Change	
	lodhaur	Jodhpur (Loose)	4600	4600	Unch	
	Jodhpur	Jodhpur(Delivery)	4830	4830	Unch	
		Sri-Ganganagar(Loose)	4500	4450	50	
		Sri-Ganganagar (Delivery)	4650	4600	50	
	Sri-Ganganagar	Rawla (Loose)	NA	-	-	
		Gharsana (Loose)	NA	-	-	
		Raisinghnagar (Loose)	NA	4410	-	
		Bikaner (Loose)	4500	4500	Unch	
		Bikaner (Delivery)	4725	4725	Unch	
		Nokha(Loose)	4550	4550	Unch	
Rajasthan	Bikaner	Nokha (Delivery)	4778	4778	Unch	
•		Khajuwala (Loose)	4500	4500	Unch	
		Khajuwala (Delivery)	4725	4725	Unch	
		Lunkaransar (Loose)	4600	4600	Unch	
		Hanumangarh (Loose)	4550	4540	10	
		Hanumangarh (Delivery)	4778	4767	11	
	Hanumangarh	Nohar (Loose)	NA	-	-	
		Pilibanga (Loose)	NA	-	-	
	Nagaur	Nagaur (Loose)	NA	4550	-	
	Churu	Churu (Delivery)	NA	-	-	
	Alwar	Alwar (Loose)	NA	-	-	
		Adampur (Loose)	4500	4500	Unch	
	Hisar	Adampur (Delivery)	4725	4725	Unch	
		Bhiwani (Delivery)	NA	-	-	
	Bhiwani	Siwani (Loose)	4720	4730	-10	
Haryana		Sirsa (Loose)	NA	4500	-	
•		Dhabwali (Loose)	NA	4365	-	
	Sirsa	Dhabwali (Delivery)	NA	4583	-	
		Ellanabad (Loose)	NA	4350	-	
	Fatehabad	Fatehabad (Loose)	NA	-	-	
	Banaskantha	Deesa (Loose)	NA	-	-	
	Patan	Patan (Loose)	NA	-	-	
Gujarat	Rajkot	Rajkot (Loose)	NA	-	-	
	Jamnagar	Dhrol (Loose)	NA	_	-	



Madhya Pradesh	Gwalior	Dabra (Loose)	NA	-	-				
Guar Gum									
	Jodhpur	Jodhpur	8600	8600	Unch				
Rajasthan	Alwar	Alwar	NA	-	-				
	Hanumangarh	Nohar	NA	-	-				
	Bhiwani	Bhiwani	NA	-	-				
		Sirsa	NA	8800	-				
Haryana	Sirsa	Dhabwali	NA	-	-				
		Ellanabad	NA	-	-				
	Fatehabad	Fatehabad	NA	-	-				

Guar Seed Arriva	als in Key Centers				
Commodity			Arrivals (Quintals)	
Guar Seed	District	Centre	13-Aug- 22	12-Aug- 22	Change
	Jodhpur	Jodhpur	NA	0	-
		Sri-Ganganagar	100	100	Unch
	Cui Conconocou	Rawla	NA	0	-
	Sri-Ganganagar	Gharsana	NA	0	-
		Raisinghnagar	NA	24	-
		Bikaner	50	300	-250
	Dilaman	Nokha	40	30	10
Rajasthan	Bikaner	Khajuwala	50	30	20
		Lunkaransar	500	600	-100
		Hanumangarh	10	18	-8
	Hanumangarh	Nohar	NA	0	-
		Pilibanga	NA	0	-
	Nagaur	Nagaur	NA	89	-
	Churu	Churu	NA	0	-
	Alwar	Alwar	NA	0	-
	Hisar	Adampur	400	500	-100
	Dhimani	Bhiwani	NA	0	-
	Bhiwani	Siwani	300	300	Unch
Haryana		Sirsa	NA	155	-
	Sirsa	Dhabwali	NA	18	-
		Ellanabad	NA	257	-
	Fatehabad	Fatehabad	NA	0	-
Codemat	Banaskantha	Deesa	NA	0	-
Gujarat	Patan	Patan	NA	0	-



	Rajkot	Rajkot	NA	0	-
	Jamnagar	Dhrol	NA	0	-
Madhya Pradesh	Gwalior	Dabra	NA	0	-
Total Arrivals/Above	Total Arrivals/Above Markets			2421	-971

Disclaimer

The information and opinions contained in the document have been compiled from sources believed to be reliable. The company does not warrant its accuracy, completeness and correctness. Use of data and information contained in this report is at your own risk. This document is not, and should not be construed as, an offer to sell or solicitation to buy any commodities. This document may not be reproduced, distributed or published, in whole or in part, by any recipient hereof for any purpose without prior permission from the Company. IASL and its affiliates and/or their officers, directors and employees may have positions in any commodities mentioned in this document (or in any related investment) and may from time to time add to or dispose of any such commodities (or investment). Please see the detailed disclaimer at http://www.agriwatch.com/Disclaimer.asp© 2022 Indian Agribusiness Systems Limited