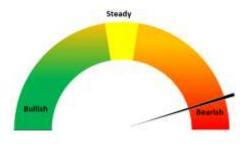
Today's Update

Today, Guar seed Jodhpur delivery prices went up by 1.1% at Rs. 4953/Qtl. However, in other cash markets, Guar seed traded with mixed bias. In Rajasthan, arrivals recorded at 1570 qtl. Vs 1300 qtl. previous day. In Haryana, arrivals recorded at 900 qtl Vs 1100 qtl. previous day. Jodhpur Guar seed delivery prices are expected to trade range bound with weak bias in the range of Rs. 4700-4900/Qtl in near term amid higher production expectation.



As per the sources, there has been significant yield loss in Guar crop in the key districts of Haryana. The major factor behind yield loss is said to be anomalies in the temperature and sudden heat ahead of harvesting period.

Weather and sowing Updates

As of 24th Aug '22, According to the Department of Agriculture, Rajasthan, Guar sowing is up by 50% at 30.79 Lakh hectare as compared to 20.48 Lakh hectare previous year same period. This season sowing area is high due to early rains and better returns.

	Guar seed sowing progres	s 2022-23		
State	Area of Kharif-2021 During Corrosponding Period	Progressive Area of Kharif 2022	% change over previous year	
Rajasthan (As on 24 Aug'22)	20.48	30.79		50%
Gujarat (As on 22 Aug'22)	1.09	1.03		-6%
Source: State government		Area in	Lakh Ha	

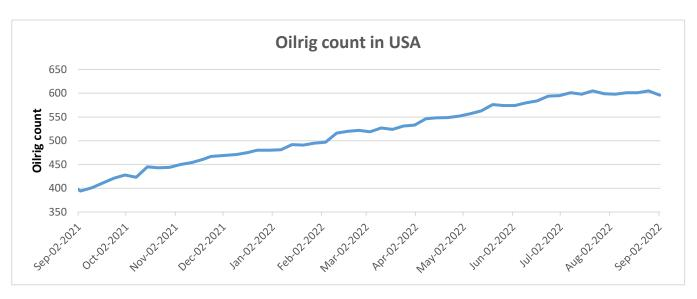
In western Rajasthan, from 1st June to 5th Aug'2022 Cumulative rainfall recorded up by 67%. Higher acreage amid good rainfall kept Guar seed and gum prices under pressure. The prices have corrected by more than 30% since April due to forecast of normal rains and improved area under Guar seed.

Western Rajasthan Districts	Cumulative Rainfall Departure (%) 1st June to 5th Sep'22 In Western Rajasthan Districts				
Ganganagar	107%				
Bikaner	91%				
Jaisalmer	114%				
Barmer AW AGRIWATCH	80%				
Jodhpur	70%				
Churu	51%				
Nagaur	46%				
Jalor	59%				
Hanumangarh	32%				
Pali	12%				
West Rajasthan	67%				
Rajasthan	39%				



Oil Rig count

As on 2nd Sep'2022, as per data released by Baker Hughes, the number of oilrigs in USA decreased by 4 from 605 in the previous week to 596 this week.



WTI Crude Oil

WTI Crude oil 2nd Sep'22	% Change
2nd Sep'22	0.30%
1 Week	-6.65%
Month till date	-3.69%

Guar Split Exports

India's Guar split exports decreased in the month of July'2022 by 32% to 5,882 MT as compared to 8,620 MT previous month. However, the Guar split shipments up by 3.92% in July'22 compared to the same period last year. Out of the total exports, around 4,220 MT (71.74%) bought by China, 302 MT (9.98%) bought by USA.

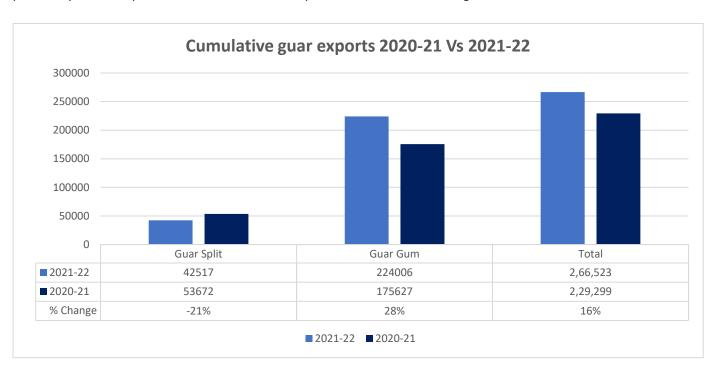
Country	Qty in MT	% Share
CHINA	4220	71.74%
USA	960	16.32%
MEXICO	302.4	5.14%
RUSSIA	200	3.40%
SWITZERLAND	120	2.04%
NETHERLANDS	80	1.36%
Grand Total	5882.4	100.00%



Guar Gum Exports: India's Guar gum exports decreased in the month of July 2022 by 23% to 22,501 MT compared to 29,236 MT during previous month. However, the gum shipments were up by 36.12% in July 2022 compared to the same period last year. Out of the total exported quantity, around 5737 MT (25.50%) was bought by the US, Russia bought 4077 MT (18.12%), China 1,884 MT (8.37%), and Germany 2,270 MT (10.09%). Export demand declined amid correction in crude oil prices. We expect Guar gum export in Aug'22 around 22,000-25,000 tonnes, as WTI crude oil corrected by 9.72% in Aug'22.

Country	Quantity in (MT)	% Share
USA	5737	25.50%
RUSSIA	4077	18.12%
GERMANY	2270	10.09%
CHINA	1884	8.37%
BRAZIL	1055	4.69%
CANADA	906	4.03%
NETHERLANDS	746	3.32%
AUSTRALIA	618	2.74%
UAE	475	2.11%
ITALY	387	1.72%
Others	4347	19%
Total	22501	100%

Total Cumulative Guar exports Oct-July'22 recorded up by 16% to 2.66 Lakh tonnes as compared to 2.29 Lakh tonnes previous year same period amid bullish crude oil prices and increase in oil rig count.



NCDEX-FUTU	RES MARI	KET – Guai	Seed						
Contract	% chg	Open	High	Low	Close	Volume	Change	OI	Change
Sept-22	-1.22	4858	4886	4753	4792	10110	▲ 230	19115	▼-3165
Oct-22	-1.18	4908	4937	4805	4846	20495	▲1280	30735	▲ 2945

NCDEX-FUT	URES MA	RKET- Gua	r Gum						
Contract	% chg	Open	High	Low	Close	Volume	Change	OI	Change
Sept-22	-2.27	9506	9570	9245	9284	4265	▼-1580	10770	▼-910
Oct-22	-2.00	9633	9689	9355	9415	11980	▼-1105	30585	▲ 1880

Guar seed Stock Position:					
Stocks	Demat	In-Process	Total		
Stocks	5-Sept-22	5-Sept-22	5-Sept-22		
Bikaner	19349	0	19349		
Deesa	10	0	10		
Sri Ganganagar	1024	0	1024		
Jodhpur	387	0	387		
Nokha	0	0	0		

Guar Gum Stock Position:					
Stocks	Demat	In-Process	Total		
	5-Sept-22	5-Sept-22	5-Sept-22		
Deesa	0	0	0		
Bikaner	3601	0	3601		
Jodhpur	9154	15	9169		
Nokha	1573	70	1643		
Sri Ganganagar	145	0	145		



	Churi and Korma Prices:	6-Sept-22
Commodity	Centre	Rs. /75 kg.
Churi	Jodhpur	1900
Korma	Jodhpur	3188

Guar seed EDD:	Guar seed EDD:							
	10-Sept-22	10-Oct-22	10-Nov-22	10-Dec-22	10-Jan-22			
Bikaner	110	1062	5426	3522	6853			
Deesa	-	-	-	10	-			
Sri Ganganagar	20	110	320	266	90			
Jodhpur	-	60	298	30	-			
Nokha	-	-	-	-	-			

Guar Gum EDD:								
	10-Sept-22	10-Oct-22	10-Nov-22	10-Dec-22	10-Jan-22			
Deesa	-	-	-	-	-			
Bikaner	550	399	656	578	668			
Jodhpur	154	2275	2741	471	2355			
Nokha	-	270	270	195	430			
Sri Ganganagar	-	-	10	-	20			



Commodity			Prices (Rs/Qtl)	Change
Guar Seed	District	Centre	6-Sep-22	5-Sep-22	
		Jodhpur (Loose)	4700	4650	50
	Jodhpur	Jodhpur (Delivery)	4935	4883	52
		Sri-Ganganagar (Loose)	4400	4400	Unch
		Sri-Ganganagar (Delivery)	4550	4550	Unch
	Sri-Ganganagar	Rawla (Loose)	NA	NA	-
		Gharsana (Loose)	NA	4525	-
		Raisinghnagar (Loose)	NA	NA	-
		Bikaner (Loose)	4600	4600	Unch
		Bikaner (Delivery)	4830	4830	Unch
		Nokha(Loose)	4650	4600	50
Rajasthan	Bikaner	Nokha (Delivery)	4883	4830	53
		Khajuwala (Loose)	4600	4600	Unch
		Khajuwala (Delivery)	4830	4830	Unch
		Lunkaransar (Loose)	4650	4600	50
		Hanumangarh (Loose)	4420	4400	20
		Hanumangarh (Delivery)	4641	4620	21
	Hanumangarh	Nohar (Loose)	NA	NA	-
		Pilibanga (Loose)	NA	NA	-
	Nagaur	Nagaur (Loose)	NA	NA	-
	Churu	Churu (Delivery)	5000	4800	200
	Alwar	Alwar (Loose)	4700	4600	100
	Hisar	Adampur (Loose)	4600	4640	-40
		Adampur (Delivery)	4830	4872	-42
	Dhimari	Bhiwani (Delivery)	4800	4800	Unch
	Bhiwani	Siwani (Loose)	4850	4850	Unch
Haryana		Sirsa (Loose)	4450	4525	-75
	Sirsa	Dhabwali (Loose)	NA	4420	-
	Sirsa	Dhabwali (Delivery)	NA	4420	-
		Ellanabad (Loose)	NA	NA	-
	Fatehabad	Fatehabad (Loose)	NA	NA	-
Gujarat	Banaskantha	Deesa (Loose)	NA	NA	-
	Patan	Patan (Loose)	NA	NA	-
	Rajkot	Rajkot (Loose)	4675	4675	Unch
	Jamnagar	Dhrol (Loose)	NA	NA	-
Madhya Pradesh	Gwalior	Dabra (Loose)	NA	NA	-



Guar Gum						
Rajasthan	Jodhpur	Jodhpur	9400	9400	Unch	
	Alwar	Alwar	9500	9500	Unch	
	Hanumangarh	Nohar	NA	NA	-	
Haryana	Bhiwani	Bhiwani	9400	9400	Unch	
	Sirsa	Sirsa	9400	9400	Unch	
		Dhabwali	NA	NA	-	
		Ellanabad	NA	NA	-	
	Fatehabad	Fatehabad	NA	NA	-	

Guar Seed Arrivals in Key Centers						
Commodity	District	Centre	Arrivals (Quintals)		Change	
Guar Seed	District		6-Sep-22	5-Sep-22	Change	
	Jodhpur	Jodhpur	NA	NA	-	
		Sri-Ganganagar	100	200	-100	
	Sri Canganagar	Rawla	NA	NA	-	
	Sri-Ganganagar	Gharsana	NA	45	-	
		Raisinghnagar	NA	NA	-	
		Bikaner	150	250	-100	
	Bikaner	Nokha	100	150	-50	
Rajasthan	ыкапег	Khajuwala	200	150	50	
		Lunkaransar	500	200	300	
		Hanumangarh	20	50	-30	
	Hanumangarh	Nohar	NA	NA	-	
		Pilibanga	NA	NA	-	
	Nagaur	Nagaur	NA	NA	-	
	Churu	Churu	500	300	200	
	Alwar	Alwar	NA	NA	-	
Haryana	Hisar	Adampur	300	400	-100	
	Bhiwani	Bhiwani	NA	NA	-	
		Siwani	500	400	100	
		Sirsa	100	300	-200	
	Sirsa	Dhabwali	NA	70	-	
		Ellanabad	NA	NA	-	
	Fatehabad	Fatehabad	NA	NA	-	
Gujarat	Banaskantha	Deesa	NA	NA	-	
	Patan	Patan	NA	NA	-	
	Rajkot	Rajkot	50	50	Unch	
	Jamnagar	Dhrol	NA	NA	-	



Madhya Pradesh	Gwalior	Dabra	NA	NA	-
Total Arrivals/Above Markets		2520	2565	-45	

Disclaimer

The information and opinions contained in the document have been compiled from sources believed to be reliable. The company does not warrant its accuracy, completeness and correctness. Use of data and information contained in this report is at your own risk. This document is not, and should not be construed as, an offer to sell or solicitation to buy any commodities. This document may not be reproduced, distributed or published, in whole or in part, by any recipient hereof for any purpose without prior permission from the Company. IASL and its affiliates and/or their officers, directors and employees may have positions in any commodities mentioned in this document (or in any related investment) and may from time to time add to or dispose of any such commodities (or investment). Please see the detailed disclaimer at http://www.agriwatch.com/Disclaimer.asp© 2022 Indian Agribusiness Systems Limited