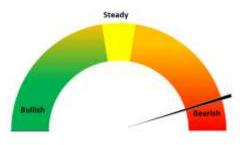
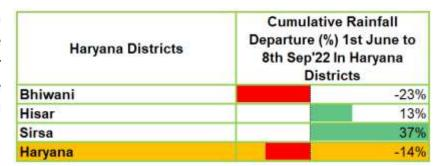
#### **Today's Update**

Today, Guar seed Jodhpur delivery prices went up by 3.2% at Rs. 5093/Qtl. amid weather concern in key growing districts. However, in other cash markets, Guar seed traded with mixed bias. In Rajasthan, arrivals recorded at 1870 qtl. Vs 1530 qtl. previous day. In Haryana, arrivals recorded at 650 qtl Vs 1310 qtl. previous day. Jodhpur Guar seed delivery prices are expected to trade range bound with weak bias



in the range of Rs. 4700-5000/Qtl in near term amid higher production expectation.

As per the sources, there has been significant yield loss in Guar crop in the key districts of Haryana. The major factor behind yield loss is said to be anomalies in the temperature and sudden heat ahead of harvesting period.



### Weather and sowing Updates

As of 24th Aug '22, According to the Department of Agriculture, Rajasthan, Guar sowing is up by 50% at 30.79 Lakh hectare as compared to 20.48 Lakh hectare previous year same period. This season sowing area is high due to early rains and better returns.

In western Rajasthan, from 1<sup>st</sup> June to 8<sup>th</sup> Sep'2022 Cumulative rainfall recorded up by 63%. Higher acreage amid good rainfall kept Guar seed and gum prices under pressure. The prices have corrected by more than 30% since April due to forecast of normal rains and improved area under Guar seed.

Western Rajasthan Districts	Cumulative Rainfall Departure (%) 1st June to 8th Sep'22 In Western Rajasthan Districts
Ganganagar	105%
Bikaner	86%
Jaisalmer	108%
Barmer AGRIWATCH	75%
Jodhpur	65%
Churu	47%
Nagaur	43%
Jalor	55%
Hanumangarh	29%
Pali	9%
West Rajasthan	63%
Rajasthan	36%

	Guar seed sowing progres	s 2022-23		
State	Area of Kharif-2021 During Corrosponding Period	Progressive Area of Kharif 2022	% change over previous year	
Rajasthan (As on 24 Aug'22)	20.48	30.79		50%
Gujarat (As on 22 Aug'22)	1.09	1.03		-6%
Source: State government		Area in	Lakh Ha	



#### Oil Rig count

As on 2<sup>nd</sup> Sep'2022, as per data released by Baker Hughes, the number of oilrigs in USA decreased by 4 from 605 in the previous week to 596 this week.



#### **Guar Split Exports**

India's Guar split exports decreased in the month of July'2022 by 32% to 5,882 MT as compared to 8,620 MT previous month. However, the Guar split shipments up by 3.92% in July'22 compared to the same period last year. Out of the total exports, around 4,220 MT (71.74%) bought by China, 302 MT (9.98%) bought by USA.

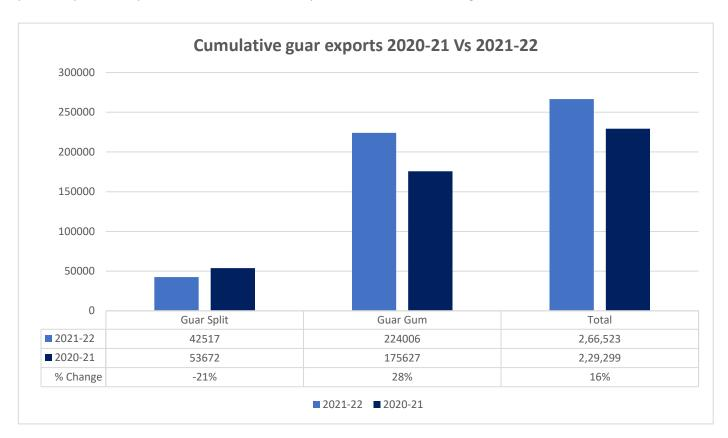
Guar Gum Exports: India's Guar gum exports decreased in the month of July 2022 by 23% to 22,501 MT compared to 29,236 MT during previous month. However, the gum shipments were up by 36.12% in July 2022 compared to the same period last year. Out of the total exported quantity, around 5737 MT (25.50%) was bought by the US, Russia bought 4077 MT (18.12%), China 1,884 MT (8.37%), and Germany 2,270 MT (10.09%). Export demand declined amid correction in crude oil prices. We expect Guar gum export in Aug'22 around 22,000-25,000 tonnes, as WTI crude oil corrected by 9.72% in Aug'22.

Country	Qty in MT	% Share
CHINA	4220	71.74%
USA	960	16.32%
MEXICO	302.4	5.14%
RUSSIA	200	3.40%
SWITZERLAND	120	2.04%
NETHERLANDS	80	1.36%
Grand Total	5882.4	100.00%

Country	Quantity in (MT)	% Share
USA	5737	25.50%
RUSSIA	4077	18.12%
GERMANY	2270	10.09%
CHINA	1884	8.37%
BRAZIL	1055	4.69%
CANADA	906	4.03%
NETHERLANDS	746	3.32%
AUSTRALIA	618	2.74%
UAE	475	2.11%
ITALY	387	1.72%
Others	4347	19%
Total	22501	100%



**Total Cumulative Guar exports** Oct-July'22 recorded up by 16% to 2.66 Lakh tonnes as compared to 2.29 Lakh tonnes previous year same period amid bullish crude oil prices and increase in oil rig count.



NCDEX-FUTU	RES MARI	KET – Guai	Seed						
Contract	% chg	Open	High	Low	Close	Volume	Change	OI	Change
Sept-22	+3.52	4863	5084	4863	5024	14395	<b>▲</b> 7005	12460	▼-4115
Oct-22	+3.57	4921	5140	4920	5082	44465	▲24710	35690	▲4275

NCDEX-FUT	NCDEX-FUTURES MARKET- Guar Gum								
Contract	% chg	Open	High	Low	Close	Volume	Change	OI	Change
Sept-22	+4.17	9489	9875	9450	9783	7435	▲ 2455	6495	▼-2640
Oct-22	+3.91	9565	9999	9565	9890	21840	▲9770	35585	▲3365



Guar seed Stock Position:					
Stanka	Demat	In-Process	Total		
Stocks	7-Sept-22	7-Sept-22	7-Sept-22		
Bikaner	17695	0	17695		
Deesa	10	0	10		
Sri Ganganagar	1024	0	1024		
Jodhpur	387	0	387		
Nokha	0	0	0		

Guar Gum Stock Position:					
Stocks	Demat	In-Process	Total		
	7-Sept-22	7-Sept-22	7-Sept-22		
Deesa	0	0	0		
Bikaner	3631	0	3631		
Jodhpur	9060	20	9080		
Nokha	1543	40	1583		
Sri Ganganagar	145	0	145		

	8-Sept-22	
Commodity	Centre	Rs. /75 kg.
Churi	Jodhpur	1900
Korma	Jodhpur	3188



Guar seed EDD:							
	10-Sept-22	10-Oct-22	10-Nov-22	10-Dec-22	10-Jan-22		
Bikaner	60	1062	3282	3147	6853		
Deesa	-	-	-	10	-		
Sri Ganganagar	20	110	320	266	90		
Jodhpur	-	60	298	30	-		
Nokha	-	-	-	-	-		

	10-Sept-22	10-Oct-22	10-Nov-22	10-Dec-22	10-Jan-22
Deesa	-	-	-	-	-
Bikaner	55	399	656	578	668
Jodhpur	154	2056	2741	471	2355
Nokha	-	170	270	195	430
Sri Ganganagar	-	-	10	-	20



Commodity	District	Centre	Prices (	Prices (Rs/Qtl)		
Guar Seed	District	Centre	8-Sep-22	7-Sep-22	Change	
	Ladhara	Jodhpur (Loose)	4850	4700	150	
	Jodhpur	Jodhpur (Delivery)	5093	4935	158	
		Sri-Ganganagar (Loose)	4550	4400	150	
		Sri-Ganganagar (Delivery)	4700	4550	150	
	Sri-Ganganagar	Rawla (Loose)	NA	443	-	
		Gharsana (Loose)	NA	4565	-	
		Raisinghnagar (Loose)	NA	4536	-	
		Bikaner (Loose)	4850	4600	250	
		Bikaner (Delivery)	5093	4830	263	
		Nokha(Loose)	4850	4625	225	
Rajasthan	Bikaner	Nokha (Delivery)	5093	4856	236	
		Khajuwala (Loose)	4700	4600	100	
		Khajuwala (Delivery)	4935	4830	105	
		Lunkaransar (Loose)	4800	4650	150	
		Hanumangarh (Loose)	4500	4450	50	
	Hammananah	Hanumangarh (Delivery)	4725	4673	53	
	Hanumangarh	Nohar (Loose)	NA	NA	-	
		Pilibanga (Loose)	NA	NA	-	
	Nagaur	Nagaur (Loose)	NA	4650	-	
	Churu	Churu (Delivery)	5100	5000	100	
	Alwar	Alwar (Loose)	4700	4700	Unch	
	11.	Adampur (Loose)	4700	4620	80	
	Hisar	Adampur (Delivery)	4935	4851	84	
	plet set	Bhiwani (Delivery)	4900	4800	100	
	Bhiwani	Siwani (Loose)	5050	4825	225	
Haryana		Sirsa (Loose)	4800	4500	300	
	Since	Dhabwali (Loose)	NA	4550	-	
	Sirsa	Dhabwali (Delivery)	NA	4550	-	
		Ellanabad (Loose)	NA	4350	-	
	Fatehabad	Fatehabad (Loose)	NA	NA	-	
	Banaskantha	Deesa (Loose)	NA	NA	-	
?iowat	Patan	Patan (Loose)	4275	NA	-	
Gujarat	Rajkot	Rajkot (Loose)	4800	4720	80	
	Jamnagar	Dhrol (Loose)	4295	4420	-125	
Madhya Pradesh	Gwalior	Dabra (Loose)	NA	NA	-	



	Jodhpur	Jodhpur	9900	9400	500
Rajasthan	Alwar	Alwar	10000	9500	500
	Hanumangarh	Nohar	NA	NA	-
	Bhiwani	Bhiwani	9900	9400	500
	Sirsa	Sirsa	10000	9400	600
Haryana		Dhabwali	NA	-	-
		Ellanabad	NA	-	-
	Fatehabad	Fatehabad	NA	NA	-

Commodity Guar Seed			Arrivals (	Arrivals (Quintals)	
	District	Centre	8-Sep-22	7-Sep-22	Change
Rajasthan	Jodhpur	Jodhpur	NA	NA	-
	Sai Canganagas	Sri-Ganganagar	200	150	50
		Rawla	NA	3	-
	Sri-Ganganagar	Gharsana	NA	128	-
		Raisinghnagar	NA	164	-
		Bikaner	400	100	300
	Bikaner	Nokha	150	100	50
	вікапег	Khajuwala	100	150	-50
		Lunkaransar	600	100	500
		Hanumangarh	20	30	-10
	Hanumangarh	Nohar	NA	NA	-
		Pilibanga	NA	NA	-
	Nagaur	Nagaur	NA	205	-
	Churu	Churu	400	400	Unch
	Alwar	Alwar	NA	NA	-
Haryana	Hisar	Adampur	NA	300	-
	Bhiwani	Bhiwani	NA	NA	-
		Siwani	400	400	Unch
		Sirsa	250	250	Unch
	Sirsa	Dhabwali	NA	50	-
		Ellanabad	NA	310	-
	Fatehabad	Fatehabad	NA	NA	-
Gujarat	Banaskantha	Deesa	NA	NA	-
	Patan	Patan	3	NA	-
	Rajkot	Rajkot	45	125	-80
	Jamnagar	Dhrol	1	9	-8



Madhya Pradesh	Gwalior	Dabra	NA	NA	-
Total Arrivals/Above Markets		2569	2974	-405	

#### Disclaimer

The information and opinions contained in the document have been compiled from sources believed to be reliable. The company does not warrant its accuracy, completeness and correctness. Use of data and information contained in this report is at your own risk. This document is not, and should not be construed as, an offer to sell or solicitation to buy any commodities. This document may not be reproduced, distributed or published, in whole or in part, by any recipient hereof for any purpose without prior permission from the Company. IASL and its affiliates and/or their officers, directors and employees may have positions in any commodities mentioned in this document (or in any related investment) and may from time to time add to or dispose of any such commodities (or investment). Please see the detailed disclaimer at http://www.agriwatch.com/Disclaimer.asp© 2022 Indian Agribusiness Systems Limited