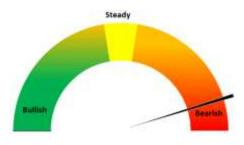
### **Today's Update**

Today, Guar seed Jodhpur delivery prices remained steady at Rs. 5093/Qtl. amid weather concern in key growing districts. However, in other cash markets, Guar seed traded with mixed bias. In Rajasthan, arrivals recorded at 1380 qtl. Vs 1720 qtl. previous day. In Haryana, arrivals recorded at 650 qtl Vs 1000 qtl. previous day. Jodhpur Guar seed delivery prices are expected to trade range bound with weak bias



in the range of Rs. 4800-5200/Qtl in near term amid higher production expectation.

As per the sources, there has been significant yield loss in Guar crop in the key districts of Haryana. The major factor behind yield loss is said to be anomalies in the temperature and sudden heat ahead of harvesting period.

Haryana Districts	Cumulative Rainfall Departure (%) 1st June to 8th Sep'22 In Haryana Districts		
Bhiwani	-23%		
Hisar	13%		
Sirsa	37%		
Haryana	-14%		

As per sources there is low rainfall condition in the western regions of Rajasthan, if this situation persists till first fortnight of September, then a damage of 15-20% in the crop may occur, and a significant yield loss is likely to underpin guar prices.

#### Weather and sowing Updates

As of 24th Aug '22, According to the Department of Agriculture, Rajasthan, Guar sowing is up by 50% at 30.79 Lakh hectare as compared to 20.48 Lakh hectare previous year same period. This season sowing area is high due to early rains and better returns.

In western Rajasthan, from 1<sup>st</sup> June to 8<sup>th</sup> Sep'2022 Cumulative rainfall recorded up by 63%. Higher acreage amid good rainfall kept Guar seed and gum prices under pressure. The prices have corrected by more than 30% since April due to forecast of normal rains and improved area under Guar seed.

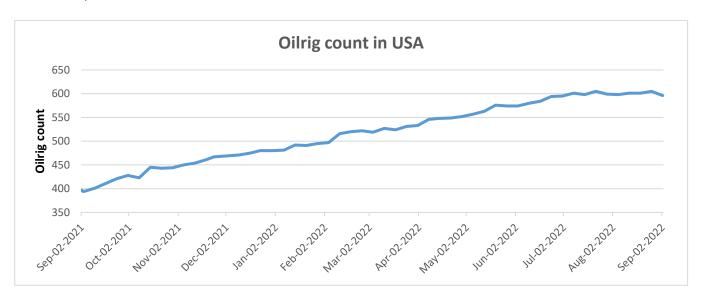
Western Rajasthan Districts	Cumulative Rainfall Departure (%) 1st June to 8th Sep'22 In Western Rajasthan Districts
Ganganagar	105%
Bikaner	86%
Jaisalmer	108%
Barmer AGRIWATCH	75%
Jodhpur	65%
Churu	47%
Nagaur	43%
Jalor	55%
Hanumangarh	29%
Pali	9%
West Rajasthan	63%
Rajasthan	36%



	Guar seed sowing progres	s 2022-23	4-		
State	Area of Kharif-2021 During Corrosponding Period	Progressive Area of Kharif 2022	% change over previous year		
Rajasthan (As on 24 Aug'22)	20.48	30.79	50%		
Gujarat (As on 22 Aug'22)	1.09	1.03	-6%		
Source: State government	nment Area in Lakh Ha				

### Oil Rig count

As on 2<sup>nd</sup> Sep'2022, as per data released by Baker Hughes, the number of oilrigs in USA decreased by 4 from 605 in the previous week to 596 this week.



### **Guar Split Exports**

India's Guar split exports decreased in the month of July'2022 by 32% to 5,882 MT as compared to 8,620 MT previous month. However, the Guar split shipments up by 3.92% in July'22 compared to the same period last year. Out of the total exports, around 4,220 MT (71.74%) bought by China, 302 MT (9.98%) bought by USA.

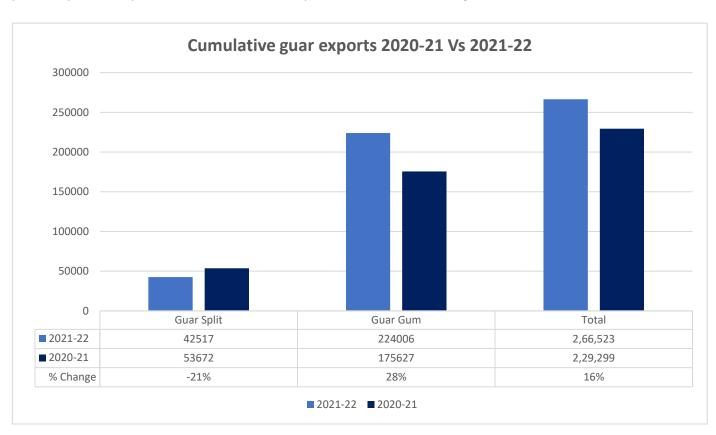
**Guar Gum Exports:** India's Guar gum exports decreased in the month of July 2022 by 23% to 22,501 MT compared to 29,236 MT during previous month. However, the gum shipments were up by 36.12% in July 2022 compared to the same period last year. Out of the total exported quantity, around 5737 MT (25.50%)

Country	Qty in MT	% Share
Country	Quantity in (M	IT) % Share
USA	5737	25.50%
RUSSIA	4077	18.12%
GERMANY	2270	10.09%
CHINA	1884	8.37%
BRAZIL	1055	4.69%
CANADA	906	4.03%
NETHERLANDS	746	3.32%
AUSTRALIA	618	2.74%
UAE	475	2.11%
ITALY	387	1.72%
Others	4347	19%
Total	22501	100%



was bought by the US, Russia bought 4077 MT (18.12%), China 1,884 MT (8.37%), and Germany 2,270 MT (10.09%). Export demand declined amid correction in crude oil prices. We expect Guar gum export in Aug'22 around 22,000-25,000 tonnes, as WTI crude oil corrected by 9.72% in Aug'22.

**Total Cumulative Guar exports** Oct-July'22 recorded up by 16% to 2.66 Lakh tonnes as compared to 2.29 Lakh tonnes previous year same period amid bullish crude oil prices and increase in oil rig count.



NCDEX-FUTU	RES MARI	KET – Guai	r Seed						
Contract	% chg	Open	High	Low	Close	Volume	Change	OI	Change
Sept-22	-	-	-	-	-	-	-	-	-
Oct-22	-	-	-	-	-	-	-	-	-

NCDEX-FUT	URES MAI	RKET- Gua	r Gum						
Contract	% chg	Open	High	Low	Close	Volume	Change	OI	Change
Sept-22	-	-	-	-	-	-	-	-	-
Oct-22	-	-	-	-	-	-	-	-	-



Guar seed Stock Position:						
Stocks	Demat	In-Process	Total			
Stocks	9-Sept-22	9-Sept-22	9-Sept-22			
Bikaner	17192	0	17192			
Deesa	10	0	10			
Sri Ganganagar	617	0	617			
Jodhpur	327	0	327			
Nokha	0	0	0			

Guar Gum Stock Position:						
Stocks	Demat	In-Process	Total			
	9-Sept-22	9-Sept-22	9-Sept-22			
Deesa	0	0	0			
Bikaner	3511	0	3511			
Jodhpur	9060	119	9179			
Nokha	1483	40	1523			
Sri Ganganagar	145	0	145			

	Churi and Korma Prices:	9-Sept-22
Commodity	Centre	Rs. /75 kg.
Churi	Jodhpur	1900
Korma	Jodhpur	3188



Guar seed EDD:							
	10-Sept-22	10-Oct-22	10-Nov-22	10-Dec-22	10-Jan-22		
Bikaner	60	1062	2834	3147	6848		
Deesa	-	-	-	10	-		
Sri Ganganagar	-	90	119	100	90		
Jodhpur	-	60	298	30	-		
Nokha	-	-	-	-	-		

Guar Gum EDD:					
	10-Sept-22	10-Oct-22	10-Nov-22	10-Dec-22	10-Jan-22
Deesa	-	-	-	-	-
Bikaner	55	299	656	578	668
Jodhpur	154	2056	2741	471	2355
Nokha	-	110	270	195	430
Sri Ganganagar	-	-	10	-	20



Commodity			Prices (F	Rs/QtI)	
Guar Seed	District	Centre	10-Sep-22	9-Sep- 22	Change
	lodbour	Jodhpur (Loose)	4850	4850	Unch
	Jodhpur	Jodhpur(Delivery)	5093	5093	Unch
		Sri-Ganganagar(Loose)	4500	4500	Unch
		Sri-Ganganagar (Delivery)	4650	4650	Unch
	Sri-Ganganagar	Rawla (Loose)	NA	4635	-
		Gharsana (Loose)	NA	4660	-
		Raisinghnagar (Loose)	NA	4730	-
		Bikaner (Loose)	4850	4850	Unch
Rajasthan		Bikaner (Delivery)	5093	5093	Unch
		Nokha(Loose)	4850	4850	Unch
	Bikaner	Nokha (Delivery)	5093	5093	Unch
		Khajuwala (Loose)	4700	4600	100
		Khajuwala (Delivery)	4935	4830	105
		Lunkaransar (Loose)	4800	4750	50
		Hanumangarh (Loose)	4500	4500	Unch
		Hanumangarh (Delivery)	4725	4725	Unch
	Hanumangarh	Nohar (Loose)	NA	NA	-
		Pilibanga (Loose)	NA	NA	-
	Nagaur	Nagaur (Loose)	NA	4850	-
	Churu	Churu (Delivery)	5100	5100	Unch
	Alwar	Alwar (Loose)	4700	4700	Unch
		Adampur (Loose)	4700	4700	Unch
	Hisar	Adampur (Delivery)	4935	4935	Unch
		Bhiwani (Delivery)	5000	4900	100
	Bhiwani	Siwani (Loose)	5020	5050	-30
Haryana		Sirsa (Loose)	4800	4800	Unch
		Dhabwali (Loose)	NA	5150	-
	Sirsa	Dhabwali (Delivery)	NA	5150	-
		Ellanabad (Loose)	NA	4435	-
	Fatehabad	Fatehabad (Loose)	NA	NA	-
	Banaskantha	Deesa (Loose)	NA	NA	-
	Patan	Patan (Loose)	NA	NA	-
Gujarat	Rajkot	Rajkot (Loose)	4845	4840	5
	Jamnagar	Dhrol (Loose)	4600	NA	-
Madhya Pradesh		Dabra (Loose)	NA	NA	-



Guar Gum					
Rajasthan	Jodhpur	Jodhpur	9900	10000	-100
	Alwar	Alwar	10000	10000	Unch
	Hanumangarh	Nohar	NA	NA	-
Haryana	Bhiwani	Bhiwani	9900	9900	Unch
	Sirsa	Sirsa	9900	9900	Unch
		Dhabwali	NA	-	-
		Ellanabad	NA	-	-
	Fatehabad	Fatehabad	NA	NA	-

Commodity Guar Seed		Centre	Arrivals (C	Arrivals (Quintals)	
	District		10-Sep-22	9-Sep- 22	Change
Rajasthan	Jodhpur	Jodhpur	NA	NA	-
		Sri-Ganganagar	100	200	-100
	Sri Ganganagar	Rawla	NA	9	-
	Sri-Ganganagar	Gharsana	NA	58	-
		Raisinghnagar	NA	6	-
		Bikaner	250	300	-50
	Bikaner	Nokha	100	100	Unch
	Dikaner	Khajuwala	100	200	-100
		Lunkaransar	300	500	-200
		Hanumangarh	30	20	10
	Hanumangarh	Nohar	NA	NA	-
		Pilibanga	NA	NA	-
	Nagaur	Nagaur	NA	105	-
	Churu	Churu	500	400	100
	Alwar	Alwar	NA	NA	-
Haryana	Hisar	Adampur	100	500	-400
	Bhiwani	Bhiwani	NA	NA	-
	bniwani	Siwani	300	300	Unch
		Sirsa	250	200	50
	Sirsa	Dhabwali	NA	25	-
		Ellanabad	NA	138	-
	Fatehabad	Fatehabad	NA	NA	-
Gujarat	Banaskantha	Deesa	NA	NA	-
	Patan	Patan	NA	NA	-
	Rajkot	Rajkot	40	350	-310



	Jamnagar	Dhrol	3	NA	-
Madhya Pradesh	Gwalior	Dabra	NA	NA	-
Total Arrivals/Above Markets		2073	3411	-1338	

#### Disclaimer

The information and opinions contained in the document have been compiled from sources believed to be reliable. The company does not warrant its accuracy, completeness and correctness. Use of data and information contained in this report is at your own risk. This document is not, and should not be construed as, an offer to sell or solicitation to buy any commodities. This document may not be reproduced, distributed or published, in whole or in part, by any recipient hereof for any purpose without prior permission from the Company. IASL and its affiliates and/or their officers, directors and employees may have positions in any commodities mentioned in this document (or in any related investment) and may from time to time add to or dispose of any such commodities (or investment). Please see the detailed disclaimer at http://www.agriwatch.com/Disclaimer.asp© 2022 Indian Agribusiness Systems Limited