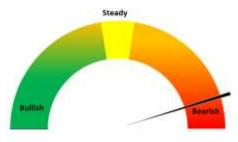


Today's Update

Today, Guar seed Jodhpur delivery prices went down to Rs. 4935/Qtl. amid weather concern in key growing districts. However, in other cash markets, Guar seed traded with mixed bias. In Rajasthan, arrivals recorded at 1540 qtl. Vs 1697 qtl. previous day. In Haryana, arrivals recorded at 1150 qtl Vs 660 qtl. previous day. Jodhpur Guar seed delivery prices are expected to trade range bound with weak bias in the range of Rs. 4800-5200/Qtl in near term amid higher production expectation.



As per the sources, there has been significant yield loss in Guar crop in the key districts of Haryana. The major factor behind yield loss is said to be anomalies in the temperature and sudden heat ahead of harvesting period.

Haryana Districts	Cumulative Rainfall Departure (%) 1st June to 8th Sep'22 In Haryana Districts		
Bhiwani	-23%		
Hisar	13%		
Sirsa	37%		
Haryana	-14%		

As per sources there is low rainfall condition in the western regions of Rajasthan, if this situation persists till first fortnight of September, then a damage of 15-20% in the crop may occur, and a significant yield loss is likely to underpin guar prices.

Weather and sowing Updates

As of 24th Aug '22, According to the Department of Agriculture, Rajasthan, Guar sowing is up by 50% at 30.79 Lakh hectare as compared to 20.48 Lakh hectare previous year same period. This season sowing area is high due to early rains and better returns.

In western Rajasthan, from 1st June to 8th Sep'2022 Cumulative rainfall recorded up by 63%. Higher acreage amid good rainfall kept Guar seed and gum prices under pressure. The prices have corrected by more than 30% since April due to forecast of normal rains and improved area under Guar seed.

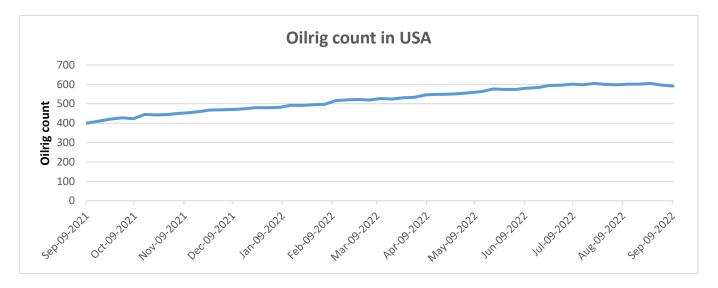
Western Rajasthan Districts	Cumulative Rainfall Departure (%) 1st June to 8th Sep'22 In Western Rajasthan Districts
Ganganagar	105%
Bikaner	86%
Jaisalmer	108%
Barmer AGRIWATCH	75%
Jodhpur	65%
Churu	47%
Nagaur	43%
Jalor	55%
Hanumangarh	29%
Pali	9%
West Rajasthan	63%
Rajasthan	36%



	Guar seed sowing progres	s 2022-23	9
State	Area of Kharif-2021 During Corrosponding Period	Progressive Area of Kharif 2022	% change over previous year
Rajasthan (As on 24 Aug'22)	20.48	30.79	50%
Gujarat (As on 22 Aug'22)	1.09	1.03	-6%
Source: State government		Area in	Lakh Ha

Oil Rig count

As on 9th Sep'2022, as per data released by Baker Hughes, the number of oilrigs in USA decreased by 5 from 596 in the previous week to 591 this week.



Guar Split Exports

India's Guar split exports decreased in the month of July'2022 by 32% to 5,882 MT as compared to 8,620 MT previous month. However, the Guar split shipments up by 3.92% in July'22 compared to the same period last year. Out of the total exports, around 4,220 MT (71.74%) bought by China, 302 MT (9.98%) bought by USA.

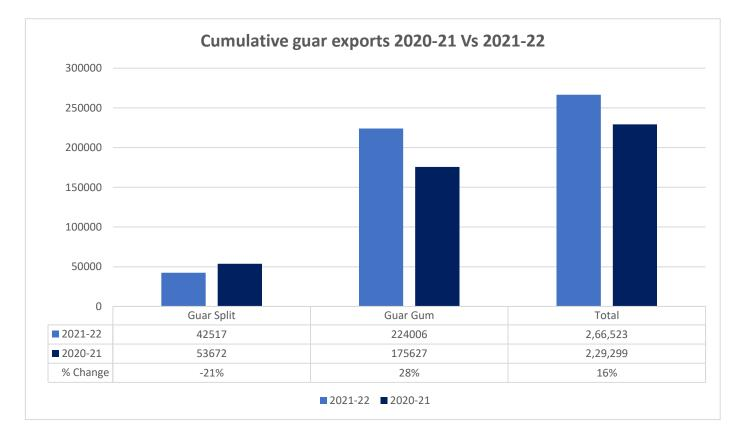
Country	Qty in MT	% Share
CHINA	4220	71.74%
USA	960	16.32%
MEXICO	302.4	5.14%
RUSSIA	200	3.40%
SWITZERLAND	120	2.04%
NETHERLANDS	80	1.36%
Grand Total	5882.4	100.00%



Guar Gum Exports: India's Guar gum exports decreased in the month of July 2022 by 23% to 22,501 MT compared to 29,236 MT during previous month. However, the gum shipments were up by 36.12% in July 2022 compared to the same period last year. Out of the total exported quantity, around 5737 MT (25.50%) was bought by the US, Russia bought 4077 MT (18.12%), China 1,884 MT (8.37%), and Germany 2,270 MT (10.09%). Export demand declined amid correction in crude oil prices. We expect Guar gum export in Aug'22 around 22,000-25,000 tonnes, as WTI crude oil corrected by 9.72% in Aug'22.

Country	Quantity in (MT)	% Share
USA	5737	25.50%
RUSSIA	4077	18.12%
GERMANY	2270	10.09%
CHINA	1884	8.37%
BRAZIL	1055	4.69%
CANADA	906	4.03%
NETHERLANDS	746	3.32%
AUSTRALIA	618	2.74%
UAE	475	2.11%
ITALY	387	1.72%
Others	4347	19%
Total	22501	100%

Total Cumulative Guar exports Oct-July'22 recorded up by 16% to 2.66 Lakh tonnes as compared to 2.29 Lakh tonnes previous year same period amid bullish crude oil prices and increase in oil rig count.





NCDEX-FUTURES MARKET – Guar Seed									
Contract	% chg	Open	High	Low	Close	Volume	Change	OI	Change
Sept-22	-1.94	4916	4916	4815	4893	5830	▼-3310	8880	▼-405
Oct-22	-2.18	4980	4980	4871	4942	28470	▼-3235	38315	▲ 1825

NCDEX-FUTURES MARKET- Guar Gum									
Contract	% chg	Open	High	Low	Close	Volume	Change	01	Change
Sept-22	-2.63	9499	9520	9339	9472	2535	▼-730	3575	▼-1460
Oct-22	-2.54	9671	9671	9456	9599	14180	▼-55	38120	▲875

Guar seed Stock Position:			
Steeke	Demat	In-Process	Total
Stocks	10-Sept-22	10-Sept-22	10-Sept-22
Bikaner	16743	0	16743
Deesa	10	0	10
Sri Ganganagar	279	0	279
Jodhpur	327	0	327
Nokha	0	0	0

Guar Gum Stock Position:						
Stocks	Demat	In-Process	Total			
SIGURS	10-Sept-22	10-Sept-22	10-Sept-22			
Deesa	0	0	0			
Bikaner	3407	0	3407			
Jodhpur	9004	238	9242			
Nokha	1523	10	1533			
Sri Ganganagar	145	0	145			



1

	Churi and Korma Prices:	12-Sept-22
Commodity	Centre	Rs. /75 kg.
Churi	Jodhpur	1900
Korma	Jodhpur	3188

	10-Sept-22	10-Oct-22	10-Nov-22	10-Dec-22	10-Jan-22
Bikaner	60	1062	2769	3142	6648
Deesa	-	-	-	10	-
Sri Ganganagar	-	85	119	110	60
Jodhpur	-	60	298	30	-
Nokha	-	-	-	-	-

Guar Gum EDD:								
	10-Sept-22	10-Oct-22	10-Nov-22	10-Dec-22	10-Jan-22			
Deesa	-	-	-	-	-			
Bikaner	55	229	656	578	668			
Jodhpur	154	2056	2741	471	2355			
Nokha	-	110	270	195	430			
Sri Ganganagar	-	-	10	-	20			



Commodity			Prices	Prices (Rs/Qtl)	
Guar Seed	District	Centre	12-Sep-22	10-Sep-22	Change
		Jodhpur (Loose)	4700	4850	-150
	Jodhpur	Jodhpur (Delivery)	4935	5093	-158
	Sri-Ganganagar	Sri-Ganganagar (Loose)	4450	4500	-50
		Sri-Ganganagar (Delivery)	4600	4650	-50
		Rawla (Loose)	NA	-	-
		Gharsana (Loose)	NA	-	-
		Raisinghnagar (Loose)	NA	4680	-
		Bikaner (Loose)	4650	4850	-200
		Bikaner (Delivery)	4883	5093	-210
		Nokha(Loose)	4650	4850	-200
Rajasthan	Bikaner	Nokha (Delivery)	4883	5093	-210
		Khajuwala (Loose)	4500	4700	-200
		Khajuwala (Delivery)	4725	4935	-210
		Lunkaransar (Loose)	4700	4800	-100
		Hanumangarh (Loose)	4500	4500	Unch
	Hanumangarh	Hanumangarh (Delivery)	4725	4725	Unch
	Hanumangarh	Nohar (Loose)	NA	-	-
		Pilibanga (Loose)	NA	-	-
	Nagaur	Nagaur (Loose)	NA	4760	-
	Churu	Churu (Delivery)	4900	5100	-200
	Alwar	Alwar (Loose)	4600	4700	-100
	Hisar	Adampur (Loose)	4600	4700	-100
		Adampur (Delivery)	4830	4935	-105
	Bhiwani	Bhiwani (Delivery)	-	5000	-
		Siwani (Loose)	4980	5020	-40
Haryana	Sirsa	Sirsa (Loose)	4600	4800	-200
		Dhabwali (Loose)	NA	-	-
		Dhabwali (Delivery)	NA	-	-
		Ellanabad (Loose)	NA	4595	-
	Fatehabad	Fatehabad (Loose)	NA	-	-
	Banaskantha	Deesa (Loose)	NA	-	-
Guiarat	Patan	Patan (Loose)	NA	-	-
Gujarat	Rajkot	Rajkot (Loose)	4750	4845	-95
	Jamnagar	Dhrol (Loose)	NA	4600	-
Madhya Pradesh	Gwalior	Dabra (Loose)	NA	-	-



	Jodhpur	Jodhpur	9500	9900	-400
Rajasthan	Alwar	Alwar	9600	10000	-400
	Hanumangarh	Nohar	NA	-	-
	Bhiwani	Bhiwani	9500	9900	-400
	Sirsa	Sirsa	9600	9900	-300
Haryana		Dhabwali	NA	-	-
		Ellanabad	NA	-	-
	Fatehabad	Fatehabad	NA	-	-

Guar Seed Arriva Commodity	,		Arrivals (Arrivals (Quintals)	
Guar Seed	District	Centre	12-Sep-22	10-Sep-22	Change
	Jodhpur	Jodhpur	NA	NA	
Rajasthan	Sri-Ganganagar	Sri-Ganganagar	100	100	Unch
		Rawla	NA	0	-
		Gharsana	NA	0	_
		Raisinghnagar	NA	209	-
	Bikaner	Bikaner	200	250	-50
		Nokha	100	100	Unch
		Khajuwala	100	100	Unch
		Lunkaransar	500	300	200
		Hanumangarh	40	30	10
	Hanumangarh	Nohar	NA	0	-
		Pilibanga	NA	0	-
	Nagaur	Nagaur	NA	108	-
	Churu	Churu	500	500	Unch
	Alwar	Alwar	NA	NA	-
Haryana	Hisar	Adampur	400	100	300
	Bhiwani	Bhiwani	NA	0	-
		Siwani	500	300	200
	Sirsa	Sirsa	250	250	Unch
		Dhabwali	NA	0	-
		Ellanabad	NA	10	-
	Fatehabad	Fatehabad	NA	0	-
	Banaskantha	Deesa	NA	0	-
Gujarat	Patan	Patan	NA	0	-
Sujarat	Rajkot	Rajkot	60	40	20
	Jamnagar	Dhrol	NA	3	-
Madhya Pradesh	Gwalior	Dabra	NA	0	-



Total Arrivals/Above Markets27502400350

Disclaimer

The information and opinions contained in the document have been compiled from sources believed to be reliable. The company does not warrant its accuracy, completeness and correctness. Use of data and information contained in this report is at your own risk. This document is not, and should not be construed as, an offer to sell or solicitation to buy any commodities. This document may not be reproduced, distributed or published, in whole or in part, by any recipient hereof for any purpose without prior permission from the Company. IASL and its affiliates and/or their officers, directors and employees may have positions in any commodities mentioned in this document (or in any related investment) and may from time to time add to or dispose of any such commodities (or investment). Please see the detailed disclaimer at http://www.agriwatch.com/Disclaimer.asp© 2022 Indian Agribusiness Systems Limited