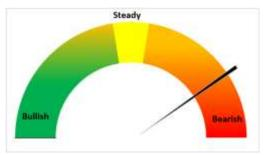


Today's Update

Today, Guar seed Jodhpur delivery prices remained stable at Rs. 5145/Qtl. amid weather concern in key growing districts. However, in other cash markets, Guar seed traded with mixed bias. In Rajasthan, arrivals recorded at 1570 qtl. Vs 1775 qtl. previous day. In Haryana, arrivals recorded at 1150 qtl. Vs 1100 qtl. previous day. Jodhpur Guar seed delivery prices are expected to trade range bound with weak bias in the range of Rs. 4800-5200/Qtl in near term amid higher production expectation.



Cumulative Rainfall

As per the sources, there has been significant yield loss in Guar crop in the key districts of Haryana. The major factor behind yield loss is said to be anomalies in the temperature and sudden heat ahead of harvesting period.

Haryana Districts	Departure (%) 1st June to 15th Sep'22 In Haryana Districts
Bhiwani	-28%
Hisar	7%
Sirsa	31%
Haryana	-18%

As per sources there is low rainfall condition in the western regions of Rajasthan, if this situation persists till first fortnight of September, then a damage of 15-20% in the crop may occur, and a significant yield loss is likely to underpin guar prices.

Weather and sowing Updates

As of 24th Aug '22, According to the Department of Agriculture, Rajasthan, Guar sowing is up by 50% at 30.79 Lakh hectare as compared to 20.48 Lakh hectare previous year same period. This season sowing area is high due to early rains and better returns.

In western Rajasthan, from 1st June to 15th Sep'2022 Cumulative rainfall recorded up by 60%. Higher acreage amid good rainfall kept Guar seed and gum prices under pressure. The prices have corrected by more than 20% since April due to forecast of

Western Rajasthan Districts	Cumulative Rainfall Departure (%) 1st June to 15th Sep'22 In Western Rajasthan Districts
Ganganagar	105%
Jaisalmer	104%
Bikaner	82%
Barmer AW AGRIWATCH	75%
Jodhpur	61%
Jalor	55 <mark>%</mark>
Churu	43%
Nagaur	41%
Hanumangarh	27%
Pali	6%
West Rajasthan	60%
Rajasthan	35%

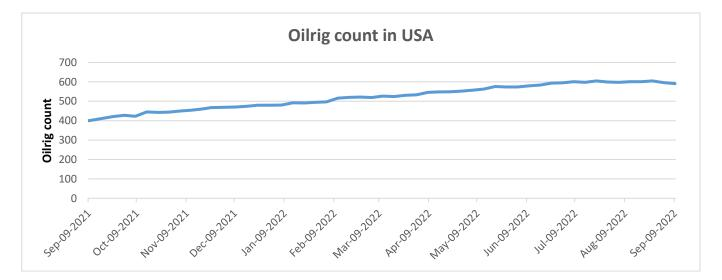


normal rains and improved area under Guar seed.

	Guar seed sowing progres	s 2022-23		
State		Progressive Area of Kharif 2022	% change over previous year	
Rajasthan (As on 24 Aug'22)	20.48	30.79		50%
Gujarat (As on 22 Aug'22)	1.09	1.03		-6%
Source: State government		Area in	Lakh Ha	

Oil Rig count

As on 9th Sep'2022, as per data released by Baker Hughes, the number of oilrigs in USA decreased by 5 from 596 in the previous week to 591 this week.



WTI Crude oil 12th Sep'22	% Change
12th Sep'22	4.59%
1 Week	2.48%
Month till date	-0.39%

Guar Split Exports

India's Guar split exports decreased in the month of July'2022 by 32% to 5,882 MT as compared to 8,620 MT previous month. However, the Guar split shipments up by 3.92% in July'22 compared to the same period last year. Out of the total exports, around 4,220 MT (71.74%) bought by China, 302 MT (9.98%) bought by USA.

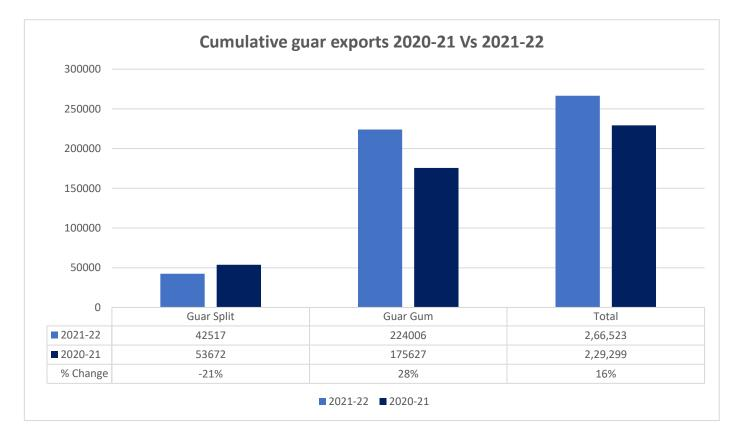
Country	Qty in MT	% Share
CHINA	4220	71.74%
USA	960	16.32%
MEXICO	302.4	5.14%
RUSSIA	200	3.40%
SWITZERLAND	120	2.04%
NETHERLANDS	80	1.36%
Grand Total	5882.4	100.00%



Guar Gum Exports: India's Guar gum exports decreased in the month of July 2022 by 23% to 22,501 MT compared to 29,236 MT during previous month. However, the gum shipments were up by 36.12% in July 2022 compared to the same period last year. Out of the total exported quantity, around 5737 MT (25.50%) was bought by the US, Russia bought 4077 MT (18.12%), China 1,884 MT (8.37%), and Germany 2,270 MT (10.09%). Export demand declined amid correction in crude oil prices. We expect Guar gum export in Aug'22 around 22,000-25,000 tonnes, as WTI crude oil corrected by 9.72% in Aug'22.

Country	Quantity in (MT)	% Share
USA	5737	25.50%
RUSSIA	4077	18.12%
GERMANY	2270	10.09%
CHINA	1884	8.37%
BRAZIL	1055	4.69%
CANADA	906	4.03%
NETHERLANDS	746	3.32%
AUSTRALIA	618	2.74%
UAE	475	2.11%
ITALY	387	1.72%
Others	4347	19%
Total	22501	100%

Total Cumulative Guar exports Oct-July'22 recorded up by 16% to 2.66 Lakh tonnes as compared to 2.29 Lakh tonnes previous year same period amid bullish crude oil prices and increase in oil rig count.





NCDEX-FUTURES MARKET – Guar Seed									
Contract	% chg	Open	High	Low	Close	Volume	Change	OI	Change
Sept-22	-1.52	5198	5200	5111	5111	1280	▲ 780	2600	▼-2290
Oct-22	-1.18	5260	5286	5150	5177	26295	▼-8175	42195	▼-105

NCDEX-FUTURES MARKET- Guar Gum									
Contract	% chg	Open	High	Low	Close	Volume	Change	OI	Change
Sept-22	+0.00	10007	10130	9919	10007	290	▲ 185	285	▼-115
Oct-22	-0.99	10176	10249	10011	10051	11905	▼-3120	41135	▼-210

Guar seed Stock Position:						
Oteste	Demat	In-Process	Total			
Stocks	15-Sept-22	15-Sept-22	15-Sept-22			
Bikaner	15563	0	15563			
Deesa	10	0	10			
Sri Ganganagar	279	0	279			
Jodhpur	348	0	348			
Nokha	0	0	0			

Guar Gum Stock Position:							
Stocks	Demat	In-Process	Total				
SIUCKS	15-Sept-22	15-Sept-22	15-Sept-22				
Deesa	0	0	0				
Bikaner	3407	0	3407				
Jodhpur	8872	144	9016				
Nokha	1473	10	1483				
Sri Ganganagar	145	0	145				



1

	Churi and Korma Prices:				
Commodity	Centre	Rs. /75 kg.			
Churi	Jodhpur	1950			
Korma	Jodhpur	3188			

Guar seed EDD:					
	10-Sept-22	10-Oct-22	10-Nov-22	10-Dec-22	10-Jan-22
Bikaner	0	877	2584	3102	5827
Deesa	-	-	-	10	-
Sri Ganganagar	-	85	119	110	60
Jodhpur	-	60	298	30	-
Nokha	-	-	-	-	-

Guar Gum EDD:							
	10-Sept-22	10-Oct-22	10-Nov-22	10-Dec-22	10-Jan-22		
Deesa	-	-	-	-	-		
Bikaner	-	229	656	529	668		
Jodhpur	-	1445	2642	471	2355		
Nokha	-	50	270	195	430		
Sri Ganganagar	-	-	10	-	20		



Commodity	District	Centre	Prices	Prices (Rs/Qtl)	
Guar Seed			16-Sep-22	15-Sep-22	Change
	Le elle avan	Jodhpur (Loose)	4900	4900	Unch
	Jodhpur	Jodhpur (Delivery)	5145	5145	Unch
		Sri-Ganganagar (Loose)	4600	4700	-100
		Sri-Ganganagar (Delivery)	4750	4850	-100
	Sri-Ganganagar	Rawla (Loose)	NA	4575	-
		Gharsana (Loose)	NA	4630	-
		Raisinghnagar (Loose)	NA	4650	-
		Bikaner (Loose)	4800	4750	50
		Bikaner (Delivery)	5040	4988	53
		Nokha(Loose)	4950	4850	100
Rajasthan	Bikaner	Nokha (Delivery)	5198	5093	105
		Khajuwala (Loose)	4800	4850	-50
		Khajuwala (Delivery)	5040	5093	-53
		Lunkaransar (Loose)	4900	5000	-100
		Hanumangarh (Loose)	4600	4525	75
	Hennesen	Hanumangarh (Delivery)	4830	4751	79
	Hanumangarh	Nohar (Loose)	NA	NA	-
		Pilibanga (Loose)	NA	NA	-
	Nagaur	Nagaur (Loose)	NA	4890	-
	Churu	Churu (Delivery)	5200	5000	200
	Alwar	Alwar (Loose)	4800	4700	100
	Hisar	Adampur (Loose)	4850	4970	-120
		Adampur (Delivery)	5093	5219	-126
	Bhiwani	Bhiwani (Delivery)	5150	5000	150
		Siwani (Loose)	5100	5100	Unch
Haryana	Sirsa	Sirsa (Loose)	4945	4915	30
		Dhabwali (Loose)	NA	5085	-
		Dhabwali (Delivery)	NA	5085	-
		Ellanabad (Loose)	NA	4600	-
	Fatehabad	Fatehabad (Loose)	NA	NA	-
	Banaskantha	Deesa (Loose)	NA	NA	-
Guiarat	Patan	Patan (Loose)	NA	NA	-
Gujarat	Rajkot	Rajkot (Loose)	4900	4500	400
	Jamnagar	Dhrol (Loose)	NA	NA	-
Madhya Pradesh	Gwalior	Dabra (Loose)	NA	NA	-



Rajasthan	Jodhpur	Jodhpur	10100	10100	Unch
	Alwar	Alwar	10200	10000	200
	Hanumangarh	Nohar	NA	NA	-
	Bhiwani	Bhiwani	10200	10000	200
		Sirsa	10000	10100	-100
Haryana	Sirsa	Dhabwali	NA	-	-
		Ellanabad	NA	-	-
	Fatehabad	Fatehabad	NA	NA	-

Guar Seed Arriva	Guar Seed Arrivals in Key Centers							
Commodity	District	Centre	Arrivals (Arrivals (Quintals)				
Guar Seed			16-Sep-22	15-Sep-22	Change			
	Jodhpur	Jodhpur	NA	NA	-			
		Sri-Ganganagar	200	150	50			
		Rawla	NA	51	-			
	Sri-Ganganagar	Gharsana	NA	23	-			
		Raisinghnagar	NA	98	-			
		Bikaner	150	200	-50			
	Bikaner	Nokha	200	150	50			
Rajasthan	Bikaner	Khajuwala	100	50	50			
		Lunkaransar	500	300	200			
	Hanumangarh	Hanumangarh	20	30	-10			
		Nohar	NA	NA	-			
		Pilibanga	NA	NA	-			
	Nagaur	Nagaur	NA	103	-			
	Churu	Churu	400	400	Unch			
	Alwar	Alwar	NA	NA	-			
	Hisar	Adampur	400	450	-50			
	Bhiwani	Bhiwani	NA	NA	-			
		Siwani	500	500	Unch			
Haryana	Sirsa	Sirsa	250	150	100			
		Dhabwali	NA	110	-			
		Ellanabad	NA	183	-			
	Fatehabad	Fatehabad	NA	NA	-			
Gujarat	Banaskantha	Deesa	NA	NA	-			
	Patan	Patan	NA	NA	-			
	Rajkot	Rajkot	315	110	205			
	Jamnagar	Dhrol	NA	NA	-			



Guar Daily Fundamental Report 17 Sept, 22

Madhya Pradesh	Gwalior	Dabra	NA	NA	-
Total Arrivals/Above Markets		3035	3058	-23	

Disclaimer

The information and opinions contained in the document have been compiled from sources believed to be reliable. The company does not warrant its accuracy, completeness and correctness. Use of data and information contained in this report is at your own risk. This document is not, and should not be construed as, an offer to sell or solicitation to buy any commodities. This document may not be reproduced, distributed or published, in whole or in part, by any recipient hereof for any purpose without prior permission from the Company. IASL and its affiliates and/or their officers, directors and employees may have positions in any commodities mentioned in this document (or in any related investment) and may from time to time add to or dispose of any such commodities (or investment). Please see the detailed disclaimer at http://www.agriwatch.com/Disclaimer.asp© 2022 Indian Agribusiness Systems Limited