

Today's Update

Today, Guar seed Jodhpur delivery prices went up by 2.4% at Rs. 5324/Qtl. amid weather concern in key growing areas. However, in other cash markets, Guar seed traded with mixed bias. In Rajasthan, arrivals recorded at 1950 qtl. Vs 1210 qtl. previous day. In Haryana, arrivals recorded at 400 qtl. Vs 800 qtl. previous day. Jodhpur Guar seed delivery prices are expected to rebound and trade in the range of Rs. 5200-5400/Qtl in near term amid non-conducive weather condition in Rajasthan and Haryana.



Guar seed made high in April'22 above 6800 and then corrected from there by almost more than 30% till the last week of August and made low near 4500 and since then rebounded by more than 15% to above 5100 over the last 16 trading days on non-conducive weather condition and expected yield loss in key guar growing districts of Rajasthan and Haryana. In the upcoming weeks or days weather conditions will set the tone of the further movement of the market.

Guar Split Exports: India's Guar split exports increased in the month of Aug'2022 by 10% to 6,465 MT as compared to 5,882 MT previous month. However, the Guar split shipments up by 205% in Aug'22 compared to the same period last year. Out of the total exports, around 5,280 MT (81.7%) bought by China, 500 MT (7.7%) bought by USA.

Countries	Guar Split exported in MT	Guar Split Export % Share
CHINA	5280	81.7%
USA	500	7.7%
SWITZERLAND	360	5.6%
NETHERLANDS	300	4.6%
MEXICO	25.2	0.4%
Total	6465.2	100%

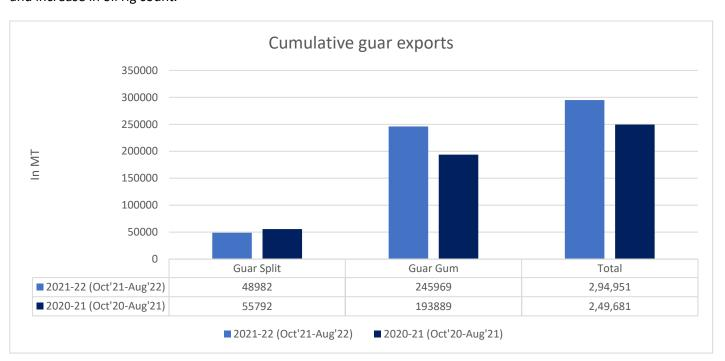
Guar Gum Exports: India's Guar gum exports decreased in the month of August 2022 by 2.39% to 21,963 MT compared to 22,501 MT during previous month. However, the gum shipments were up by 20.27% in August 2022 compared to the same period last year. Out of the total exported quantity, around 4,875 MT (23.66%) was bought by the US, Russia bought 5,196 MT (23.66%), China 1,476 MT (6.72%), and Germany 2,483 MT (11.31%). We expect Guar gum export in Sept'22 around 24,000-25,000 tonnes.

Countries	Quantity in MT	% Share
RUSSIA	5196	23.66%
USA	4875	22,20%
GERMANY	2483	11.31%
CHINA	1476	6.72%
CANADA	768	3.50%
ITALY	704	3.20%
NETHERLANDS	689	3.14%
FRANCE	475	2.16%
INDONESIA	409	1.86%
AUSTRALIA	399	1.82%
BRAZIL	358	1.63%
UNITED KINGDOM	357	1.62%
UAE	350	1.59%
THAILAND	318	1.45%
SOUTH KOREA	298	1.36%
JAPAN	284	1.29%
DENMARK	256	1.17%
SOUTH AFRICA	251	1.14%
OTHERS	2017	9.18%
TOTAL	21963	100%

Total Cumulative Guar exports


Oct-Aug'22 recorded up by 18% to 2.94 Lakh tonnes as compared to 2.49 Lakh tonnes previous year same period amid bullish crude oil prices and increase in oil rig count.

Attributes	2021-22 (Oct'21-Aug'22)	2020-21 (Oct'20-Aug'21)	% Change
Guar Split	48982	55792	-12%
Guar Gum	245969	193889	27%
Total	294,951	249,681	18%



Crop Condition, Weather and sowing Updates

As per the sources, there has been significant yield loss in Guar crop in the key districts of Haryana. The major factor behind yield loss is said to be anomalies in the temperature and sudden heat ahead of harvesting period.



As per sources there is low rainfall condition in the western regions of Rajasthan, if this situation persists till first fortnight of September, then a damage of 15-20% in the crop may occur, and a significant yield loss is likely to underpin guar prices.

As of 24th Aug '22, According to the Department of Agriculture, Rajasthan, Guar sowing is up by 50% at 30.79 Lakh hectare as compared to 20.48 Lakh hectare previous year same period. This season sowing area is high due to early rains and better returns.

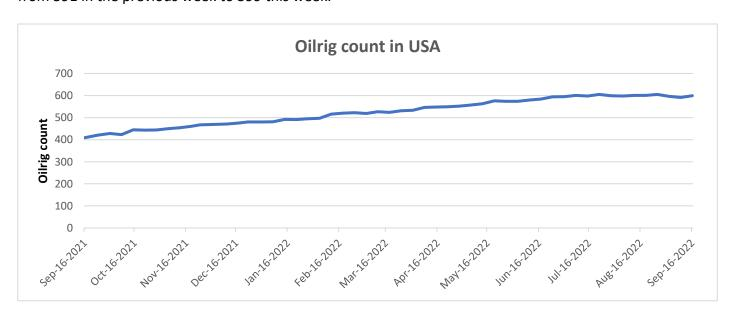
In western Rajasthan, from 1st June to 18th Sep'2022 Cumulative rainfall recorded up by 59%. Higher acreage amid good rainfall kept Guar seed and gum prices under pressure. The prices have corrected by more than 20% since April due to forecast of normal rains and improved area under Guar seed.

Western Rajasthan Districts	Cumulative Rainfall Departure (%) 1st June to 18th Sep'22 In Western Rajasthan Districts		
Ganganagar	103%		
Jaisalmer	102%		
Bikaner	80%		
Barmer AW AGRIWATCH	74%		
Jodhpur	60%		
Jalor	54%		
Churu	41%		
Nagaur	40%		
Hanumangarh	25%		
Pali	7%		
West Rajasthan	59%		
Rajasthan	34%		

li .	Guar seed sowing progres	s 2022-23	
State	Area of Kharif-2021 During Corrosponding Period	Progressive Area of Kharif 2022	% change over previous year
Rajasthan (As on 24 Aug'22)	20.48	30,79	50%
Gujarat (As on 12 Sep'22)	1.11	1.03	-7%
Source: State government		Area in	Lakh Ha

Oil Rig count

As on 16th Sep'2022, as per data released by Baker Hughes, the number of oilrigs in USA increased by 8 from 591 in the previous week to 599 this week.





WTI Crude oil 15th Sep'22	% Change
15th Sep'22	-3.82%
1 Week	-1.94%
Month till date	-4.96%

NCDEX-FUTU	NCDEX-FUTURES MARKET – Guar Seed								
Contract	% chg	Open	High	Low	Close	Volume	Change	OI	Change
Sept-22	2.48	5196	5369	5196	5325	115	▼-1165	2,545	▼-55
Oct-22	3.33	5248	5382	5230	5340	33520	▲ 7225	42,610	▲ 415

NCDEX-FUTURES MARKET- Guar Gum									
Contract	% chg	Open	High	Low	Close	Volume	Change	OI	Change
Sept-22	5.32	10007	10539	10007	10539	0	▼-290	285	▲0
Oct-22	4.56	10250	10585	10250	10500	15435	▲ 3530	40,945	▼-190

Guar seed Stock Position:						
04	Demat	In-Process	Total			
Stocks	17-Sept-22	17-Sept-22	17-Sept-22			
Bikaner	15562	0	15562			
Deesa	10	0	10			
Sri Ganganagar	279	0	279			
Jodhpur	348	0	348			
Nokha	0	0	0			

Guar Gum Stock Position:						
Stocks	Demat	In-Process	Total			
	17-Sept-22	17-Sept-22	17-Sept-22			
Deesa	0	0	0			



Bikaner	3407	0	3407
Jodhpur	9145	318	9463
Nokha	1463	20	1483
Sri Ganganagar	145	0	145

Churi and Korma Prices:		19-Sept-22
Commodity	Centre	Rs. /75 kg.
Churi	Jodhpur	2000
Korma	Jodhpur	3225

Guar seed EDD:							
	10-Sept-22	10-Oct-22	10-Nov-22	10-Dec-22	10-Jan-22		
Bikaner	0	877	2584	3102	5827		
Deesa	-	-	-	10	-		
Sri Ganganagar	-	85	119	110	60		
Jodhpur	-	60	298	30	-		
Nokha	-	-	-	-	-		

Guar Gum EDD:							
	10-Sept-22	10-Oct-22	10-Nov-22	10-Dec-22	10-Jan-22		
Deesa	-	-	-	-	-		
Bikaner	-	229	656	529	668		
Jodhpur	-	1445	2642	471	2355		



Nokha	-	50	270	195	430
Sri Ganganagar	-	-	10	-	20

Guar Seed Prices	at Key Spot Markets:				
Commodity	District	0	Prices (Prices (Rs/Qtl)	
Guar Seed	District	Centre	19-Sep-22	17-Sep-22	Change
	Jodhpur	Jodhpur (Loose)	5070	4950	120
	Joanpur	Jodhpur (Delivery)	5324	5198	126
		Sri-Ganganagar (Loose)	4900	4800	100
		Sri-Ganganagar (Delivery)	5050	4950	100
	Sri-Ganganagar	Rawla (Loose)	NA	4875	-
		Gharsana (Loose)	NA	NA	-
		Raisinghnagar (Loose)	NA	NA	-
		Bikaner (Loose)	5000	4950	50
		Bikaner (Delivery)	5250	5198	53
	Bikaner	Nokha(Loose)	5025	4925	100
Rajasthan		Nokha (Delivery)	5276	5171	105
		Khajuwala (Loose)	5100	4800	300
		Khajuwala (Delivery)	5355	5040	315
		Lunkaransar (Loose)	5050	4900	150
		Hanumangarh (Loose)	4800	4600	200
	Hansimanaanh	Hanumangarh (Delivery)	5040	4830	210
	Hanumangarh	Nohar (Loose)	NA	NA	-
		Pilibanga (Loose)	NA	NA	-
	Nagaur	Nagaur (Loose)	NA	4850	-
	Churu	Churu (Delivery)	5400	5200	200
	Alwar	Alwar (Loose)	5100	4800	300
	Hisan	Adampur (Loose)	Closed	4850	-
	Hisar	Adampur (Delivery)	Closed	5093	-
	Dhimari	Bhiwani (Delivery)	5200	5100	100
Haryana	Bhiwani	Siwani (Loose)	5260	5125	135
		Sirsa (Loose)	Closed	4945	-
	Simon.	Dhabwali (Loose)	NA	NA	-
	Sirsa	Dhabwali (Delivery)	NA	NA	-
		Ellanabad (Loose)	NA	4610	-
	Fatehabad	Fatehabad (Loose)	NA	NA	-



	Banaskantha	Deesa (Loose)	NA	NA	-			
Guiarat	Patan	Patan (Loose)	4750	4525	225			
Gujarat	Rajkot	Rajkot (Loose)	4975	4915	60			
	Jamnagar	Dhrol (Loose)	NA	NA	-			
Madhya Pradesh	Gwalior	Dabra (Loose)	NA	NA	-			
Guar Gum	Guar Gum							
	Jodhpur	Jodhpur	10400	10200	200			
Rajasthan	Alwar	Alwar	10500	10200	300			
	Hanumangarh	Nohar	NA	NA	-			
	Bhiwani	Bhiwani	10300	10000	300			
		Sirsa	Closed	10000	-			
Haryana	Sirsa	Dhabwali	NA	NA	-			
		Ellanabad	NA	NA	-			
	Fatehabad	Fatehabad	NA	NA	-			

Guar Seed Arrival	s in Key Centers				
Commodity	District	Centre	Arrivals (Arrivals (Quintals)	
Guar Seed			19-Sep-22	17-Sep-22	Change
	Jodhpur	Jodhpur	NA	NA	-
		Sri-Ganganagar	200	200	Unch
	Sri Ganganagar	Rawla	NA	155	-
	Sri-Ganganagar	Gharsana	NA	NA	-
		Raisinghnagar	NA	NA	-
Rajasthan	Bikaner	Bikaner	300	300	Unch
		Nokha	200	150	50
	Dikaner	Khajuwala	200	50	150
		Lunkaransar	500	300	200
	Hamilmanaark	Hanumangarh	50	10	40
	Hanumangarh	Nohar	NA	NA	-



		Pilibanga	NA	NA	-
	Nagaur	Nagaur	NA	93	-
	Churu	Churu	500	200	300
	Alwar	Alwar	NA	NA	-
	Hisar	Adampur	Closed	500	-
	Dhimai	Bhiwani	NA	NA	-
	Bhiwani	Siwani	400	200	200
Haryana		Sirsa	Closed	100	-
	Sirsa	Dhabwali	NA	NA	-
		Ellanabad	NA	193	-
	Fatehabad	Fatehabad	NA	NA	-
	Banaskantha	Deesa	NA	NA	-
	Patan	Patan	5	1	4
Gujarat	Rajkot	Rajkot	120	350	-230
	Jamnagar	Dhrol	NA	NA	-
Madhya Pradesh	Gwalior	Dabra	NA	NA	-
Total Arrivals/Above	Markets	l	2475	2802	-327

Disclaimer

The information and opinions contained in the document have been compiled from sources believed to be reliable. The company does not warrant its accuracy, completeness and correctness. Use of data and information contained in this report is at your own risk. This document is not, and should not be construed as, an offer to sell or solicitation to buy any commodities. This document may not be reproduced, distributed or published, in whole or in part, by any recipient hereof for any purpose without prior permission from the Company. IASL and its affiliates and/or their officers, directors and employees may have positions in any commodities mentioned in this document (or in any related investment) and may from time to time add to or dispose of any such commodities (or investment). Please see the detailed disclaimer at http://www.agriwatch.com/Disclaimer.asp© 2022 Indian Agribusiness Systems Limited