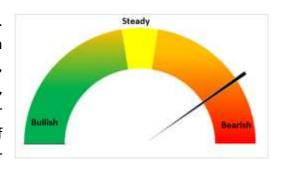


### **Today's Update**

Today, Guar seed Jodhpur delivery prices went down by 1% at Rs. 5250/Qtl. amid weather concern in key growing districts. However, in other cash markets, Guar seed traded with mixed bias. In Rajasthan, arrivals recorded at 1700 qtl. Vs 2100 qtl. previous day. In Haryana, arrivals recorded at 700 qtl. Vs 900 qtl. previous day. Jodhpur Guar seed delivery prices are expected to rebound and trade in the range of Rs. 5200-5400/Qtl in near term amid non-conducive weather condition in Rajasthan and Haryana.



As per the sources, the crop loss in the Hanumangarh and Sriganganagar regions is estimated to be about 40-50%. Arrivals have started in some of the mandis and the moisture content is seen to be 15-20%.

The market made high in April'22 above 6800 and then corrected from there by almost more than 30% till the last week of August and made low near 4500 and since then rebounded by more than 15% to above 5100 over the last 16 trading days on non-conducive weather condition and expected yield loss in key guar growing districts of Rajasthan and Haryana. In the upcoming weeks or days weather conditions will set the tone of the further movement of the market.

#### **Guar Split Exports**

India's Guar split exports increased in the month of Aug'2022 by 10% to 6,465 MT as compared to 5,882 MT previous month. However, the Guar split shipments up by 205% in Aug'22 compared to the same period last year. Out of the total exports, around 5,280 MT (81.7%) bought by China, 500 MT (7.7%) bought by USA.

Countries	Guar Split exported in MT	Guar Split Export % Share
CHINA	5280	81.7%
USA	500	7.7%
SWITZERLAND	360	5.6%
NETHERLANDS	300	4.6%
MEXICO	25.2	0.4%
Total	6465.2	100%



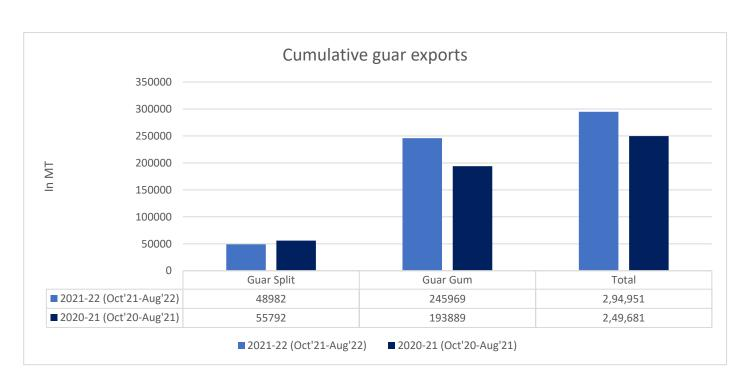
Guar Gum Exports: India's Guar gum exports decreased in the month of August 2022 by 2.39% to 21,963 MT compared to 22,501 MT during previous month. However, the gum shipments were up by 20.27% in August 2022 compared to the same period last year. Out of the total exported quantity, around 4,875 MT (23.66%) was bought by the US, Russia bought 5,196 MT (23.66%), China 1,476 MT (6.72%), and Germany 2,483 MT (11.31%). We expect Guar gum export in Sept'22 around 24,000-25,000 tonnes.

Countries	Guar gum exported in MT	Guar gum export % Share
RUSSIA	5196	23.66%
USA	4875	22.20%
GERMANY	2483	11.31%
CHINA	1476	6.72%
CANADA	768	3.50%
ITALY	704	3.20%
NETHERLANDS	689	3.14%
FRANCE	475	2.16%
INDONESIA	409	1.86%
AUSTRALIA	399	1.82%
BRAZIL	358	1.63%
UNITED KINGDOM	357	1.62%
UAE	350	1.59%
THAILAND	318	1.45%
SOUTH KOREA	298	1.36%
JAPAN	284	1.29%
DENMARK	256	1.17%
SOUTH AFRICA	251	1.14%
OTHERS	2017	9.18%
TOTAL	21963	100%

### **Total Cumulative Guar exports**

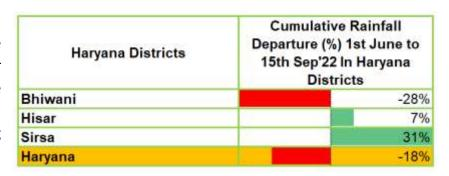
Oct-Aug'22 recorded up by 18% to 2.94 Lakh tonnes as compared to 2.49 Lakh tonnes previous year same period amid bullish crude oil prices and increase in oil rig count.

Attributes	2021-22 (Oct'21-Aug'22)	2020-21 (Oct'20-Aug'21)	% Change
Guar Split	48982	55792	-12%
Guar Gum	245969	193889	27%
Total	294,951	249,681	18%



### **Crop Condition, Weather and sowing Updates**

As per the sources, there has been significant yield loss in Guar crop in the key districts of Haryana. The major factor behind yield loss is said to be anomalies in the temperature and sudden heat ahead of harvesting period.



As per sources there is low rainfall condition in the western regions of Rajasthan, if this situation persists till first fortnight of September, then a damage of 15-20% in the crop may occur, and a significant yield loss is likely to underpin guar prices.

As of 24th Aug '22, According to the Department of Agriculture, Rajasthan, Guar sowing is up by 50% at 30.79 Lakh hectare as compared to 20.48 Lakh hectare previous year same period. This season sowing area is high due to early rains and better returns.

In western Rajasthan, from 1<sup>st</sup> June to 18<sup>th</sup> Sep'2022 Cumulative rainfall recorded up by 59%. Higher acreage amid good rainfall kept Guar seed and gum prices under pressure. The prices have corrected by more than 20% since April due to forecast of normal rains and improved area under Guar seed.

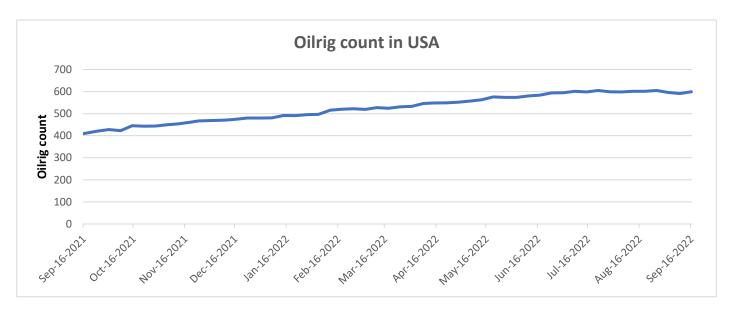
Western Rajasthan Districts	Cumulative Rainfall Departure (%) 1st June to 18th Sep'22 In Western Rajasthan Districts				
Ganganagar	103%				
Jaisalmer	102%				
Bikaner	80%				
Barmer AW AGRIWATCH	74%				
Jodhpur	60%				
Jalor	54%				
Churu	41%				
Nagaur	40%				
Hanumangarh	25%				
Pali	7%				
West Rajasthan	59%				
Rajasthan	34%				

Guar seed sowing progress 2022-23						
State	Area of Kharif-2021 During Corrosponding Period	Progressive Area of Kharif 2022	% change over previous year			
Rajasthan (As on 24 Aug'22)	20.48	30.79	5	50%		
Gujarat (As on 12 Sep'22)	1.11	1.03	-	-7%		
Source: State government		Area in	Lakh Ha			



### Oil Rig count

As on  $16^{th}$  Sep'2022, as per data released by Baker Hughes, the number of oilrigs in USA increased by 8 from 591 in the previous week to 599 this week.



WTI Crude oil 15th Sep'22	% Change
15th Sep'22	-3.82%
1 Week	-1.94%
Month till date	-4.96%

NCDEX-FUTU	RES MARI	(ET – Guai	Seed						
Contract	% chg	Open	High	Low	Close	Volume	Change	OI	Change
Oct-22	-1.28	5298	5310	5211	5230	20350	▲19130	41525	▲40770
Nov-22	-1.20	5344	5350	5269	5287	1945	▼-24780	4255	▼-39925

NCDEX-FUT	NCDEX-FUTURES MARKET- Guar Gum								
Contract	% chg	Open	High	Low	Close	Volume	Change	OI	Change
Oct-22	-1.15	10480	10540	10225	10319	10205	▲ 10205	39210	▲39175
Nov-22	-1.16	10534	10534	10330	10423	1525	▼-9485	2820	▼-37380



Guar seed Stock Position:						
Ctable	Demat	In-Process	Total			
Stocks	20-Sept-22	20-Sept-22	20-Sept-22			
Bikaner	15311	0	15311			
Deesa	10	0	10			
Sri Ganganagar	279	0	279			
Jodhpur	348	0	348			
Nokha	0	0	0			

Guar Gum Stock Position:							
Stocks	Demat	In-Process	Total				
Stocks	20-Sept-22	20-Sept-22	20-Sept-22				
Deesa	0	0	0				
Bikaner	3407	0	3407				
Jodhpur	9170	179	9349				
Nokha	1483	20	1503				
Sri Ganganagar	145	0	145				

	Churi and Korma Prices:	21-Sept-22		
Commodity	Commodity Centre			
Churi	Jodhpur	2000		
Korma	Jodhpur	3225		



Guar seed EDD:					
	10-Sept-22	10-Oct-22	10-Nov-22	10-Dec-22	10-Jan-22
Bikaner	0	813	2453	3102	5771
Deesa	-	-	-	10	-
Sri Ganganagar	-	85	119	0	60
Jodhpur	-	20	298	30	-
Nokha	-	-	-	-	-

Guar Gum EDD:							
	10-Sept-22	10-Oct-22	10-Nov-22	10-Dec-22	10-Jan-22		
Deesa	-	-	-	-	-		
Bikaner	-	229	656	529	668		
Jodhpur	-	1192	2642	471	2355		
Nokha	-	40	270	195	430		
Sri Ganganagar	-	-	10	-	20		



Commodity Prices (Rs/Qtl)					
Guar Seed	District	Centre	21-Sep-22	20-Sep-22	Change
	Jodhpur	Jodhpur (Loose)	5000	5050	-50
		Jodhpur (Delivery)	5250	5303	-53
		Sri-Ganganagar (Loose)	4900	4850	50
	Sri-Ganganagar	Sri-Ganganagar (Delivery)	5050	5000	50
		Rawla (Loose)	NA	4900	-
		Gharsana (Loose)	NA	4920	-
		Raisinghnagar (Loose)	NA	-	-
		Bikaner (Loose)	4950	4950	Unch
		Bikaner (Delivery)	5198	5198	Unch
		Nokha(Loose)	4950	5050	-100
Rajasthan	Bikaner	Nokha (Delivery)	5198	5303	-105
		Khajuwala (Loose)	4900	5050	-150
		Khajuwala (Delivery)	5145	5303	-158
		Lunkaransar (Loose)	4950	5000	-50
		Hanumangarh (Loose)	5000	5000	Unch
		Hanumangarh (Delivery)	5250	5250	Unch
	Hanumangarh	Nohar (Loose)	NA	-	-53 50 50
		Pilibanga (Loose)	NA	5000	
	Nagaur	Nagaur (Loose)	NA	4980	-
	Churu	Churu (Delivery)	5200	5200	Unch
	Alwar	Alwar (Loose)	4900	4900	Unch
	Hisar	Adampur (Loose)	5100	5150	-50
		Adampur (Delivery)	5355	5408	-53
	Bhiwani	Bhiwani (Delivery)	5300	5300	Unch
		Siwani (Loose)	5200	5250	-50
Haryana	a.	Sirsa (Loose)	NA	NA	-
		Dhabwali (Loose)	NA	4940	-
	Sirsa	Dhabwali (Delivery)	NA	4940	-
		Ellanabad (Loose)	NA	-	
	Fatehabad	Fatehabad (Loose)	NA	-	-
	Banaskantha	Deesa (Loose)	NA	-	-
Guiorot	Patan	Patan (Loose)	4710	4580	130
Gujarat	Rajkot	Rajkot (Loose)	4925	4900	25
	Jamnagar	Dhrol (Loose)	NA	-	-
Madhya Pradesh	Gwalior	Dabra (Loose)	NA	-	_



Rajasthan	Jodhpur	Jodhpur	10400	10400	Unch
	Alwar	Alwar	10300	10300	Unch
	Hanumangarh	Nohar	NA	-	-
	Bhiwani	Bhiwani	10300	10300	Unch
		Sirsa	NA	NA	-
Haryana	Sirsa	Dhabwali	NA	-	-
		Ellanabad	NA	-	-
	Fatehabad	Fatehabad	NA	-	-

Guar Seed Arriva	als in Key Centers				
Commodity	District	Centre	Arrivals (	Arrivals (Quintals)	
Guar Seed	District		21-Sep-22	20-Sep-22	Change
	Jodhpur	Jodhpur	NA	0	-
		Sri-Ganganagar	150	200	-50
	Sui Congonogou	Rawla	NA	30	-
	Sri-Ganganagar	Gharsana	NA	105	-
		Raisinghnagar	NA	0	-
		Bikaner	200	200	Unch
	Dilaman	Nokha	300	300	Unch
Rajasthan	Bikaner	Khajuwala	200	300	-100
		Lunkaransar	400	500	-100
		Hanumangarh	150	100	50
	Hanumangarh	Nohar	NA	0	-100 -100
		Pilibanga	NA	83	-
	Nagaur	Nagaur	NA	113	-
	Churu	Churu	300	500	-200
	Alwar	Alwar	NA	0	-
Haryana	Hisar	Adampur	200	400	-200
	Dhimani	Bhiwani	NA	0	-
	Bhiwani	Siwani	500	500	Unch
		Sirsa	NA	NA	-
	Sirsa	Dhabwali	NA	10	-
		Ellanabad	NA	0	-
	Fatehabad	Fatehabad	NA	0	-
	Banaskantha	Deesa	NA	0	-
Gujarat	Patan	Patan	20	3	17
	Rajkot	Rajkot	200	150	50



	Jamnagar	Dhrol	NA	0	-
Madhya Pradesh	Gwalior	Dabra	NA	0	-
Total Arrivals/Above Markets		2620	3494	-874	

#### Disclaimer

The information and opinions contained in the document have been compiled from sources believed to be reliable. The company does not warrant its accuracy, completeness and correctness. Use of data and information contained in this report is at your own risk. This document is not, and should not be construed as, an offer to sell or solicitation to buy any commodities. This document may not be reproduced, distributed or published, in whole or in part, by any recipient hereof for any purpose without prior permission from the Company. IASL and its affiliates and/or their officers, directors and employees may have positions in any commodities mentioned in this document (or in any related investment) and may from time to time add to or dispose of any such commodities (or investment). Please see the detailed disclaimer at http://www.agriwatch.com/Disclaimer.asp© 2022 Indian Agribusiness Systems Limited