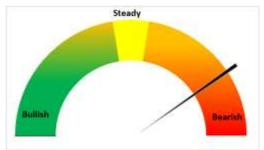


Today's Update

Today, Guar seed Jodhpur delivery prices remained steady at Rs. 5198/Qtl. amid new crop arrivals. In other cash markets Guar seed traded with mixed bias. In Rajasthan, arrivals recorded at 1220 qtl. Vs 2200 qtl. previous day. In Haryana, arrivals recorded at 200 qtl. Vs 400 qtl. previous day. Jodhpur Guar seed delivery prices are expected to rebound and trade in the range of Rs.5200-5400/Qtl in near term amid non-conducive weather condition in Rajasthan and Haryana.



As per the sources, the crop loss in the Hanumangarh and Sriganganagar regions is estimated to be about 40-50%. Arrivals have started in some of the mandis and the moisture content is seen to be 15-20%.

The market made high in April'22 above 6800 and then corrected from there by almost more than 30% till the last week of August and made low near 4500 and since then rebounded by more than 15% to above 5100 over the last 16 trading days on non-conducive weather condition and expected yield loss in key guar growing districts of Rajasthan and Haryana. In the upcoming weeks or days weather conditions will set the tone of the further movement of the market.

Guar Split Exports

India's Guar split exports increased in the month of Aug'2022 by 10% to 6,465 MT as compared to 5,882 MT previous month. However, the Guar split shipments up by 205% in Aug'22 compared to the same period last year. Out of the total exports, around 5,280 MT (81.7%) bought by China, 500 MT (7.7%) bought by USA.

| Countries | Guar Split exported in MT | Guar Split Export % Share |
|-------------|---------------------------|---------------------------|
| CHINA | 5280 | 81.7% |
| USA | 500 | 7.7% |
| SWITZERLAND | 360 | 5.6% |
| NETHERLANDS | 300 | 4.6% |
| MEXICO | 25.2 | 0.4% |
| Total | 6465.2 | 100% |



Guar Daily Fundamental Report 26 Sept, 22

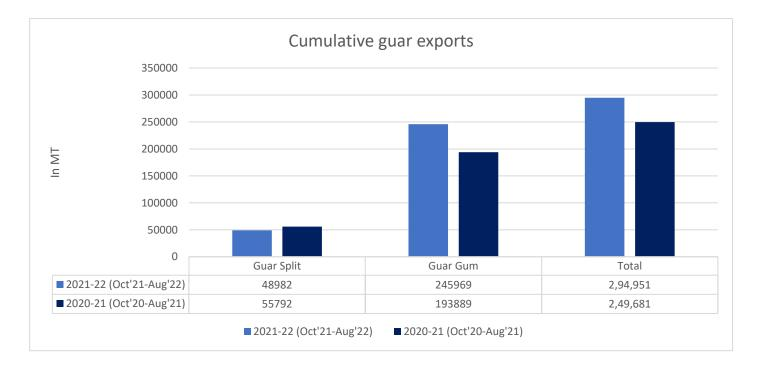
Guar Gum Exports: India's Guar gum exports decreased in the month of August 2022 by 2.39% to 21,963 MT compared to 22,501 MT during previous month. However, the gum shipments were up by 20.27% in August 2022 compared to the same period last year. Out of the total exported quantity, around 4,875 MT (23.66%) was bought by the US, Russia bought 5,196 MT (23.66%), China 1,476 MT (6.72%), and Germany 2,483 MT (11.31%). We expect Guar gum export in Sept'22 around 24,000-25,000 tonnes.

| Countries | Guar gum exported in MT | Guar gum export % Share |
|----------------|-------------------------|-------------------------|
| RUSSIA | 5196 | 23.66% |
| USA | 4875 | 22.20% |
| GERMANY | 2483 | 11.31% |
| CHINA | 1476 | 6.72% |
| CANADA | 768 | 3.50% |
| ITALY | 704 | 3.20% |
| NETHERLANDS | 689 | 3.14% |
| FRANCE | 475 | 2.16% |
| INDONESIA | 409 | 1.86% |
| AUSTRALIA | 399 | 1.82% |
| BRAZIL | 358 | 1.63% |
| UNITED KINGDOM | 357 | 1.62% |
| UAE | 350 | 1.59% |
| THAILAND | 318 | 1.45% |
| SOUTH KOREA | 298 | 1.36% |
| JAPAN | 284 | 1.29% |
| DENMARK | 256 | 1.17% |
| SOUTH AFRICA | 251 | 1.14% |
| OTHERS | 2017 | 9.18% |
| TOTAL | 21963 | 100% |

Total Cumulative Guar exports

Oct-Aug'22 recorded up by 18% to 2.94 Lakh tonnes as compared to 2.49 Lakh tonnes previous year same period amid bullish crude oil prices and increase in oil rig count.

| Attributes | 2021-22 (Oct'21-Aug'22) | 2020-21 (Oct'20-Aug'21) | % Change |
|------------|-------------------------|-------------------------|----------|
| Guar Split | 48982 | 55792 | -12% |
| Guar Gum | 245969 | 193889 | 27% |
| Total | 294,951 | 249,681 | 18% |





Crop Condition, Weather and sowing Updates

As per the sources, there has been significant yield loss in Guar crop in the key districts of Haryana. The major factor behind yield loss is said to be anomalies in the temperature and sudden heat ahead of harvesting period.

| Haryana Districts | Cumulative Rainfall Departure (%) 1st June to 22nd Sep '22 In Haryana Districts |
|-------------------|--|
| Bhiwani | 27% |
| Hisar | 5% |
| Sirsa | 34% |
| Haryana | 15% |

As per sources there is low rainfall condition in the western regions of Rajasthan, if this situation persists till first fortnight of September, then a damage of 15-20% in the crop may occur, and a significant yield loss is likely to underpin guar prices.

As of 24th Aug '22, According to the Department of Agriculture, Rajasthan, Guar sowing is up by 50% at 30.79 Lakh hectare as compared to 20.48 Lakh hectare previous year same period. This season sowing area is high due to early rains and better returns.

In western Rajasthan, from 1st June to 22nd Sep'2022 Cumulative rainfall recorded up by 58%. Higher acreage amid good rainfall kept Guar seed and gum prices under pressure. The prices have corrected by more than 20% since April due to forecast of normal rains and improved area under Guar seed.

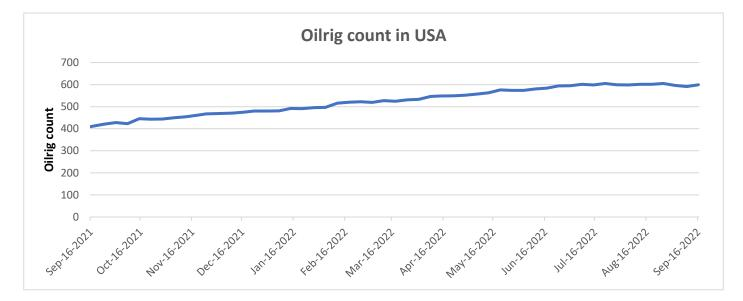
| Western Rajasthan Districts | Cumulative Rainfall Departure (%) 1st June to 22nd Sep '22 In Western Rajasthan Districts |
|-----------------------------|--|
| Ganganagar | 98% |
| Jaisalmer | 98% |
| Bikaner | 79% |
| Barmer AW AGRIWATCH | 72% |
| Jodhpur | 59% |
| Jalor | 53% |
| Churu | 41% |
| Nagaur | 40% |
| Hanumangarh | 22% |
| Pali | 6% |
| West Rajasthan | 58% |
| Rajasthan | 34% |

| | Guar seed sowing progres | s 2022-23 | |
|-----------------------------|--------------------------|------------------------------------|--------------------------------|
| State | | Progressive Area of Kharif 2022 | % change over previous year |
| Rajasthan (As on 24 Aug'22) | 20.48 | 30.79 | 50% |
| Gujarat (As on 12 Sep'22) | 1.11 | 1.03 | -7% |
| Source: State government | | Area ir | Lakh Ha |



Oil Rig count

As on 16th Sep'2022, as per data released by Baker Hughes, the number of oilrigs in USA increased by 8 from 591 in the previous week to 599 this week.



| WTI Crude oil 21st Sep '22 | % Change |
|----------------------------|----------|
| 21st Sep '22 | -1.79% |
| 1 Week | -1.53% |
| Month till date | -6.44% |

| NCDEX-FUTURES MARKET – Guar Seed | | | | | | | | | |
|----------------------------------|-------|------|------|-----|-------|--------|--------|----|--------|
| Contract | % chg | Open | High | Low | Close | Volume | Change | OI | Change |
| Oct-22 | - | - | - | - | - | - | - | - | - |
| Nov-22 | - | - | - | - | - | - | - | - | - |

| NCDEX-FUTURES MARKET- Guar Gum | | | | | | | | | |
|--------------------------------|-------|------|------|-----|-------|--------|--------|----|--------|
| Contract | % chg | Open | High | Low | Close | Volume | Change | OI | Change |
| Oct-22 | - | - | - | - | - | - | - | - | - |
| Nov-22 | - | - | - | - | - | - | - | - | - |



| Guar seed Stock Position: | | | | | |
|---------------------------|------------|------------|------------|--|--|
| Otestra | Demat | In-Process | Total | | |
| Stocks | 23-Sept-22 | 23-Sept-22 | 23-Sept-22 | | |
| Bikaner | 15311 | 0 | 15311 | | |
| Deesa | 10 | 0 | 10 | | |
| Sri Ganganagar | 279 | 0 | 279 | | |
| Jodhpur | 348 | 0 | 348 | | |
| Nokha | 0 | 0 | 0 | | |

| Guar Gum Stock Position: | | | | | | |
|--------------------------|------------|------------|------------|--|--|--|
| Stocks | Demat | In-Process | Total | | | |
| | 23-Sept-22 | 23-Sept-22 | 23-Sept-22 | | | |
| Deesa | 0 | 0 | 0 | | | |
| Bikaner | 3407 | 0 | 3407 | | | |
| Jodhpur | 8866 | 263 | 9129 | | | |
| Nokha | 1453 | 80 | 1533 | | | |
| Sri Ganganagar | 145 | 0 | 145 | | | |

| | 24-Sept-22 | |
|-----------|------------|-------------|
| Commodity | Centre | Rs. /75 kg. |
| Churi | Jodhpur | 1950 |
| Korma | Jodhpur | 3225 |



| | 10-Oct-22 | 10-Nov-22 | 10-Dec-22 | 10-Jan-22 | 10-Feb-22 |
|----------------|-----------|-----------|-----------|-----------|-----------|
| Bikaner | 813 | 2453 | 3102 | 5771 | 1886 |
| Deesa | - | - | 10 | - | - |
| Sri Ganganagar | 85 | 119 | 0 | 60 | - |
| Jodhpur | 20 | 298 | 30 | - | - |
| Nokha | - | - | - | - | - |

| Guar Gum EDD: | | | | | | | |
|----------------|-----------|-----------|-----------|-----------|-----------|--|--|
| | 10-Oct-22 | 10-Nov-22 | 10-Dec-22 | 10-Jan-22 | 10-Feb-22 | | |
| Deesa | - | - | - | - | - | | |
| Bikaner | 229 | 656 | 529 | 668 | - | | |
| Jodhpur | 943 | 2642 | 452 | 2336 | 850 | | |
| Nokha | 40 | 270 | 165 | 410 | 160 | | |
| Sri Ganganagar | - | 10 | - | 20 | 115 | | |



| Commodity Prices (Rs/Qtl) | | | | | | |
|---------------------------|----------------|---------------------------|-----------|-----------|--------|--|
| Guar Seed | District | Centre | 24-Sep-22 | 23-Sep-22 | Change | |
| | | Jodhpur (Loose) | 4950 | 4950 | Unch | |
| | Jodhpur | Jodhpur (Delivery) | 5198 | 5198 | Unch | |
| | | Sri-Ganganagar (Loose) | 4800 | 4850 | -50 | |
| | | Sri-Ganganagar (Delivery) | 4950 | 5000 | -50 | |
| | Sri-Ganganagar | Rawla (Loose) | NA | 4760 | - | |
| | | Gharsana (Loose) | NA | - | - | |
| | | Raisinghnagar (Loose) | NA | 4960 | - | |
| | | Bikaner (Loose) | 4900 | 4900 | Unch | |
| | | Bikaner (Delivery) | 5145 | 5145 | Unch | |
| | | Nokha(Loose) | 4850 | 4850 | Unch | |
| Rajasthan | Bikaner | Nokha (Delivery) | 5093 | 5093 | Unch | |
| | | Khajuwala (Loose) | 4850 | 4850 | Unch | |
| | | Khajuwala (Delivery) | 5093 | 5093 | Unch | |
| | | Lunkaransar (Loose) | 4900 | 4900 | Unch | |
| | | Hanumangarh (Loose) | 4950 | 4950 | Unch | |
| | | Hanumangarh (Delivery) | 5198 | 5198 | Unch | |
| | Hanumangarh | Nohar (Loose) | NA | NA | - | |
| | | Pilibanga (Loose) | NA | NA | - | |
| | Nagaur | Nagaur (Loose) | NA | 4900 | - | |
| | Churu | Churu (Delivery) | 5000 | 5200 | -200 | |
| | Alwar | Alwar (Loose) | 4600 | 4900 | -300 | |
| | 11:00 | Adampur (Loose) | Closed | Closed | - | |
| | Hisar | Adampur (Delivery) | Closed | Closed | - | |
| | | Bhiwani (Delivery) | 5050 | 5250 | -200 | |
| | Bhiwani | Siwani (Loose) | 5100 | 5150 | -50 | |
| Haryana | | Sirsa (Loose) | Closed | Closed | - | |
| | C | Dhabwali (Loose) | Closed | Closed | - | |
| | Sirsa | Dhabwali (Delivery) | Closed | Closed | - | |
| | | Ellanabad (Loose) | Closed | Closed | - | |
| | Fatehabad | Fatehabad (Loose) | NR | NR | - | |
| Gujarat | Banaskantha | Deesa (Loose) | NA | NA | - | |
| | Patan | Patan (Loose) | 4705 | 4560 | 145 | |
| | Rajkot | Rajkot (Loose) | 4845 | 4900 | -55 | |
| | Jamnagar | Dhrol (Loose) | NA | NA | - | |



Guar Daily Fundamental Report 26 Sept, 22

| Madhya Pradesh | Gwalior | Dabra (Loose) | NA | NA | - | | |
|----------------|-------------|---------------|--------|--------|------|--|--|
| Guar Gum | | | | | | | |
| Rajasthan | Jodhpur | Jodhpur | 10100 | 10100 | Unch | | |
| | Alwar | Alwar | 10000 | 10200 | -200 | | |
| | Hanumangarh | Nohar | NA | NA | - | | |
| Haryana | Bhiwani | Bhiwani | 9800 | 10100 | -300 | | |
| | | Sirsa | Closed | Closed | - | | |
| | Sirsa | Dhabwali | Closed | Closed | - | | |
| | | Ellanabad | Closed | Closed | - | | |
| | Fatehabad | Fatehabad | NR | NR | - | | |

| Guar Seed Arriva | als in Key Centers | | | | |
|------------------|--------------------|----------------|------------|---------------------|--------|
| Commodity | District | Centre | Arrivals (| Arrivals (Quintals) | |
| Guar Seed | District | | 24-Sep-22 | 23-Sep-22 | Change |
| | Jodhpur | Jodhpur | NA | 0 | - |
| | | Sri-Ganganagar | 200 | 200 | Unch |
| | Sri Conconacor | Rawla | NA | 12 | - |
| | Sri-Ganganagar | Gharsana | NA | 0 | - |
| | | Raisinghnagar | NA | 80 | - |
| | | Bikaner | 200 | 300 | -100 |
| | Dilaman | Nokha | 300 | 300 | Unch |
| Rajasthan | Bikaner | Khajuwala | 200 | 400 | -200 |
| | | Lunkaransar | 200 | 500 | -300 |
| | | Hanumangarh | 20 | 100 | -80 |
| | Hanumangarh | Nohar | NA | NA | - |
| | | Pilibanga | NA | NA | - |
| | Nagaur | Nagaur | NA | 50 | - |
| | Churu | Churu | 100 | 400 | -300 |
| | Alwar | Alwar | NA | 0 | - |
| | Hisar | Adampur | Closed | Closed | - |
| | Dhiwani | Bhiwani | NA | NA | - |
| Haryana | Bhiwani | Siwani | 200 | 400 | -200 |
| | | Sirsa | Closed | Closed | - |
| | Sirsa | Dhabwali | Closed | Closed | - |
| | | Ellanabad | Closed | Closed | - |
| | Fatehabad | Fatehabad | NR | NR | - |
| | Banaskantha | Deesa | NA | NA | - |
| Gujarat | Patan | Patan | 9 | 3 | 6 |
| | Rajkot | Rajkot | 225 | 125 | 100 |



Guar Daily Fundamental Report 26 Sept, 22

| | Jamnagar | Dhrol | NA | NA | - |
|------------------------------|----------|-------|------|-------|---|
| Madhya Pradesh | Gwalior | Dabra | NA | NA | - |
| Total Arrivals/Above Markets | | 1654 | 2870 | -1216 | |

Disclaimer

The information and opinions contained in the document have been compiled from sources believed to be reliable. The company does not warrant its accuracy, completeness and correctness. Use of data and information contained in this report is at your own risk. This document is not, and should not be construed as, an offer to sell or solicitation to buy any commodities. This document may not be reproduced, distributed or published, in whole or in part, by any recipient hereof for any purpose without prior permission from the Company. IASL and its affiliates and/or their officers, directors and employees may have positions in any commodities mentioned in this document (or in any related investment) and may from time to time add to or dispose of any such commodities (or investment). Please see the detailed disclaimer at http://www.agriwatch.com/Disclaimer.asp© 2022 Indian Agribusiness Systems Limited