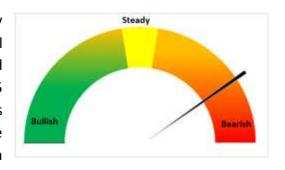


### **Today's Update**

Today, Guar seed Jodhpur delivery prices went marginally down by 0.9% at Rs. 4,883/Qtl as compared to previous day at Rs. 4,925/Qtl amid new crop arrivals. In other cash markets too Guar seed traded with weak bias. In Rajasthan, arrivals recorded at 6,000 qtl. Vs 4,425 qtl. the previous day. In Haryana, arrivals recorded at 1,750 qtl. Vs 2,350 qtl. the previous day. Jodhpur Guar seed delivery prices are expected to rebound and trade in the range of Rs.4,800-5,200/Qtl in near term amid higher production expectation.



As per the sources, the crop loss in the Hanumangarh and Sriganganagar regions is estimated to be about 40-50%.

The market made high in April'22 above 6800 and then corrected from there by almost more than 30% till the last week of August and made low near 4500 and since then rebounded by more than 15% to above 5100 over the last 16 trading days on non-conducive weather condition and expected yield loss in key guar growing districts of Rajasthan and Haryana. In the upcoming weeks or days weather conditions will set the tone of the further movement of the market.

### **Guar Split Exports**

India's Guar split exports increased in the month of Aug'2022 by 10% to 6,465 MT as compared to 5,882 MT previous month. However, the Guar split shipments up by 205% in Aug'22 compared to the same period last year. Out of the total exports, around 5,280 MT (81.7%) bought by China, 500 MT (7.7%) bought by USA.

| Countries   | Guar Split exported in MT | <b>Guar Split Export % Share</b> |
|-------------|---------------------------|----------------------------------|
| CHINA       | 5280                      | 81.7%                            |
| USA         | 500                       | 7.7%                             |
| SWITZERLAND | 360                       | 5.6%                             |
| NETHERLANDS | 300                       | 4.6%                             |
| MEXICO      | 25.2                      | 0.4%                             |
| Total       | 6465.2                    | 100%                             |



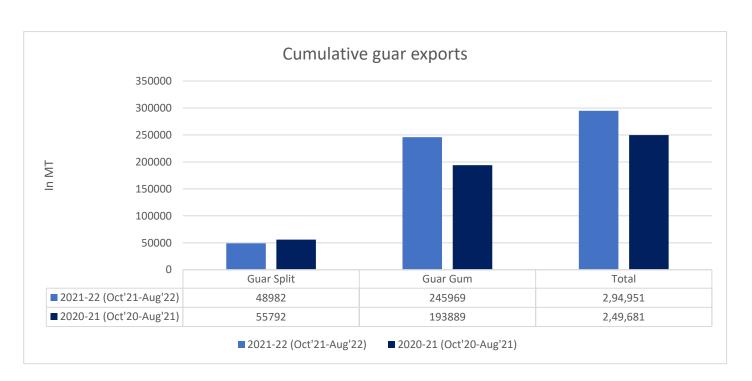
Guar Gum Exports: India's Guar gum exports decreased in the month of August 2022 by 2.39% to 21,963 MT compared to 22,501 MT during previous month. However, the gum shipments were up by 20.27% in August 2022 compared to the same period last year. Out of the total exported quantity, around 4,875 MT (23.66%) was bought by the US, Russia bought 5,196 MT (23.66%), China 1,476 MT (6.72%), and Germany 2,483 MT (11.31%). We expect Guar gum export in Sept'22 around 24,000-25,000 tonnes.

| Countries      | Guar gum exported in MT | Guar gum export % Share |
|----------------|-------------------------|-------------------------|
| RUSSIA         | 5196                    | 23.66%                  |
| USA            | 4875                    | 22.20%                  |
| GERMANY        | 2483                    | 11.31%                  |
| CHINA          | 1476                    | 6.72%                   |
| CANADA         | 768                     | 3.50%                   |
| ITALY          | 704                     | 3.20%                   |
| NETHERLANDS    | 689                     | 3.14%                   |
| FRANCE         | 475                     | 2.16%                   |
| INDONESIA      | 409                     | 1.86%                   |
| AUSTRALIA      | 399                     | 1.82%                   |
| BRAZIL         | 358                     | 1.63%                   |
| UNITED KINGDOM | 357                     | 1.62%                   |
| UAE            | 350                     | 1.59%                   |
| THAILAND       | 318                     | 1.45%                   |
| SOUTH KOREA    | 298                     | 1.36%                   |
| JAPAN          | 284                     | 1.29%                   |
| DENMARK        | 256                     | 1.17%                   |
| SOUTH AFRICA   | 251                     | 1.14%                   |
| OTHERS         | 2017                    | 9.18%                   |
| TOTAL          | 21963                   | 100%                    |

### **Total Cumulative Guar exports**

Oct-Aug'22 recorded up by 18% to 2.94 Lakh tonnes as compared to 2.49 Lakh tonnes previous year same period amid bullish crude oil prices and increase in oil rig count.

| Attributes | 2021-22 (Oct'21-Aug'22) | 2020-21 (Oct'20-Aug'21) | % Change |
|------------|-------------------------|-------------------------|----------|
| Guar Split | 48982                   | 55792                   | -12%     |
| Guar Gum   | 245969                  | 193889                  | 27%      |
| Total      | 294,951                 | 249,681                 | 18%      |





## **Crop Condition, Weather and sowing Updates**

As per the sources, there has been significant yield loss in Guar crop in the key districts of Haryana. The major factor behind yield loss is said to be anomalies in the temperature and sudden heat ahead of harvesting period.

| Haryana Districts | Cumulative Rainfall Departure (%) 1st June to 26th Sep '22 In Haryana Districts |  |  |  |
|-------------------|---|--|--|--|
| Bhiwani           | -14%  |  |  |  |
| Hisar             | 41%   |  |  |  |
| Sirsa             | 43%   |  |  |  |
| Haryana           | 9%  |  |  |  |

08 Oct, 22

As of 24th Aug '22, According to the Department of Agriculture, Rajasthan, Guar sowing is up by 50% at 30.79 Lakh hectare as compared to 20.48 Lakh hectare previous year same period. This season sowing area is high due to early rains and better returns.

In western Rajasthan, from 1st June to 26th Sep'2022 Cumulative rainfall recorded up by 58%. Higher acreage amid good rainfall kept Guar seed and gum prices under pressure. The prices have corrected by more than 20% since April due to forecast of normal rains and improved area under Guar seed.

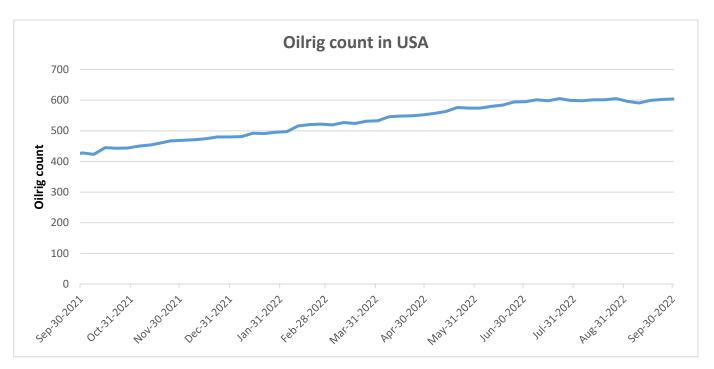
| Western Rajasthan Districts | Cumulative Rainfall Departure (%) 1st June to 26th Sep '22 In Western Rajasthan Districts |
|-----------------------------|---|
| Ganganagar                  | 96%   |
| Jaisalmer                   | 97%   |
| Bikaner                     | 78%   |
| Barmer AW AGRIWATCH         | 70%   |
| Jodhpur                     | 57%   |
| Jalor                       | 51%   |
| Churu                       | 51%   |
| Nagaur                      | 39%   |
| Hanumangarh                 | 25%   |
| Pali                        | 9%  |
| West Rajasthan              | 58%   |
| Rajasthan                   | 37%   |

| Guar seed sowing progress 2022-23   |       |         |         |  |  |  |  |
|---|-------|---------|---------|--|--|--|--|
| Area of Kharif-2021 During Progressive Area % change over State Corrosponding Period of Kharif 2022 previous year |       |         |         |  |  |  |  |
| Rajasthan (As on 24 Aug '22)  | 20.48 | 30.79   | 50%     |  |  |  |  |
| Gujarat (As on 26 Sep '22)  | 1.13  | 1.04    | -8%     |  |  |  |  |
| Source: State government  |       | Area in | Lakh Ha |  |  |  |  |



## Oil Rig count

As on 30<sup>th</sup> Sep '2022, as per data released by Baker Hughes, the number of oilrigs in USA increased by 3 from 599 in the previous week to 602 this week.



| NCDEX-FUTURES MARKET – Guar Seed |       |      |      |      |       |        |        |       |        |
|----------------------------------|-------|------|------|------|-------|--------|--------|-------|--------|
| Contract                         | % chg | Open | High | Low  | Close | Volume | Change | OI    | Change |
| Oct-22                           | -2.29 | 4854 | 4854 | 4729 | 4735  | 13360  | ▲ 4485 | 15795 | ▼-5945 |
| Nov-22                           | -2.12 | 4923 | 4923 | 4795 | 4804  | 24810  | ▲9930  | 35400 | ▲3465  |

| NCDEX-FUTURES MARKET- Guar Gum |       |      |      |      |       |        |        |       |        |
|--------------------------------|-------|------|------|------|-------|--------|--------|-------|--------|
| Contract                       | % chg | Open | High | Low  | Close | Volume | Change | OI    | Change |
| Oct-22                         | -2.22 | 9385 | 9385 | 9110 | 9129  | 6550   | ▲ 2485 | 11420 | ▼-3020 |
| Nov-22                         | -2.09 | 9455 | 9470 | 9228 | 9259  | 8985   | ▲ 1525 | 29555 | ▲ 2330 |



| Guar seed Stock Position: |           |            |           |  |  |  |
|---------------------------|-----------|------------|-----------|--|--|--|
| Ctanka                    | Demat     | In-Process | Total     |  |  |  |
| Stocks                    | 06-Oct-22 | 06-Oct-22  | 06-Oct-22 |  |  |  |
| Bikaner                   | 14115     | 40         | 14155     |  |  |  |
| Deesa                     | 10        | 0          | 10        |  |  |  |
| Sri Ganganagar            | 279       | 0          | 279       |  |  |  |
| Jodhpur                   | 288       | 0          | 288       |  |  |  |
| Nokha                     | 0         | 0          | 0         |  |  |  |

| Guar Gum Stock Position: |           |            |           |  |  |  |  |
|--------------------------|-----------|------------|-----------|--|--|--|--|
| Stocks                   | Demat     | In-Process | Total     |  |  |  |  |
| Stocks                   | 06-Oct-22 | 06-Oct-22  | 06-Oct-22 |  |  |  |  |
| Deesa                    | 0         | 0          | 0         |  |  |  |  |
| Bikaner                  | 3473      | 70         | 3543      |  |  |  |  |
| Jodhpur                  | 8899      | 10         | 8909      |  |  |  |  |
| Nokha                    | 1443      | 10         | 1453      |  |  |  |  |
| Sri Ganganagar           | 165       | 0          | 165       |  |  |  |  |

|           | 07-Oct-22   |      |
|-----------|-------------|------|
| Commodity | Rs. /75 kg. |      |
| Churi     | Jodhpur     | 2000 |
| Korma     | Jodhpur     | 3225 |



| Guar seed EDD: |           |           |           |           |           |
|----------------|-----------|-----------|-----------|-----------|-----------|
|                | 10-Oct-22 | 10-Nov-22 | 10-Dec-22 | 10-Jan-23 | 10-Feb-23 |
| Bikaner        | 0         | 2150      | 3102      | 5771      | 1886      |
| Deesa          | -         | -         | 10        | -         | -         |
| Sri Ganganagar | 85        | 119       | -         | 60        | -         |
| Jodhpur        | 0         | 288       | 30        | -         | -         |
| Nokha          | -         | -         | -         | -         | -         |

| Guar Gum EDD:  |           |           |           |           |           |  |  |
|----------------|-----------|-----------|-----------|-----------|-----------|--|--|
|                | 10-Oct-22 | 10-Nov-22 | 10-Dec-22 | 10-Jan-23 | 10-Feb-23 |  |  |
| Deesa          | -         | -         | -         | -         | -         |  |  |
| Bikaner        | 70        | 507       | 529       | 668       | 597       |  |  |
| Jodhpur        | 373       | 2543      | 452       | 2326      | 850       |  |  |
| Nokha          | 40        | 215       | 155       | 410       | 155       |  |  |
| Sri Ganganagar | -         | 10        | -         | 20        | 115       |  |  |

| Guar Seed Prices at Key Spot Markets: |                |                           |                 |          |        |  |
|---------------------------------------|----------------|---------------------------|-----------------|----------|--------|--|
| Commodity                             | District       | Contro                    | Prices (Rs/Qtl) |          | Chaman |  |
| Guar Seed                             |                | Centre                    | 7-Oct-22        | 6-Oct-22 | Change |  |
|                                       | Jodhpur        | Jodhpur (Loose)           | 4650            | 4690     | -40    |  |
|                                       |                | Jodhpur(Delivery)         | 4883            | 4925     | -42    |  |
|                                       | Sri-Ganganagar | Sri-Ganganagar(Loose)     | 4600            | 4600     | Unch   |  |
|                                       |                | Sri-Ganganagar (Delivery) | 4750            | 4750     | Unch   |  |
|                                       |                | Rawla (Loose)             | 4600            | 4590     | 10     |  |
| Rajasthan                             |                | Gharsana (Loose)          | 4620            | 4600     | 20     |  |
|                                       |                | Raisinghnagar (Loose)     | 4590            | 4650     | -60    |  |
|                                       |                | Bikaner (Loose)           | 4640            | 4625     | 15     |  |
|                                       | Bikaner        | Bikaner (Delivery)        | 4872            | 4856     | 16     |  |
|                                       | Dikaner        | Nokha(Loose)              | 4550            | 4650     | -100   |  |
|                                       |                | Nokha (Delivery)          | 4778            | 4883     | -105   |  |



|                |             | Khajuwala (Loose)      | 4550 | 4600 | -50  |
|----------------|-------------|------------------------|------|------|------|
|                |             | Khajuwala (Delivery)   | 4778 | 4830 | -53  |
|                |             | Lunkaransar (Loose)    | 4600 | 4650 | -50  |
|                |             | Hanumangarh (Loose)    | 4700 | 4680 | 20   |
|                |             | Hanumangarh (Delivery) | 4935 | 4914 | 21   |
|                | Hanumangarh | Nohar (Loose)          | NA   | -    | -    |
|                |             | Pilibanga (Loose)      | NA   | -    | -    |
|                | Nagaur      | Nagaur (Loose)         | 4670 | 4680 | -10  |
|                | Churu       | Churu (Delivery)       | 4800 | 4850 | -50  |
|                | Alwar       | Alwar (Loose)          | 4300 | 4400 | -100 |
|                | Hisar       | Adampur (Loose)        | 4700 | 4670 | 30   |
|                | пізаг       | Adampur (Delivery)     | 4935 | 4904 | 32   |
|                | Bhiwani     | Bhiwani (Delivery)     | 4800 | 4800 | Unch |
|                |             | Siwani (Loose)         | 4800 | 4875 | -75  |
| Haryana        | Sirsa       | Sirsa (Loose)          | 4625 | 4500 | 125  |
|                |             | Dhabwali (Loose)       | 4675 | 4550 | 125  |
|                |             | Dhabwali (Delivery)    | 4675 | 4550 | 125  |
|                |             | Ellanabad (Loose)      | NA   | 4560 | -    |
|                | Fatehabad   | Fatehabad (Loose)      | NA   | -    | -    |
|                | Banaskantha | Deesa (Loose)          | NA   | -    | -    |
| Cuiomot        | Patan       | Patan (Loose)          | NA   | 4655 | -    |
| Gujarat        | Rajkot      | Rajkot (Loose)         | 4725 | 4750 | -25  |
|                | Jamnagar    | Dhrol (Loose)          | NA   | -    | -    |
| Madhya Pradesh | Gwalior     | Dabra (Loose)          | NA   | -    | -    |
| Guar Gum       |             |                        |      |      |      |
|                | Jodhpur     | Jodhpur                | 9400 | 9400 | Unch |
| Rajasthan      | Alwar       | Alwar                  | 9400 | 9500 | -100 |
|                | Hanumangarh | Nohar                  | NA   | -    | -    |
|                | Bhiwani     | Bhiwani                | 9400 | 9500 | -100 |
|                | Sirsa       | Sirsa                  | 9400 | 9400 | Unch |
| Haryana        |             | Dhabwali               | 9400 | 9400 | Unch |
|                |             | Ellanabad              | NA   | -    | -    |
|                | Fatehabad   | Fatehabad              | NA   | -    | -    |

| Guar Seed Arrivals in Key Centers |                |                |                     |          |        |  |
|-----------------------------------|----------------|----------------|---------------------|----------|--------|--|
| Commodity                         | District       | Contro         | Arrivals (Quintals) |          | Chausa |  |
| Guar Seed                         | District       | Centre         | 7-Oct-22            | 6-Oct-22 | Change |  |
| Rajasthan                         | Jodhpur        | Jodhpur        | NA                  | 0        | -      |  |
|                                   | Sri-Ganganagar | Sri-Ganganagar | 2000                | 500      | 1500   |  |



|                              |                  | Rawla         | 200     | 175  | 25                                       |
|------------------------------|------------------|---------------|---------|------|--|
|                              |                  | Gharsana      | 200     | 100  | 100                                      |
|                              |                  | Raisinghnagar | 500     | 200  | 300                                      |
|                              |                  | Bikaner       | 300     | 300  | Unch                                     |
|                              | Dil              | Nokha         | 500     | 500  | Unch                                     |
|                              | Bikaner          | Khajuwala     | 200     | 150  | 50                                       |
|                              |                  | Lunkaransar   | 300     | 200  | 100                                      |
|                              |                  | Hanumangarh   | 500 800 | -300 |  |
|                              | Hanumangarh      | Nohar         | NA 0    | -    |  |
|                              |                  | Pilibanga     | NA      | 0    | 300<br>Unch<br>Unch<br>50<br>100<br>-300 |
|                              | Nagaur           | Nagaur        | 1000    | 1000 | Unch                                     |
|                              | Churu            | Churu         | 300     | 500  | -200                                     |
|                              | Alwar            | Alwar         | NA      | 0    | -  |
|                              | Hisar            | Adampur       | 800     | 1200 | -400                                     |
|                              | Dhi              | Bhiwani       | NA      | 0    | -  |
|                              | Bhiwani<br>Sirsa | Siwani        | 200     | 400  | -200                                     |
| Haryana                      |                  | Sirsa         | 750     | 750  | Unch                                     |
|                              |                  | Dhabwali      | NA      | 0    | -  |
|                              |                  | Ellanabad     | NA      | 525  | -  |
|                              | Fatehabad        | Fatehabad     | NA      | 0    | -  |
|                              | Banaskantha      | Deesa         | NA      | 0    | -  |
| Guiarat                      | Patan            | Patan         | NA      | 1    | -  |
| Gujarat                      | Rajkot           | Rajkot        | 50      | 70   | -20                                      |
|                              | Jamnagar         | Dhrol         | NA      | 0    | -  |
| Madhya Pradesh               | Gwalior          | Dabra         | NA      | 0    | -  |
| Total Arrivals/Above Markets |                  |               | 7800    | 7371 | 429                                      |

#### Disclaimer

The information and opinions contained in the document have been compiled from sources believed to be reliable. The company does not warrant its accuracy, completeness and correctness. Use of data and information contained in this report is at your own risk. This document is not, and should not be construed as, an offer to sell or solicitation to buy any commodities. This document may not be reproduced, distributed or published, in whole or in part, by any recipient hereof for any purpose without prior permission from the Company. IASL and its affiliates and/or their officers, directors and employees may have positions in any commodities mentioned in this document (or in any related investment) and may from time to time add to or dispose of any such commodities (or investment). Please see the detailed disclaimer at http://www.agriwatch.com/Disclaimer.asp© 2022 Indian Agribusiness Systems Limited