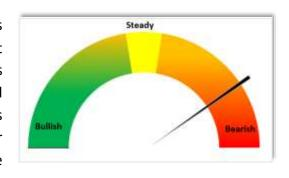


Today's Update

Today, Guar seed Jodhpur delivery prices extended previous day gains and went up by 3.7% at Rs. 4,988/Qtl as compared to previous day at Rs. 4,809/Qtl amid rebound in crude oil prices. In other cash markets Guar seed traded with mixed bias. In Rajasthan, the arrivals recorded up at 11,850 qtl. Vs 6,250 qtl. the previous day. In Haryana, arrivals went down to 900 qtl. Vs 1,400 qtl. the previous day. Jodhpur Guar seed delivery prices are expected to rebound and trade in the range of Rs.4,800-5,200/Qtl in near term amid new crop arrivals.



As per the sources, the crop loss in the Hanumangarh and Sriganganagar regions is estimated to be about 40-50%.

Gujarat state government has released the First advance estimate of area, production and yield for the year 2022-23 for all the major crops. For guar, area estimated at 95,000 ha, yield estimated at 636 kg/ Ha and production estimated at 60,000 tonnes.

Guar Split Exports

India's Guar split exports increased in the month of Aug'2022 by 10% to 6,465 MT as compared to 5,882 MT previous month. However, the Guar split shipments up by 205% in Aug'22 compared to the same period last year. Out of the total exports, around 5,280 MT (81.7%) bought by China, 500 MT (7.7%) bought by USA.

Countries	Guar Split exported in MT	Guar Split Export % Share
CHINA	5280	81.7%
USA	500	7.7%
SWITZERLAND	360	5.6%
NETHERLANDS	300	4.6%
MEXICO	25.2	0.4%
Total	6465.2	100%



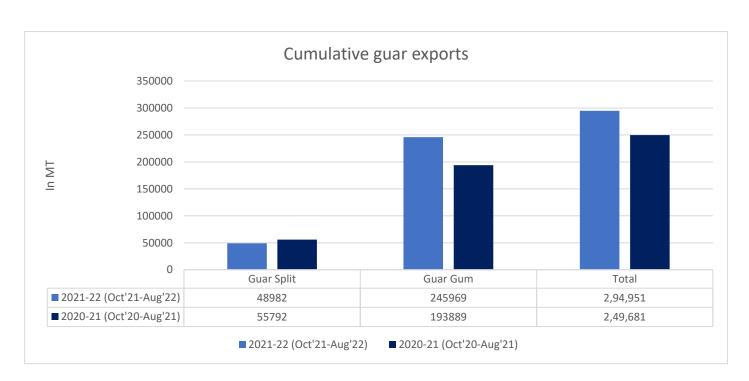
Guar Gum Exports: India's Guar gum exports decreased in the month of August 2022 by 2.39% to 21,963 MT compared to 22,501 MT during previous month. However, the gum shipments were up by 20.27% in August 2022 compared to the same period last year. Out of the total exported quantity, around 4,875 MT (23.66%) was bought by the US, Russia bought 5,196 MT (23.66%), China 1,476 MT (6.72%), and Germany 2,483 MT (11.31%). We expect Guar gum export in Sept'22 around 24,000-25,000 tonnes.

Countries	Guar gum exported in MT	Guar gum export % Share
RUSSIA	5196	23.66%
USA	4875	22.20%
GERMANY	2483	11.31%
CHINA	1476	6.72%
CANADA	768	3.50%
ITALY	704	3.20%
NETHERLANDS	689	3.14%
FRANCE	475	2.16%
INDONESIA	409	1.86%
AUSTRALIA	399	1.82%
BRAZIL	358	1.63%
UNITED KINGDOM	357	1.62%
UAE	350	1.59%
THAILAND	318	1.45%
SOUTH KOREA	298	1.36%
JAPAN	284	1.29%
DENMARK	256	1.17%
SOUTH AFRICA	251	1.14%
OTHERS	2017	9.18%
TOTAL	21963	100%

Total Cumulative Guar exports

Oct-Aug'22 recorded up by 18% to 2.94 Lakh tonnes as compared to 2.49 Lakh tonnes previous year same period amid bullish crude oil prices and increase in oil rig count.

Attributes	2021-22 (Oct'21-Aug'22)	2020-21 (Oct'20-Aug'21)	% Change
Guar Split	48982	55792	-12%
Guar Gum	245969	193889	27%
Total	294,951	249,681	18%



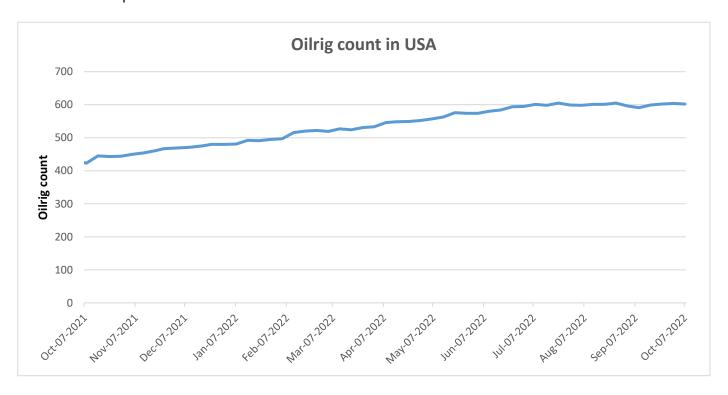
Sowing Updates

As of 24th Aug '22, According to the Department of Agriculture, Rajasthan, Guar sowing is up by 50% at 30.79 Lakh hectare as compared to 20.48 Lakh hectare previous year same period. This season sowing area is high due to early rains and better returns.

1	Guar seed sowing progres	s 2022-23	
State		Progressive Area of Kharif 2022	% change over previous year
Rajasthan (As on 24 Aug '22)	20.48	30.79	50%
Gujarat (As on 26 Sep '22)	1.13	1.04	-8%
Source: State government		Area in	Lakh Ha

Oil Rig count

As on 30th Sep '2022, as per data released by Baker Hughes, the number of oilrigs in USA increased by 3 from 599 in the previous week to 602 this week.





NCDEX-FUTU	RES MARK	KET – Guai	Seed						
Contract	% chg	Open	High	Low	Close	Volume	Change	OI	Change
Oct-22	+0.96	4695	4781	4648	4740	6870	▼-6665	6800	▼-2640
Nov-22	+0.97	4743	4850	4715	4806	25440	▼-2745	41610	▲ 2880

NCDEX-FUT	NCDEX-FUTURES MARKET- Guar Gum								
Contract	% chg	Open	High	Low	Close	Volume	Change	OI	Change
Oct-22	+1.91	9120	9378	9002	9241	4150	▼-2580	5800	▼-2345
Nov-22	+1.73	9195	9482	9110	9355	11620	▼-980	35325	▲ 3045

Guar seed Stock Position:	Guar seed Stock Position:						
Stocks	Demat	In-Process	Total				
	10-Oct-22	10-Oct-22	10-Oct-22				
Bikaner	14074	0	14074				
Deesa	10	0	10				
Sri Ganganagar	279	35	314				
Jodhpur	288	0	288				
Nokha	0	0	0				

Guar Gum Stock Position:						
Stocks	Demat	In-Process	Total			
	10-Oct-22	10-Oct-22	10-Oct-22			
Deesa	0	0	0			
Bikaner	3623	667	4290			
Jodhpur	8476	30	8506			
Nokha	1413	10	1423			
Sri Ganganagar	165	0	165			



	Churi and Korma Prices:		
Commodity	Centre	Rs. /75 kg.	
Churi	Jodhpur	1900	
Korma	Jodhpur	3000	

Guar seed EDD:								
	10-Oct-22	10-Nov-22	10-Dec-22	10-Jan-23	10-Feb-23			
Bikaner	0	2150	3102	5771	1886			
Deesa	-	-	10	-	-			
Sri Ganganagar	85	119	-	60	-			
Jodhpur	0	288	30	-	-			
Nokha	-	-	-	-	-			

Guar Gum EDD:	Guar Gum EDD:							
	10-Oct-22	10-Nov-22	10-Dec-22	10-Jan-23	10-Feb-23			
Deesa	-	-	-	-	-			
Bikaner	70	507	529	668	597			
Jodhpur	373	2543	452	2326	850			
Nokha	40	215	155	410	155			
Sri Ganganagar	-	10	-	20	115			



Commodity	District	Centre	Prices (Prices (Rs/Qtl)		
Guar Seed	District	Centre	11-Oct-22	1-Oct-22 10-Oct-22		
	I a alla sa con	Jodhpur (Loose)	4750	4580	170	
	Jodhpur	Jodhpur(Delivery)	4988	4809	179	
		Sri-Ganganagar(Loose)	4500	4550	-50	
		Sri-Ganganagar (Delivery)	4650	4700	-50	
	Sri-Ganganagar	Rawla (Loose)	4550	4550	Unch	
		Gharsana (Loose)	4550	4550	Unch	
Rajasthan		Raisinghnagar (Loose)	4500	4520	-20	
		Bikaner (Loose)	4550	4575	-25	
		Bikaner (Delivery)	4778	4804	-26	
		Nokha(Loose)	4500	4450	50	
Rajasthan	Bikaner	Nokha (Delivery)	4725	4673	53	
		Khajuwala (Loose)	4600	NR	-	
		Khajuwala (Delivery)	4830	NR	-	
		Lunkaransar (Loose)	4575	4600	-25	
		Hanumangarh (Loose)	4500	4550	-50	
		Hanumangarh (Delivery)	4725	4778	-53	
	Hanumangarh	Nohar (Loose)	NA	-	-	
		Pilibanga (Loose)	NA	-	-	
	Nagaur	Nagaur (Loose)	4500	4550	-50	
	Churu	Churu (Delivery)	4700	4800	-100	
	Alwar	Alwar (Loose)	4300	4200	100	
	Hisan	Adampur (Loose)	4500	4650	-150	
Haryana	Hisar	Adampur (Delivery)	4725	4883	-158	
	Dhiwani	Bhiwani (Delivery)	4700	4750	-50	
	Bhiwani	Siwani (Loose)	4750	4700	50	
Haryana		Sirsa (Loose)	4360	4500	-140	
	Sirsa	Dhabwali (Loose)	4400	4510	-110	
	Sirsa	Dhabwali (Delivery)	4620	4736	-116	
		Ellanabad (Loose)	NA	-	-	
	Fatehabad	Fatehabad (Loose)	NA	-	-	
	Banaskantha	Deesa (Loose)	NA	-	-	
Cuianat	Patan	Patan (Loose)	NA	-	-	
Gujarat	Rajkot	Rajkot (Loose)	NA	5000	-	
	Jamnagar	Dhrol (Loose)	NA	-	-	
Madhya Pradesh	Gwalior	Dabra (Loose)	NA	-	-	



Rajasthan	Jodhpur	Jodhpur	9300	9300	Unch
	Alwar	Alwar	9400	9300	100
	Hanumangarh	Nohar	NA	-	-
Haryana	Bhiwani	Bhiwani	9400	9400	Unch
	Sirsa	Sirsa	9200	9500	-300
		Dhabwali	9200	9500	-300
		Ellanabad	NA	-	-
	Fatehabad	Fatehabad	NA	-	-

Guar Seed Arrival	s in Key Centers				
Commodity	District	Centre	Arrivals (Arrivals (Quintals)	
Guar Seed	uar Seed	Centre	11-Oct-22	10-Oct-22	Change
Rajasthan	Jodhpur	Jodhpur	NA	0	-
		Sri-Ganganagar	1500	1500	Unch
	Sri-Ganganagar	Rawla	300	250	50
	311-Ganganagai	Gharsana	500	200	300
		Raisinghnagar	1700	1500	200
		Bikaner	2000	200	1800
	Bikaner	Nokha	1200	1200	Unch
	Dikaner	Khajuwala	150	NR	-
		Lunkaransar	1500	500	1000
		Hanumangarh	1500	600	900
	Hanumangarh	Nohar	NA	0	-
		Pilibanga	NA	0	-
	Nagaur	Nagaur	1500	300	1200
	Churu	Churu	NA	0	-
	Alwar	Alwar	NA	0	-
Haryana	Hisar	Adampur	500	700	-200
	Bhiwani	Bhiwani	NA	0	-
	Diliwani	Siwani	200	200	Unch
		Sirsa	200	500	-300
	Sirsa	Dhabwali	NA	NA	-
		Ellanabad	NA	0	-
	Fatehabad	Fatehabad	NA	0	-
Gujarat	Banaskantha	Deesa	NA	0	-
	Patan	Patan	NA	0	-
	Rajkot	Rajkot	NA	129	-
	Jamnagar	Dhrol	NA	0	-



Madhya Pradesh	Gwalior	Dabra	NA	0	-
Total Arrivals/Above Markets		12750	7779	4971	

Disclaimer

The information and opinions contained in the document have been compiled from sources believed to be reliable. The company does not warrant its accuracy, completeness and correctness. Use of data and information contained in this report is at your own risk. This document is not, and should not be construed as, an offer to sell or solicitation to buy any commodities. This document may not be reproduced, distributed or published, in whole or in part, by any recipient hereof for any purpose without prior permission from the Company. IASL and its affiliates and/or their officers, directors and employees may have positions in any commodities mentioned in this document (or in any related investment) and may from time to time add to or dispose of any such commodities (or investment). Please see the detailed disclaimer at http://www.agriwatch.com/Disclaimer.asp© 2022 Indian Agribusiness Systems Limited