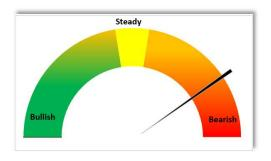


Today's Update

Today, Guar seed Jodhpur delivery prices extended previous day gains and went up by 3.3% at Rs. 4,988/Qtl as compared to previous day at Rs. 4,830/Qtl amid rebound in crude oil prices. In other cash markets Guar seed traded with mixed bias. In Rajasthan, the arrivals recorded up at 11,300 qtl. Vs 10,700 qtl. the previous day. In Haryana also, arrivals went up to 2,377 qtl. Vs 1,350 qtl. the previous day. Jodhpur Guar seed delivery prices are expected to rebound and trade in the range of Rs.4,600-4,900/Qtl in near term amid new crop arrivals.



As per the sources, the crop loss in the Hanumangarh and Sriganganagar regions is estimated to be about 40-50%.

Gujarat state government has released the First advance estimate of area, production and yield for the year 2022-23 for all the major crops. For guar, area estimated at 95,000 ha, yield estimated at 636 kg/ Ha and production estimated at 60,000 tonnes.

Guar Split Exports

India's Guar split exports increased in the month of Aug'2022 by 10% to 6,465 MT as compared to 5,882 MT previous month. However, the Guar split shipments up by 205% in Aug'22 compared to the same period last year. Out of the total exports, around 5,280 MT (81.7%) bought by China, 500 MT (7.7%) bought by USA.

Countries	Guar Split exported in MT	Guar Split Export % Share
CHINA	5280	81.7%
USA	500	7.7%
SWITZERLAND	360	5.6%
NETHERLANDS	300	4.6%
MEXICO	25.2	0.4%
Total	6465.2	100%



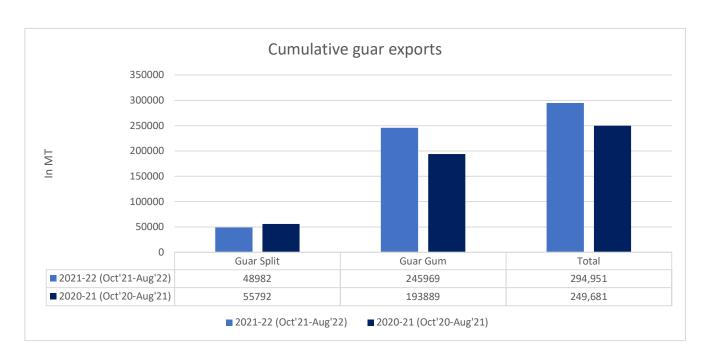
Guar Gum Exports: India's Guar gum exports decreased in the month of August 2022 by 2.39% to 21,963 MT compared to 22,501 MT during previous month. However, the gum shipments were up by 20.27% in August 2022 compared to the same period last year. Out of the total exported quantity, around 4,875 MT (23.66%) was bought by the US, Russia bought 5,196 MT (23.66%), China 1,476 MT (6.72%), and Germany 2,483 MT (11.31%). We expect Guar gum export in Sept'22 around 24,000-25,000 tonnes.

Countries	Guar gur	m exported in MT	Guar gum exp	ort % Share
RUSSIA		5196		23.66%
USA		4875		22.20%
GERMANY		2483		11.31%
CHINA		1476		6.72%
CANADA		768		3.50%
ITALY		704		3.20%
NETHERLANDS		689		3.14%
FRANCE		475		2.16%
INDONESIA		409		1.86%
AUSTRALIA		399		1.82%
BRAZIL		358		1.63%
UNITED KINGDOM		357		1.62%
UAE		350		1.59%
THAILAND		318		1.45%
SOUTH KOREA		298		1.36%
JAPAN		284		1.29%
DENMARK		256		1.17%
SOUTH AFRICA		251		1.14%
OTHERS		2017		9.18%
TOTAL		21963		100%

Total Cumulative Guar exports

Oct-Aug'22 recorded up by 18% to 2.94 Lakh tonnes as compared to 2.49 Lakh tonnes previous year same period amid bullish crude oil prices and increase in oil rig count.

Attributes	2021-22 (Oct'21-Aug'22)		2020-	21 (Oct'20-Aug'21)	% Change		
Guar Split		48982		55792		-12%	
Guar Gum		245969		193889		27%	
Total		294,951		249,681		18%	



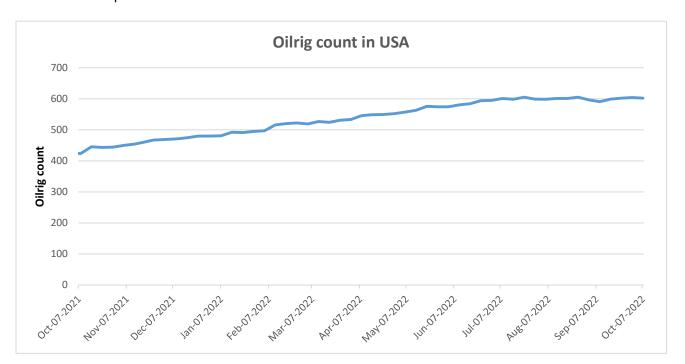
Sowing Updates

As of 24th Aug '22, According to the Department of Agriculture, Rajasthan, Guar sowing is up by 50% at 30.79 Lakh hectare as compared to 20.48 Lakh hectare previous year same period. This season sowing area is high due to early rains and better returns.

Guar seed sowing progress 2022-23							
	Area of Kharif-2021 During Progressive Area % change over						
State	Corrosponding Period	of Kharif 2022	previous year				
Rajasthan (As on 24 Aug '22)	20.48	30.79	50%				
Gujarat (As on 26 Sep '22)	1.13	1.04	-8%				
Source: State government	Area in Lakh Ha						

Oil Rig count

As on 30th Sep '2022, as per data released by Baker Hughes, the number of oilrigs in USA increased by 3 from 599 in the previous week to 602 this week.





NCDEX-FUTU	NCDEX-FUTURES MARKET – Guar Seed								
Contract	% chg	Open	High	Low	Close	Volume	Change	OI	Change
Oct-22	-	-	-	-	-	-	-	-	-
Nov-22	-	-	-	-	-	-	-	-	-

NCDEX-FUTURES MARKET- Guar Gum									
Contract	% chg	Open	High	Low	Close	Volume	Change	OI	Change
Oct-22	-	-	-	-	-	-	-	-	-
Nov-22	-	-	-	-	-	-	-	-	-

Guar seed Stock Position:							
	Demat	In-Process	Total				
Stocks	14-Oct-22	14-Oct-22	14-Oct-22				
Bikaner	13324	0	13324				
Deesa	10	0	10				
Sri Ganganagar	229	0	229				
Jodhpur	288	0	288				
Nokha	0	0	0				

Guar Gum Stock Position:						
Stocks	Demat	In-Process	Total			
	14-Oct-22	14-Oct-22	14-Oct-22			
Deesa	0	0	0			
Bikaner	3622	0	3622			
Jodhpur	7383	89	7472			
Nokha	1273	0	1273			
Sri Ganganagar	165	0	165			

	15-Oct-22	
Commodity	Centre	Rs. /75 kg.
Churi	Jodhpur	1900
Korma	Jodhpur	3000

Guar seed EDD:								
	10-Oct-22	10-Nov-22	10-Dec-22	10-Jan-23	10-Feb-23			
Bikaner	-	1498	3082	5741	1866			
Deesa	-	-	10	-	-			
Sri Ganganagar	0	119	-	60	-			
Jodhpur	0	288	30	-	-			
Nokha	-	-	-	-	-			

Guar Gum EDD:								
	10-Oct-22	10-Nov-22	10-Dec-22	10-Jan-23	10-Feb-23			
Deesa	-	-	-	-	-			
Bikaner	-	507	529	668	597			
Jodhpur	-	1371	452	2326	850			
Nokha	-	75	155	410	155			
Sri Ganganagar	-	10	-	20	115			



Guar Seed Prices at Key Spot Markets:

Commodity			Prices ((Rs/QtI)	
Guar Seed	District	Centre	15-Oct-22	14-Oct-22	Change
	1 - 10	Jodhpur (Loose)	4750	4600	150
	Jodhpur	Jodhpur(Delivery)	4988	4830	158
		Sri-Ganganagar(Loose)	4550	4600	-50
		Sri-Ganganagar (Delivery)	4700	4750	-50
	Sri-Ganganagar	Rawla (Loose)	4550	4535	15
		Gharsana (Loose)	4540	4550	-10
		Raisinghnagar (Loose)	4450	4550	-100
		Bikaner (Loose)	4550	4500	50
		Bikaner (Delivery)	4778	4725	53
		Nokha(Loose)	4550	4650	-100
Rajasthan	Bikaner	Nokha (Delivery)	4778	4883	-105
		Khajuwala (Loose)	4500	4500	Unch
		Khajuwala (Delivery)	4725	4725	Unch
		Lunkaransar (Loose)	4550	4600	-50
		Hanumangarh (Loose)	4500	4500	Unch
		Hanumangarh (Delivery)	4725	4725	Unch
	Hanumangarh	Nohar (Loose)	NA	0	-
		Pilibanga (Loose)	NA	4470	-
	Nagaur	Nagaur (Loose)	4530	4600	-70
	Churu	Churu (Delivery)	4600	4700	-100
	Alwar	Alwar (Loose)	4300	4300	Unch
	Hisar	Adampur (Loose)	4500	4400	100
	Hisar	Adampur (Delivery)	4725	4620	105
	Phiwani	Bhiwani (Delivery)	4700	4700	Unch
	Bhiwani	Siwani (Loose)	4750	4750	Unch
Haryana		Sirsa (Loose)	4400	4500	-100
	Since	Dhabwali (Loose)	4450	4550	-100
	Sirsa	Dhabwali (Delivery)	4673	4778	-105
		Ellanabad (Loose)	4490	NA	-
	Fatehabad	Fatehabad (Loose)	4500	NA	-
Gujarat	Banaskantha	Deesa (Loose)	NA	0	-
	Patan	Patan (Loose)	4305	0	-
	Rajkot	Rajkot (Loose)	4565	4600	-35
	Jamnagar	Dhrol (Loose)	NA	4450	-



Madhya Pradesh	Gwalior	Dabra (Loose)	NA	0	-				
Guar Gum									
Rajasthan	Jodhpur	Jodhpur	9300	9350	-50				
	Alwar	Alwar	9300	9400	-100				
	Hanumangarh	Nohar	NA	0	-				
Haryana	Bhiwani	Bhiwani	9500	9300	200				
	Sirsa	Sirsa	9200	9300	-100				
		Dhabwali	9200	9300	-100				
		Ellanabad	9350	NA	-				
	Fatehabad	Fatehabad	9350	NA	-				

Guar Seed Arriva	ls in Key Centers				
Commodity	District	Centre	Arrivals (Arrivals (Quintals)	
Guar Seed	District		15-Oct-22	14-Oct-22	Change
Rajasthan	Jodhpur	Jodhpur	NA	0	-
		Sri-Ganganagar	1500	1500	Unch
	Sri Ganganagar	Rawla	500	300	200
	Sri-Ganganagar	Gharsana	500	400	100
		Raisinghnagar	1000	1000	Unch
		Bikaner	1500	2000	-500
	Bikaner	Nokha	1500	1500	Unch
	Bikaner	Khajuwala	250	200	50
		Lunkaransar	800	700	100
		Hanumangarh	500	600	-100
	Hanumangarh	Nohar	NA	0	-
		Pilibanga	NA	632	-
	Nagaur	Nagaur	2250	1500	750
	Churu	Churu	1000	1000	Unch
	Alwar	Alwar	NA	0	-
Haryana	Hisar	Adampur	700	600	100
	Bhiwani	Bhiwani	NA	0	-
	Bniwani	Siwani	500	500	Unch
		Sirsa	600	250	350
	Sirsa	Dhabwali	NA	0	-
		Ellanabad	527	NA	-
	Fatehabad	Fatehabad	50	NA	-
Gujarat	Banaskantha	Deesa	NA	0	-
	Patan	Patan	5	0	5
	Rajkot	Rajkot	150	200	-50



	Jamnagar	Dhrol	NA	1	-
Madhya Pradesh	Gwalior	Dabra	NA	0	-
Total Arrivals/Above Markets		13832	12883	949	

Disclaimer

The information and opinions contained in the document have been compiled from sources believed to be reliable. The company does not warrant its accuracy, completeness and correctness. Use of data and information contained in this report is at your own risk. This document is not, and should not be construed as, an offer to sell or solicitation to buy any commodities. This document may not be reproduced, distributed or published, in whole or in part, by any recipient hereof for any purpose without prior permission from the Company. IASL and its affiliates and/or their officers, directors and employees may have positions in any commodities mentioned in this document (or in any related investment) and may from time to time add to or dispose of any such commodities (or investment). Please see the detailed disclaimer at http://www.agriwatch.com/Disclaimer.asp© 2022 Indian Agribusiness Systems Limited