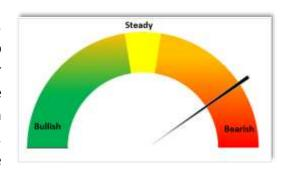


### **Today's Update**

Today, Guar seed Jodhpur delivery prices went up by 1.7% at Rs. 4,751/Qtl as compared to previous day at Rs. 4,673/Qtl amid new crop arrivals and good demand at current levels from stockiest. In other cash markets Guar seed traded with mixed bias. In Rajasthan, the arrivals recorded low at 12,400 qtl. Vs 14,150 qtl. the previous day. In Haryana, arrivals went up to 2,525 qtl. Vs 2,058 qtl. the previous day. Jodhpur Guar seed delivery prices are expected to trade in the range of Rs.4,800-5,200/Qtl in near term amid new crop arrivals.



As per the sources, the crop loss in the Hanumangarh and Sriganganagar regions is estimated to be about 40-50%.

Gujarat state government has released the First advance estimate of area, production and yield for the year 2022-23 for all the major crops. For guar, area estimated at 95,000 ha, yield estimated at 636 kg/ Ha and production estimated at 60,000 tonnes.

#### **Guar Split Exports**

India's Guar split exports increased in the month of Aug'2022 by 10% to 6,465 MT as compared to 5,882 MT previous month. However, the Guar split shipments up by 205% in Aug'22 compared to the same period last year. Out of the total exports, around 5,280 MT (81.7%) bought by China, 500 MT (7.7%) bought by USA.

Countries	Guar Split exported in MT	Guar Split Export % Share
CHINA	5280	81.7%
USA	500	7.7%
SWITZERLAND	360	5.6%
NETHERLANDS	300	4.6%
MEXICO	25.2	0.4%
Total	6465.2	100%



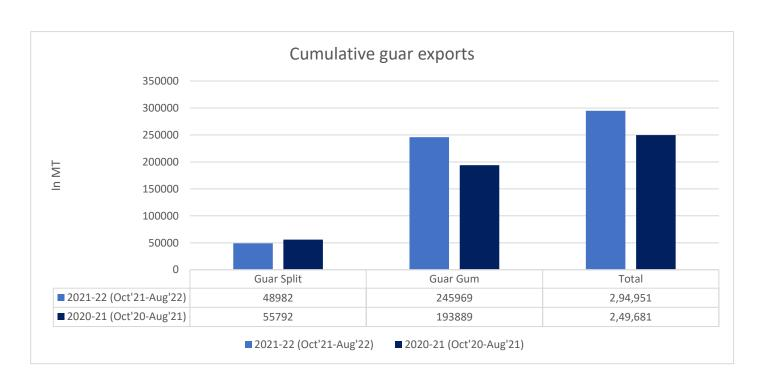
Guar Gum Exports: India's Guar gum exports decreased in the month of August 2022 by 2.39% to 21,963 MT compared to 22,501 MT during previous month. However, the gum shipments were up by 20.27% in August 2022 compared to the same period last year. Out of the total exported quantity, around 4,875 MT (23.66%) was bought by the US, Russia bought 5,196 MT (23.66%), China 1,476 MT (6.72%), and Germany 2,483 MT (11.31%). We expect Guar gum export in Sept'22 around 24,000-25,000 tonnes.

Countries	Guar gum exported in MT	Guar gum export % Share
RUSSIA	5196	23.66%
USA	4875	22.20%
GERMANY	2483	11.31%
CHINA	1476	6.72%
CANADA	768	3.50%
ITALY	704	3.20%
NETHERLANDS	689	3.14%
FRANCE	475	2.16%
INDONESIA	409	1.86%
AUSTRALIA	399	1.82%
BRAZIL	358	1.63%
UNITED KINGDOM	357	1.62%
UAE	350	1.59%
THAILAND	318	1.45%
SOUTH KOREA	298	1.36%
JAPAN	284	1.29%
DENMARK	256	1.17%
SOUTH AFRICA	251	1.14%
OTHERS	2017	9.18%
TOTAL	21963	100%

### **Total Cumulative Guar exports**

Oct-Aug'22 recorded up by 18% to 2.94 Lakh tonnes as compared to 2.49 Lakh tonnes previous year same period amid bullish crude oil prices and increase in oil rig count.

Attributes	2021-22 (Oct'21-Aug'22)	2020-21 (Oct'20-Aug'21)	% Change
Guar Split	48982	55792	-12%
Guar Gum	245969	193889	27%
Total	294,951	249,681	18%





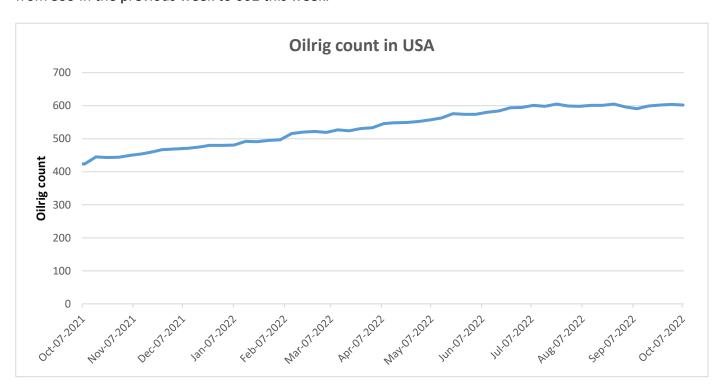
### **Sowing Updates**

As of 24th Aug '22, According to the Department of Agriculture, Rajasthan, Guar sowing is up by 50% at 30.79 Lakh hectare as compared to 20.48 Lakh hectare previous year same period. This season sowing area is high due to early rains and better returns.

1	Guar seed sowing progres	s 2022-23	
State		Progressive Area of Kharif 2022	% change over previous year
Rajasthan (As on 24 Aug '22)	20.48	30.79	50%
Gujarat (As on 26 Sep '22)	1.13	1.04	-8%
Source: State government		Area in	Lakh Ha

### Oil Rig count

As on 30<sup>th</sup> Sep '2022, as per data released by Baker Hughes, the number of oilrigs in USA increased by 3 from 599 in the previous week to 602 this week.





NCDEX-FUTU	RES MARI	KET – Guai	r Seed						
Contract	% chg	Open	High	Low	Close	Volume	Change	OI	Change
Nov-22	-0.64	4669	4682	4615	4637	10335	▼-1375	44140	<b>▲</b> 75
Dec-22	-0.66	4721	4736	4680	4701	1810	▲1225	4005	▲ 1830

NCDEX-FUT	URES MAF	RKET- Guar	Gum						
Contract	% chg	Open	High	Low	Close	Volume	Change	Ol	Change
Nov-22	-0.71	9195	9202	9025	9094	5355	▲ 980	36215	▼-1885
Dec-22	-0.79	9277	9305	9151	9208	1210	▲ 585	3730	▲ 2660

Guar seed Stock Position:						
Ota also	Demat	In-Process	Total			
Stocks	20-Oct-22	20-Oct-22	20-Oct-22			
Bikaner	11625	337	11962			
Deesa	10	0	10			
Sri Ganganagar	229	34	263			
Jodhpur	288	0	288			
Nokha	0	0	0			

Guar Gum Stock Position:					
Stocks	Demat	In-Process	Total		
	20-Oct-22	20-Oct-22	20-Oct-22		
Deesa	0	0	0		
Bikaner	3115	20	3135		
Jodhpur	7373	50	7423		
Nokha	1209	0	1209		
Sri Ganganagar	165	0	165		

	Churi and Korma Prices:			
Commodity	Centre	Rs. /75 kg.		
Churi	Jodhpur	1800		
Korma	Jodhpur	2850		

Guar seed EDD:					
	10-Nov-22	10-Dec-22	10-Jan-23	10-Feb-23	10-Mar-23
Bikaner	1403	3047	4954	1395	199
Deesa	-	10	-	-	-
Sri Ganganagar	119	-	60	-	-
Jodhpur	288	30	-	-	-
Nokha	-	-	-	-	-

Guar Gum EDD:	Guar Gum EDD:								
	10-Nov-22	10-Dec-22	10-Jan-23	10-Feb-23	10-Mar-23				
Deesa	-	-	-	-	-				
Bikaner	10	529	668	597	189				
Jodhpur	809	452	2326	850	69				
Nokha	10	155	410	155	70				
Sri Ganganagar	10	-	20	115	-				



Commodity	D		Prices	Prices (Rs/Qtl)		
Guar Seed	District	Centre	21-Oct-22	-Oct-22 20-Oct-22		
	La dla aven	Jodhpur (Loose)	4525	4450	75	
	Jodhpur	Jodhpur(Delivery)	4751	4673	79	
		Sri-Ganganagar(Loose)	4450	4450	Unch	
		Sri-Ganganagar (Delivery)	4600	4600	Unch	
	Sri-Ganganagar	Rawla (Loose)	4420	4575	-155	
		Gharsana (Loose)	4550	4600	-50	
		Raisinghnagar (Loose)	4450	4460	-10	
		Bikaner (Loose)	4520	4510	10	
		Bikaner (Delivery)	4746	4736	11	
		Nokha(Loose)	4450	4475	-25	
Rajasthan	Bikaner	Nokha (Delivery)	4673	4699	-26	
		Khajuwala (Loose)	4500	4500	Unch	
		Khajuwala (Delivery)	4725	4725	Unch	
		Lunkaransar (Loose)	4500	4500	Unch	
		Hanumangarh (Loose)	4500	4500	Unch	
		Hanumangarh (Delivery)	4725	4725	Unch	
	Hanumangarh	Nohar (Loose)	NA	NA	-	
		Pilibanga (Loose)	NA	NA	-	
	Nagaur	Nagaur (Loose)	4450	4400	50	
	Churu	Churu (Delivery)	4600	4700	-100	
	Alwar	Alwar (Loose)	4200	4300	-100	
	11.	Adampur (Loose)	4450	4425	25	
Rajasthan	Hisar	Adampur (Delivery)	4673	4646	26	
		Bhiwani (Delivery)	4700	4600	100	
	Bhiwani	Siwani (Loose)	4670	4690	-20	
Haryana		Sirsa (Loose)	4450	4400	50	
	<u>.</u>	Dhabwali (Loose)	4500	4450	50	
	Sirsa	Dhabwali (Delivery)	4725	4673	53	
		Ellanabad (Loose)	4550	4580	-30	
	Fatehabad	Fatehabad (Loose)	NA	NA	-	
	Banaskantha	Deesa (Loose)	NA	NA	-	
	Patan	Patan (Loose)	NA	NA	-	
laryana	Rajkot	Rajkot (Loose)	4500	4500	Unch	
	Jamnagar	Dhrol (Loose)	NA	NA	_	



Madhya Pradesh	Gwalior	Dabra (Loose)	NA	NA	-			
Guar Gum								
Rajasthan	Jodhpur	Jodhpur	9300	9200	100			
	Alwar	Alwar	9300	9300	Unch			
	Hanumangarh	Nohar	NA	NA	-			
Haryana	Bhiwani	Bhiwani	9400	9200	200			
	Sirsa	Sirsa	9400	9300	100			
		Dhabwali	9400	9300	100			
		Ellanabad	9400	9200	200			
	Fatehabad	Fatehabad	NA	NA	-			

Guar Seed Arriva	als in Key Centers				
Commodity	District		Arrivals (	Arrivals (Quintals)	
Guar Seed	District	Centre	21-Oct-22	20-Oct-22	Change
Rajasthan	Jodhpur	Jodhpur	NA	NA	-
		Sri-Ganganagar	1300	1500	-200
	Sri-Ganganagar	Rawla	400	300	100
	311-Ganganagai	Gharsana	500	300	200
		Raisinghnagar	1500	1500	Unch
		Bikaner	2500	3000	-500
	Bikaner	Nokha	1500	1800	-300
	Bikaner	Khajuwala	400	500	-100
		Lunkaransar	1000	800	200
		Hanumangarh	300	200	100
	Hanumangarh	Nohar	NA	NA	-
		Pilibanga	NA	NA	-
	Nagaur	Nagaur	2000	NA	-
	Churu	Churu	1000	1000	Unch
	Alwar	Alwar	NA	NA	-
Haryana	Hisar	Adampur	1000	700	300
	Bhiwani	Bhiwani	NA	NA	-
	Diliwani	Siwani	800	500	300
		Sirsa	150	250	-100
	Sirsa	Dhabwali	NA	NA	-
		Ellanabad	708	608	100
	Fatehabad	Fatehabad	NA	NA	-
Gujarat	Banaskantha	Deesa	NA	NA	-
	Patan	Patan	NA	NA	-
	Rajkot	Rajkot	90	100	-10



	Jamnagar	Dhrol	NA	NA	-
Madhya Pradesh	Gwalior	Dabra	NA	NA	-
Total Arrivals/Above Markets		15148	13058	2090	

#### Disclaimer