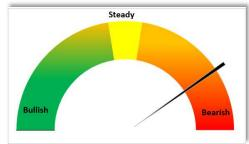


### **Today's Update**

Today, most of the mandis remained closed due to festival. Jodhpur Guar seed delivery prices are expected to rebound and trade in the range of Rs.4,600-5,000/Qtl in near term amid new crop arrivals.

As per the sources, the crop loss in the Hanumangarh and Sriganganagar regions is estimated to be about 40-50%.



Gujarat state government has released the First advance estimate of area, production and yield for the year 2022-23 for all the major crops. For guar, area estimated at 95,000 ha, yield estimated at 636 kg/ Ha and production estimated at 60,000 tonnes.

### **Guar Split Exports**

India's Guar split exports increased in the month of Aug'2022 by 10% to 6,465 MT as compared to 5,882 MT previous month. However, the Guar split shipments up by 205% in Aug'22 compared to the same period last year. Out of the total exports, around 5,280 MT (81.7%) bought by China, 500 MT (7.7%) bought by USA.

| Countries   | Guar Split exported in MT | <b>Guar Split Export % Share</b> |
|-------------|---------------------------|----------------------------------|
| CHINA       | 5280                      | 81.7%                            |
| USA         | 500                       | 7.7%                             |
| SWITZERLAND | 360                       | 5.6%                             |
| NETHERLANDS | 300                       | 4.6%                             |
| MEXICO      | 25.2                      | 0.4%                             |
| Total       | 6465.2                    | 100%                             |

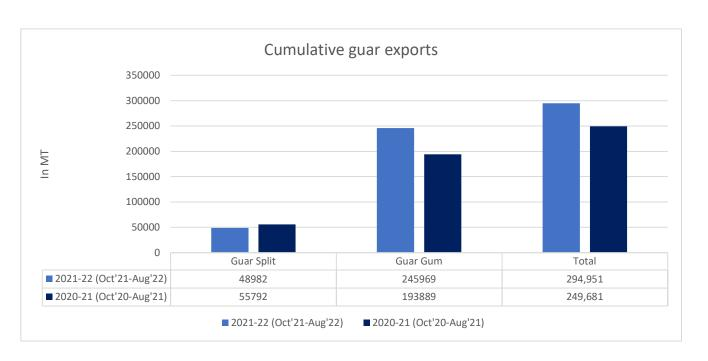
Guar Gum Exports: India's Guar gum exports decreased in the month of August 2022 by 2.39% to 21,963 MT compared to 22,501 MT during previous month. However, the gum shipments were up by 20.27% in August 2022 compared to the same period last year. Out of the total exported quantity, around 4,875 MT (23.66%) was bought by the US, Russia bought 5,196 MT (23.66%), China 1,476 MT (6.72%), and Germany 2,483 MT (11.31%). We expect Guar gum export in Sept'22 around 24,000-25,000 tonnes.

| Countries      | Guar gum exported in MT | Guar gum export % Share |
|----------------|-------------------------|-------------------------|
| RUSSIA         | 5196                    | 23.66%                  |
| USA            | 4875                    | 22.20%                  |
| GERMANY        | 2483                    | 11.31%                  |
| CHINA          | 1476                    | 6.72%                   |
| CANADA         | 768                     | 3.50%                   |
| ITALY          | 704                     | 3.20%                   |
| NETHERLANDS    | 689                     | 3.14%                   |
| FRANCE         | 475                     | 2.16%                   |
| INDONESIA      | 409                     | 1.86%                   |
| AUSTRALIA      | 399                     | 1.82%                   |
| BRAZIL         | 358                     | 1.63%                   |
| UNITED KINGDOM | 357                     | 1.62%                   |
| UAE            | 350                     | 1.59%                   |
| THAILAND       | 318                     | 1.45%                   |
| SOUTH KOREA    | 298                     | 1.36%                   |
| JAPAN          | 284                     | 1.29%                   |
| DENMARK        | 256                     | 1.17%                   |
| SOUTH AFRICA   | 251                     | 1.14%                   |
| OTHERS         | 2017                    | 9.18%                   |
| TOTAL          | 21963                   | 100%                    |

### **Total Cumulative Guar exports**

Oct-Aug'22 recorded up by 18% to 2.94 Lakh tonnes as compared to 2.49 Lakh tonnes previous year same period amid bullish crude oil prices and increase in oil rig count.

| Attributes | 2021-22 (Oct'21-Aug'22) |         | 2020- | 2020-21 (Oct'20-Aug'21) |  | ange |
|------------|-------------------------|---------|-------|-------------------------|--|------|
| Guar Split |                         | 48982   |       | 55792                   |  | -12% |
| Guar Gum   |                         | 245969  |       | <b>1</b> 93889          |  | 27%  |
| Total      |                         | 294,951 |       | 249,681                 |  | 18%  |



## **Sowing Updates**

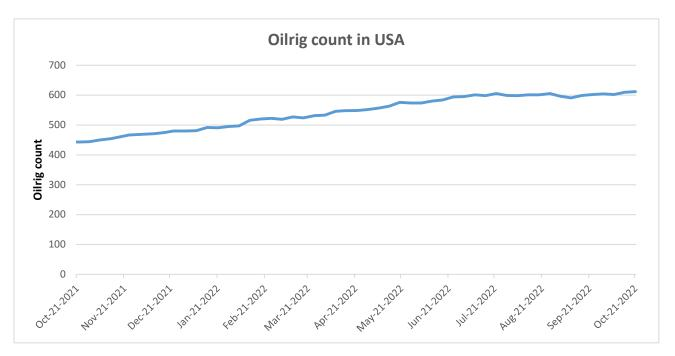
As of 24th Aug '22, According to the Department of Agriculture, Rajasthan, Guar sowing is up by 50% at 30.79 Lakh hectare as compared to 20.48 Lakh hectare previous year same period. This season sowing area is high due to early rains and better returns.

| Guar seed sowing progress 2022-23 |  |       |    |  |  |  |  |
|-----------------------------------|--|-------|----|--|--|--|--|
| State                             | Area of Kharif-2021 During Progressive Area % change over of Kharif 2022 previous year |       |    |  |  |  |  |
| Rajasthan (As on 24 Aug '22)      | 20.48  | 30.79 | 50 |  |  |  |  |
| Gujarat (As on 26 Sep '22)        | 1.13   | 1.04  | -8 |  |  |  |  |
| Source: State government          | Area in Lakh Ha  |       |    |  |  |  |  |



## Oil Rig count

As on 21<sup>st</sup> Oct '2022, as per data released by Baker Hughes, the number of oilrigs in USA increased by 2 from 610 in the previous week to 612 this week.



| NCDEX-FUTURES MARKET – Guar Seed |       |      |      |     |       |        |        |    |        |
|----------------------------------|-------|------|------|-----|-------|--------|--------|----|--------|
| Contract                         | % chg | Open | High | Low | Close | Volume | Change | OI | Change |
| Oct-22                           | -     | +    | -    | -   | -     | -      | -      | -  | -      |
| Nov-22                           | -     | -    | -    | -   | -     | -      | -      | -  | -      |

| NCDEX-FUTURES MARKET- Guar Gum |       |      |      |     |       |        |        |    |        |
|--------------------------------|-------|------|------|-----|-------|--------|--------|----|--------|
| Contract                       | % chg | Open | High | Low | Close | Volume | Change | OI | Change |
| Oct-22                         | -     | -    | -    | -   | -     | -      | -      | -  | -      |
| Nov-22                         | -     | -    | -    | -   | -     | -      | -      | -  | -      |



| Guar seed Stock Position: |           |            |           |  |  |  |
|---------------------------|-----------|------------|-----------|--|--|--|
| Stocks                    | Demat     | In-Process | Total     |  |  |  |
|                           | 25-Oct-22 | 25-Oct-22  | 25-Oct-22 |  |  |  |
| Bikaner                   | 12002     | 118        | 12120     |  |  |  |
| Deesa                     | 10        | 0          | 10        |  |  |  |
| Sri Ganganagar            | 263       | 0          | 263       |  |  |  |
| Jodhpur                   | 288       | 0          | 288       |  |  |  |
| Nokha                     | 0         | 0          | 0         |  |  |  |

| Guar Gum Stock Position: |           |            |           |  |  |  |
|--------------------------|-----------|------------|-----------|--|--|--|
| Stocks                   | Demat     | In-Process | Total     |  |  |  |
|                          | 25-Oct-22 | 25-Oct-22  | 25-Oct-22 |  |  |  |
| Deesa                    | 0         | 0          | 0         |  |  |  |
| Bikaner                  | 3175      | 30         | 3205      |  |  |  |
| Jodhpur                  | 7040      | 189        | 7229      |  |  |  |
| Nokha                    | 1209      | 0          | 1209      |  |  |  |
| Sri Ganganagar           | 165       | 0          | 165       |  |  |  |

|           | 26-Oct-22 |             |
|-----------|-----------|-------------|
| Commodity | Centre    | Rs. /75 kg. |
| Churi     | Jodhpur   | 1800        |
| Korma     | Jodhpur   | 2850        |



| Guar seed EDD: |           |           |           |           |           |  |  |
|----------------|-----------|-----------|-----------|-----------|-----------|--|--|
|                | 10-Nov-22 | 10-Dec-22 | 10-Jan-23 | 10-Feb-23 | 10-Mar-23 |  |  |
| Bikaner        | 1403      | 3047      | 4954      | 1395      | 199       |  |  |
| Deesa          | -         | 10        | -         | -         | -         |  |  |
| Sri Ganganagar | 119       | -         | 60        | -         | -         |  |  |
| Jodhpur        | 288       | 30        | -         | -         | -         |  |  |
| Nokha          | -         | -         | -         | -         | -         |  |  |

| Guar Gum EDD:  |           |           |           |           |           |  |  |
|----------------|-----------|-----------|-----------|-----------|-----------|--|--|
|                | 10-Nov-22 | 10-Dec-22 | 10-Jan-23 | 10-Feb-23 | 10-Mar-23 |  |  |
| Deesa          | -         | -         | -         | -         | -         |  |  |
| Bikaner        | 10        | 529       | 668       | 597       | 189       |  |  |
| Jodhpur        | 809       | 452       | 2326      | 850       | 69        |  |  |
| Nokha          | 10        | 155       | 410       | 155       | 70        |  |  |
| Sri Ganganagar | 10        | -         | 20        | 115       |           |  |  |

| Guar Seed Prices at Key Spot Markets: |                |                           |           |                 |        |  |  |
|---------------------------------------|----------------|---------------------------|-----------|-----------------|--------|--|--|
| Commodity                             | District       | Centre                    | Prices (  | Prices (Rs/Qtl) |        |  |  |
| Guar Seed                             | District       | Centre                    | 25-Oct-22 | 24-Oct-22       | Change |  |  |
|                                       | lodbour        | Jodhpur (Loose)           | Closed    | -               | -      |  |  |
|                                       | Jodhpur        | Jodhpur(Delivery)         | Closed    | -               | -      |  |  |
|                                       |                | Sri-Ganganagar(Loose)     | Closed    | -               | -      |  |  |
|                                       |                | Sri-Ganganagar (Delivery) | Closed    | -               | -      |  |  |
| Rajasthan                             | Sri-Ganganagar | Rawla (Loose)             | Closed    | -               | -      |  |  |
|                                       |                | Gharsana (Loose)          | Closed    | -               | -      |  |  |
|                                       |                | Raisinghnagar (Loose)     | Closed    | -               | -      |  |  |
|                                       | Dikanar        | Bikaner (Loose)           | Closed    | -               | -      |  |  |
|                                       | Bikaner        | Bikaner (Delivery)        | Closed    | -               | -      |  |  |



|                |             | Nokha(Loose)           | Closed | - | - |  |
|----------------|-------------|------------------------|--------|---|---|--|
|                |             | Nokha (Delivery)       | Closed | - | - |  |
|                |             | Khajuwala (Loose)      | Closed | - | - |  |
|                |             | Khajuwala (Delivery)   | Closed | - | - |  |
|                |             | Lunkaransar (Loose)    | Closed | - | - |  |
|                | Hanumangarh | Hanumangarh (Loose)    | closed | - | - |  |
|                |             | Hanumangarh (Delivery) | Closed | - | - |  |
|                |             | Nohar (Loose)          | NA     | - | - |  |
|                |             | Pilibanga (Loose)      | NA     | - | - |  |
|                | Nagaur      | Nagaur (Loose)         | Closed | - | - |  |
|                | Churu       | Churu (Delivery)       | Closed | - | - |  |
|                | Alwar       | Alwar (Loose)          | Closed | - | - |  |
| Haryana        | Hisar       | Adampur (Loose)        | Closed | - | - |  |
|                |             | Adampur (Delivery)     | Closed | - | - |  |
|                |             | Bhiwani (Delivery)     | Closed | - | - |  |
|                | Bhiwani     | Siwani (Loose)         | 4650   | - | - |  |
|                | Sirsa       | Sirsa (Loose)          | Closed | - | - |  |
|                |             | Dhabwali (Loose)       | NA     | - | - |  |
|                |             | Dhabwali (Delivery)    | NA     | - | - |  |
|                |             | Ellanabad (Loose)      | NA     | - | - |  |
|                | Fatehabad   | Fatehabad (Loose)      | NA     | - | - |  |
| Gujarat        | Banaskantha | Deesa (Loose)          | NA     | - | - |  |
|                | Patan       | Patan (Loose)          | NA     | - | - |  |
|                | Rajkot      | Rajkot (Loose)         | Closed | - | - |  |
|                | Jamnagar    | Dhrol (Loose)          | Closed | - | - |  |
| Madhya Pradesh | Gwalior     | Dabra (Loose)          | NA     | - | - |  |
| Guar Gum       |             |                        |        |   |   |  |
| Rajasthan      | Jodhpur     | Jodhpur                | Closed | - | - |  |
|                | Alwar       | Alwar                  | Closed | - | - |  |
|                | Hanumangarh | Nohar                  | NA     | - | - |  |
| Haryana        | Bhiwani     | Bhiwani                | Closed | - | - |  |
|                | Sirsa       | Sirsa                  | Closed | - | - |  |
|                |             | Dhabwali               | NA     | - | - |  |
|                |             | Ellanabad              | NA     | - | - |  |
|                | Fatehabad   | Fatehabad              | NA     | - | - |  |
|                |             |                        |        |   |   |  |



| Commodity                    | District       | Combus         | Arrivals ( | Arrivals (Quintals) |        |
|------------------------------|----------------|----------------|------------|---------------------|--------|
| Guar Seed                    |                | Centre         | 25-Oct-22  | 24-Oct-22           | Change |
| Rajasthan                    | Jodhpur        | Jodhpur        | Closed     | -                   | -      |
|                              | Sri-Ganganagar | Sri-Ganganagar | Closed     | -                   | -      |
|                              |                | Rawla          | Closed     | -                   | -      |
|                              |                | Gharsana       | Closed     | -                   | -      |
|                              |                | Raisinghnagar  | Closed     | -                   | -      |
|                              | Bikaner        | Bikaner        | Closed     | -                   | -      |
|                              |                | Nokha          | Closed     | -                   | -      |
|                              |                | Khajuwala      | Closed     | -                   | -      |
|                              |                | Lunkaransar    | Closed     | -                   | -      |
|                              | Hanumangarh    | Hanumangarh    | Closed     | -                   | -      |
|                              |                | Nohar          | NA         | -                   | -      |
|                              |                | Pilibanga      | NA         | -                   | -      |
|                              | Nagaur         | Nagaur         | Closed     | -                   | -      |
|                              | Churu          | Churu          | Closed     | -                   | -      |
|                              | Alwar          | Alwar          | Closed     | -                   | -      |
| Haryana                      | Hisar          | Adampur        | Closed     | -                   | -      |
|                              | Bhiwani        | Bhiwani        | Closed     | -                   | -      |
|                              |                | Siwani         | 200        | -                   | -      |
|                              | Sirsa          | Sirsa          | Closed     | -                   | -      |
|                              |                | Dhabwali       | NA         | -                   | -      |
|                              |                | Ellanabad      | NA         | -                   | -      |
|                              | Fatehabad      | Fatehabad      | NA         | -                   | -      |
| Gujarat                      | Banaskantha    | Deesa          | NA         |                     | -      |
|                              | Patan          | Patan          | NA         | -                   | -      |
|                              | Rajkot         | Rajkot         | Closed     | -                   | -      |
|                              | Jamnagar       | Dhrol          | Closed     | -                   | -      |
| Madhya Pradesh               | Gwalior        | Dabra          | NA         | -                   | _      |
| Total Arrivals/Above Markets |                |                | 200        |                     | 200    |

#### Disclaimer

The information and opinions contained in the document have been compiled from sources believed to be reliable. The company does not warrant its accuracy, completeness and correctness. Use of data and information contained in this report is at your own risk. This document is not, and should not be construed as, an offer to sell or solicitation to buy any commodities. This document may not be reproduced, distributed or published, in whole or in part, by any recipient hereof for any purpose without prior permission from the Company. IASL and its affiliates and/or their officers, directors and employees may have positions in any commodities mentioned in this document (or in any related investment) and may from time to time add to or dispose of any such commodities (or investment). Please see the detailed disclaimer at http://www.agriwatch.com/Disclaimer.asp© 2022 Indian Agribusiness Systems Limited