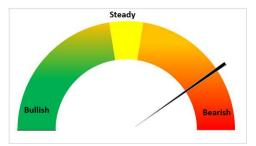


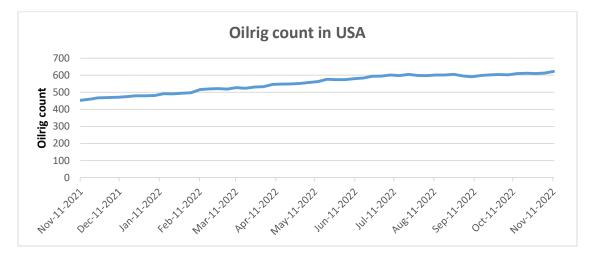
Today's Update

Today, Guar seed Jodhpur delivery prices remained stable at Rs. 5,198/Qtl. In other cash markets Guar seed traded with mixed bias. In Rajasthan, arrivals recorded at 13,760 qtl. Vs 13,770 qtl. previous day. In Haryana, arrivals recorded at 3,550 qtl. Vs 4,960 qtl. previous day. Jodhpur Guar seed delivery prices are expected to trade in the range of Rs.4700-5000/Qtl. in near term amid new crop arrivals.



Oilrig

As on 11th Nov '2022, as per data released by Baker Hughes, the number of oilrigs in USA increased by 11 from 613 in the previous week to 622 this week.



WTI Crude Oil

WTI Crude oil 10th Nov'22	% Change
10th Nov'22	0.75%
1 Week	-4.04%
Month till date	2.70%



Guar Split Exports

India's Guar split exports decreased in the month of September '22 by 42% to 3,720 MT as compared to 6,465 MT previous month. However, the Guar split shipments up by 1.64%

Country	Guar Split exported in MT	% Share
CHINA	3140	84.41%
SWITZERLAND	300	8.06%
USA	280	7.53%
Grand Total	3720	100.00%

in September '22 compared to the same period last year. Out of the total exports, around 3,140 MT (84.41%) bought by China, 300 MT (8.06%) bought by Switzerland and 280 MT (7.53%) bought by USA.

Guar Gum Exports: India's Guar gum exports increased in the month of September '2022 by 2.5% to 22,503 MT compared to 21,963 MT during previous month. The gum shipments were up by 17.62% in September 2022 compared to the same period last year. Out of the total exported quantity, around 6121 MT (27.20%) was bought by the US, Russia bought 4176 MT (18.56%) and Germany 2,249 MT (10%).

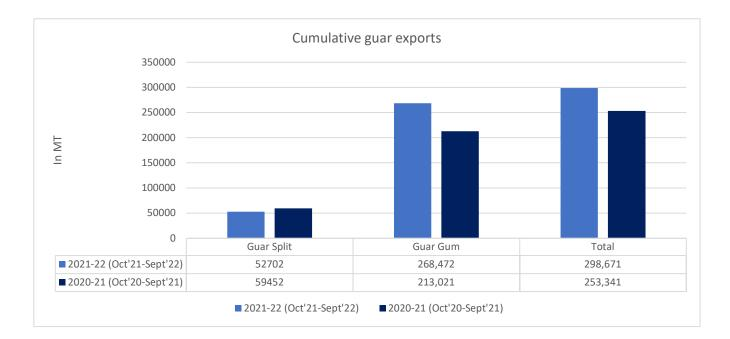
Countries	Guar gum exported in MT	Guar gum export % Share
USA	6121	27.20%
RUSSIA	4176	18.56%
GERMANY	2249	9.99%
CANADA	1508	6.70%
CHINA	1240	5.51%
NETHERLANDS	744	3.30%
ITALY	691	3.07%
BRAZIL	513	2.28%
UNITED KINGDOM	498	2.21%
AUSTRALIA	420	1.87%
INDONESIA	403	1.79%
SAUDI ARABIA	324	1.44%
TURKEY	270	1.20%
JAPAN	268	1.19%
SOUTH AFRICA	245	1.09%
MEXICO	224	1.00%
SOUTH KOREA	210	0.93%
OTHERS	2400	10.66%
TOTAL	22503	100%

Total Cumulative Guar exports Oct-Sept '22 recorded up by 18% to 2.98 Lakh tonnes as compared to 2.53 Lakh tonnes previous year

Attributes	2021	-22 (Oct'21-Sept'22)	2020-	21 (Oct'20-Sept'21)	% Ch	ange
Guar Split		52702		59452		-11%
Guar Gum		268,472		213,021		27%
Total		298,671		253,341		18%

same period amid bullish crude oil prices and increase in oil rig count.





NCDEX Futures Market

NCDEX-FUTURES MARKET – Guar Seed									
Contract	% chg	Open	High	Low	Close	Volume	Change	OI	Change
Nov-22	-	-	-	-	-	-	-	-	-
Dec-22	-	-	-	-	-	-	-	-	-

NCDEX-FUTURES MARKET- Guar Gum									
Contract	% chg	Open	High	Low	Close	Volume	Change	OI	Change
Nov-22	-	-	-	-	-	-	-	-	-
Dec-22	-	-	-	-	-	-	-	-	-



Guar seed Stock Position:					
Stocks	Demat	In-Process	Total		
	11-Nov-22	11-Nov-22	11-Nov-22		
Bikaner	11926	983	12909		
Deesa	10	0	10		
Sri Ganganagar	245	20	265		
Jodhpur	90	89	179		
Nokha	0	0	0		

Guar Gum Stock Position:							
Stocks	Demat	In-Process	Total				
	11-Nov-22	11-Nov-22	11-Nov-22				
Deesa	0	0	0				
Bikaner	2905	50	2955				
Jodhpur	7916	458	8374				
Nokha	1199	100	1299				
Sri Ganganagar	145	0	145				

	10-Nov-22	
Commodity	Centre	Rs. /75 kg.
Churi	Jodhpur	1900
Korma	Jodhpur	3000



Guar seed EDD:								
	10-Nov-22	10-Dec-22	10-Jan-23	10-Feb-23	10-Mar-23			
Bikaner	-	3042	4908	1395	199			
Deesa	-	10	-	-	-			
Sri Ganganagar	-	-	60	-	-			
Jodhpur	288	30	-	-	-			
Nokha	-	-	-	-	-			

Guar Gum EDD:								
	10-Nov-22	10-Dec-22	10-Jan-23	10-Feb-23	10-Mar-23			
Deesa	-	-	-	-	-			
Bikaner	-	30	668	597	189			
Jodhpur	372	452	2236	850	69			
Nokha	-	115	410	155	70			
Sri Ganganagar	10	-	20	115	-			

Guar Seed Prices at Key Spot Markets:							
Commodity	District	Centre	Prices (Prices (Rs/Qtl)			
Guar Seed	District	Centre	12-Nov-22	11-Nov-22	Change		
	lodhaur	Jodhpur (Loose)	4950	4950	Unch		
	Jodhpur	Jodhpur (Delivery)	5198	5198	Unch		
	Sri-Ganganagar	Sri-Ganganagar (Loose)	4900	4750	150		
		Sri-Ganganagar (Delivery)	5050	4900	150		
Rajasthan		Rawla (Loose)	4800	4850	-50		
		Gharsana (Loose)	4840	4820	20		
		Raisinghnagar (Loose)	5100	5040	60		
	Bikaner	Bikaner (Loose)	4980	4940	40		
		Bikaner (Delivery)	5229	5187	42		

AGRIWATCH

AW



		Nokha(Loose)	4850	4900	-50
		Nokha (Delivery)	5093	5145	-53
		Khajuwala (Loose)	4960	4950	10
	Hanumangarh	Khajuwala (Delivery)	5208	5198	11
		Lunkaransar (Loose)	5025	4950	75
		Hanumangarh (Loose)	5050	5000	50
		Hanumangarh (Delivery)	5303	5250	53
		Nohar (Loose)	NA	NA	-
		Pilibanga (Loose)	NA	NA	-
	Nagaur	Nagaur (Loose)	5100	5050	50
	Churu	Churu (Delivery)	5150	5000	150
	Alwar	Alwar (Loose)	4800	4800	Unch
Haryana	Hisar	Adampur (Loose)	5000	4950	50
		Adampur (Delivery)	5250	5198	53
		Bhiwani (Delivery)	5050	5050	Unch
	Bhiwani	Siwani (Loose)	4980	5000	-20
	Sirsa	Sirsa (Loose)	4800	5000	-200
		Dhabwali (Loose)	4855	5050	-195
		Dhabwali (Delivery)	5098	5303	-205
		Ellanabad (Loose)	5000	5000	Unch
	Fatehabad	Fatehabad (Loose)	5000	5000	Unch
Gujarat	Banaskantha	Deesa (Loose)	4800	4800	Unch
	Patan	Patan (Loose)	NA	NA	-
	Rajkot	Rajkot (Loose)	4975	5090	-115
	Jamnagar	Dhrol (Loose)	NA	NA	-
Madhya Pradesh	Gwalior	Dabra (Loose)	NA	NA	-
Guar Gum					
Rajasthan	Jodhpur	Jodhpur	10600	10600	Unch
	Alwar	Alwar	10400	10200	200
	Hanumangarh	Nohar	NA	NA	-
Haryana	Bhiwani	Bhiwani	10300	10200	100
	Sirsa	Sirsa	10300	10300	Unch
		Dhabwali	10300	10300	Unch
		Ellanabad	10300	10300	Unch
		1	i		



Commodity	District	Centre	Arrivals (Quintals)		Change
Guar Seed			12-Nov-22	11-Nov-22	Change
Rajasthan	Jodhpur	Jodhpur	NA	0	-
	Sri-Ganganagar	Sri-Ganganagar	500	500	Unch
		Rawla	600	900	-300
		Gharsana	1100	500	600
		Raisinghnagar	700	800	-100
	Bikaner	Bikaner	1500	1500	Unch
		Nokha	1500	1500	Unch
		Khajuwala	2000	2500	-500
		Lunkaransar	800	1000	-200
	Hanumangarh	Hanumangarh	60	70	-10
		Nohar	NA	NA	-
		Pilibanga	NA	NA	-
	Nagaur	Nagaur	3000	2500	500
	Churu	Churu	2000	2000	Unch
	Alwar	Alwar	NA	0	-
Haryana	Hisar	Adampur	700	800	-100
	Bhiwani	Bhiwani	1000	2000	-1000
		Siwani	800	1000	-200
	Sirsa	Sirsa	NA	10	-
		Dhabwali	NA	NA	-
		Ellanabad	1000	1100	-100
	Fatehabad	Fatehabad	50	50	Unch
Gujarat	Banaskantha	Deesa	NA	NA	-
	Patan	Patan	NA	NA	-
	Rajkot	Rajkot	500	200	300
	Jamnagar	Dhrol	NA	0	-
Madhya Pradesh	Gwalior	Dabra	NA	NA	-
Total Arrivals/Above Markets			17810	18930	-1120

Disclaimer

The information and opinions contained in the document have been compiled from sources believed to be reliable. The company does not warrant its accuracy, completeness and correctness. Use of data and information contained in this report is at your own risk. This document is not, and should not be construed as, an offer to sell or solicitation to buy any commodities. This document may not be reproduced, distributed or published, in whole or in part, by any recipient hereof for any purpose without prior permission from the Company. IASL and its affiliates and/or their officers, directors and employees may have positions in any commodities mentioned in this document (or in any related investment) and may from time to time add to or dispose of any such commodities (or investment). Please see the detailed disclaimer at http://www.agriwatch.com/Disclaimer.asp© 2022 Indian Agribusiness Systems Limited