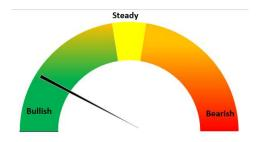
#### **Today's Update**

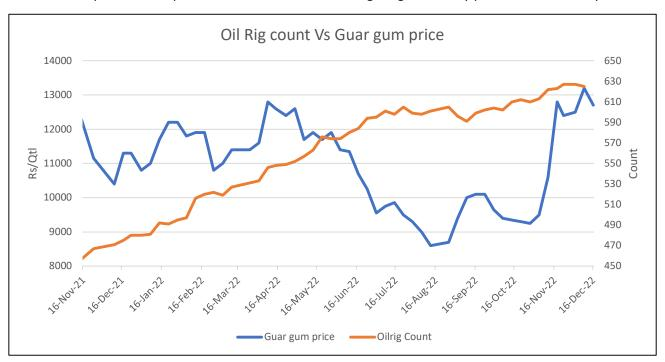
Today, Guar seed Jodhpur delivery prices went up by 3.5% at INR 6,248/Qtl. as compared to INR 6,038/Qtl the previous day. While, in other cash markets too, Guar seed traded with bullish sentiments. In Rajasthan, arrivals went up at 7,660 qtl. Vs 5,670 qtl. previous day. In Haryana too, arrivals went up at 3,250 qtl. Vs 1,750 qtl. previous day. Jodhpur Guar seed delivery prices are expected to trade in the range of Rs. 5,600-6,400/Qtl. in near term amid shrink in arrivals.



Month till date, Guar seed prices went up by 29% at Rs. 6,038/qtl. as compared to October month closing at Rs. 4,673/qtl., seed prices this week went down by 3% and while in Guar gum, the prices went up by 34% at Rs. 12,300/qtl. as compared to October month closing at Rs. 9,200/qtl. while a decline of 3% in the gum prices was seen this week.

#### Oilrig Count Vs Guar gum Prices

As on 16th Dec '2022, as per data released by Baker Hughes, the number of oilrigs in USA decreased by 5 at 620 as compared to the previous week at 625 while the guar gum weekly prices went down by 3%.





#### **WTI Crude Oil**

WTI Crude oil 19th Dec'22	% Change
19th Dec '22	0.66%
1 Week	4.13%
Month till date	-7.19%

#### **Guar Split Exports**

India's Guar split exports increased in the month of November '2022 by 18% to 4,500 MT as compared to 3,800 MT previous month. However, the Guar split shipments up by 72% in

Country	Guar Split exported in Nov '22 (MT)	% Share
CHINA	2900	64.44%
USA	900	20.00%
CANADA	580	12.89%
RUSSIA	120	2.67%
Grand Total	4500	100.00%

November '22 compared to the same period last year. Out of the total exports, around 2,900 MT (64.44%) was bought by China, 900 MT (20%) bought by the USA, 580 MT (12.89%) by Canada and 120 MT (2.67%) bought by Russia.

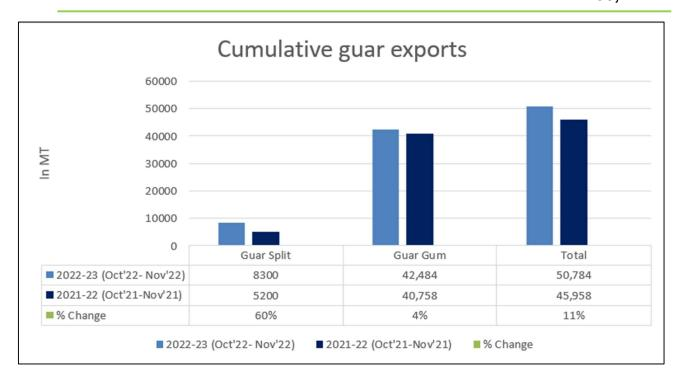
Guar Gum Exports: India's Guar gum exports decreased in the month of November '2022 by 11% to 20,018 MT compared to 22,466 MT during previous month. However, the gum shipments went up by 15% in November 2022 compared to the same period last year. Out of the total exported quantity, around 7975 MT (39.84%) was bought by the US, Russia bought 2,776 MT (13.87%), Germany 1,650 MT (8.24%), China 852 MT (4.26%) and Canada 739 MT (3.69%). We

Countries	Guar gum exported in Nov '22( MT)	Guar gum export (% Share)
USA	7975	39.84%
RUSSIA	2776	13.87%
GERMANY	1650	8.24%
CHINA	852	4.26%
CANADA	739	3.69%
AUSTRALIA	621	3.10%
UNITED KINGDOM	441	2.20%
BRAZIL	434	2.17%
ITALY	417	2.08%
DOMINICAN REPUBLIC	378	1.89%
UAE	266	1.33%
POLAND	254	1.27%
TURKEY	227	1.13%
FRANCE	222	1.11%
THAILAND	219	1.10%
OTHERS	2546	12.72%
TOTAL	20018	100.00%

expect Guar gum export in Dec '22 around 22,000-25,000 tonnes.

**Total Cumulative Guar exports** Oct-Nov '22 went up by 11% to 0.50 Lakh tonnes as compared to 0.45 Lakh tonnes previous year same period.

Attributes	2022-23 (Oct'22- Nov'22)	2021-22 (Oct'21-Nov'21)	% Change
<b>Guar Split</b>	8300	5200	60%
<b>Guar Gum</b>	42,484	40,758	4%
Total	50,784	45,958	11%



#### **NCDEX Futures Market**

NCDEX-FUTURES MARKET – Guar Seed									
Contract	% chg	Open	High	Low	Close	Volume	Change	OI	Change
Jan-23	1.80	5,890	6,050	5,890	6,011	41,990	-18810	42945	-4275
Feb-23	1.99	5,988	6,122	5,988	6,093	9,735	-425	20875	6135

NCDEX-FUTURES MARKET- Guar Gum									
Contract	% chg	Open	High	Low	Close	Volume	Change	OI	Change
Jan-23	+2.56	12430	12820	12426	12718	16865	-5045	31850	-2875
Feb-23	+2.56	12650	12955	12650	12868	6545	2395	15640	4350



Guar seed Stock Position:						
	Demat	In-Process	Total			
Stocks	24-Dec-22	24-Dec-22	24-Dec-22			
Bikaner	14257	822	15079			
Deesa	-	-	0			
Sri Ganganagar	675	60	735			
Jodhpur	791	0	791			
Nokha	-	-	-			

Guar Gum Stock Position:						
Charles	Demat	In-Process	Total			
Stocks	24-Dec-22	24-Dec-22	24-Dec-22			
Deesa	75	0	75			
Bikaner	3104	20	3124			
Jodhpur	12408	338	12746			
Nokha	1372	60	1432			
Sri Ganganagar	135	0	135			

Churi and Korma Pr	26-Dec-22	
Commodity	Centre	Rs. /75 kg.
Churi	Jodhpur	2000
Korma	Jodhpur	3000



Guar seed EDD:								
	10-Jan-23	10-Feb-23	10-Mar-23	10-Apr-23	10-May-23			
Bikaner	3684	1395	199	190	60			
Deesa	-	-	-	-	-			
Sri Ganganagar	60	-	-	-	-			
Jodhpur	-	-	-	-	-			
Nokha	-	-	-	-	-			

Guar Gum EDD:					
	10-Jan-23	10-Feb-23	10-Mar-23	10-Apr-23	10-May-23
Deesa	-	-	-	-	-
Bikaner	379	229	189	228	60
Jodhpur	661	646	69	139	189
Nokha	-	65	40	20	100
Sri Ganganagar	-	115	-	-	-

Guar Seed Prices at	Key Spot Markets:				
Commodity	District	Centre	Prices (	Change	
Guar Seed	District	Centre	26-Dec-22	24-Dec-22	Change
	Jodhpur	Jodhpur (Loose)	5950	5750	200
	Jounpur	Jodhpur(Delivery)	6248	6038	210
	Sri-Ganganagar	Sri-Ganganagar(Loose)	5600	5650	-50
		Sri-Ganganagar (Delivery)	5750	5800	-50
		Rawla (Loose)	NR	NR	-
Rajasthan		Gharsana (Loose)	NA	NA	-
		Raisinghnagar (Loose)	5750	5700	50
		Bikaner (Loose)	5750	5650	100
	Dikanar	Bikaner (Delivery)	6038	5933	105
	Bikaner	Nokha(Loose)	5825	5700	125
		Nokha (Delivery)	6116	5985	131



		Khajuwala (Loose)	5850	5800	50
		Khajuwala (Delivery)	6143	6090	53
		Lunkaransar (Loose)	6038	5933	105
	Hamman and	Hanumangarh (Loose)	5650	5550	100
		Hanumangarh (Delivery)	5933	5828	105
	Hanumangarh	Nohar (Loose)	NA	NA	-
		Pilibanga (Loose)	NA	NA	-
	Nagaur	Nagaur (Loose)	5650	5600	50
	Churu	Churu (Delivery)	5900	NR	-
	Alwar	Alwar (Loose)	5700	NR	-
	Hisar	Adampur (Loose)	5700	5600	100
		Adampur (Delivery)	5985	5880	105
	Bhiwani	Bhiwani (Delivery)	NR	5725	-
		Siwani (Loose)	5900	5800	100
Haryana	Sirsa	Sirsa (Loose)	5760	5700	60
		Dhabwali (Loose)	5785	5725	60
		Dhabwali (Delivery)	6074	6011	63
		Ellanabad (Loose)	NA	NA	-
	Fatehabad	Fatehabad (Loose)	5600	5500	100
	Banaskantha	Deesa (Loose)	5655	5625	30
Cuionet	Patan	Patan (Loose)	5250	5650	-400
Gujarat	Rajkot	Rajkot (Loose)	5875	5825	50
	Jamnagar	Dhrol (Loose)	NA	5500	-
Madhya Pradesh	Gwalior	Dabra (Loose)	NA	NA	-
Guar Gum					
Rajasthan	Jodhpur	Jodhpur	12700	12300	400
	Alwar	Alwar	12600	NR	-
	Hanumangarh	Nohar	NA	NA	-
Haryana	Bhiwani	Bhiwani	NR	12380	-
	Sirsa	Sirsa	12800	12300	500
		Dhabwali	12800	12300	500
		Ellanabad	NA	NA	-
	Fatehabad	Fatehabad	12800	12300	500

Guar Seed Arrivals in Key Centers							
Commodity	District	Centre	Arrivals (Quintals)		Change		
Guar Seed			26-Dec-22	24-Dec-22	Change		
Rajasthan	Jodhpur	Jodhpur	200	200	Unch		
	Sri-Ganganagar	Sri-Ganganagar	200	200	Unch		



	I	Rawla	NR	NR	_
		Gharsana	NA NA	NA	
		Raisinghnagar	300	200	100
		Bikaner	1000	1200	-200
		Nokha	1500	1500	Unch
	Bikaner	Khajuwala	2000	1500	500
		Lunkaransar	1500	600	900
	Hanumangarh	Hanumangarh	60	70	-10
		Nohar	NA	NA	-10
		Pilibanga	NA NA	NA NA	
	Nagaur	Nagaur	400	200	200
	Churu	Churu	500	NR	-
	Alwar	Alwar	NA NA	NA	_
Haryana	Hisar	Adampur	1200	800	400
	Пізаі	Bhiwani	NR	200	
	Bhiwani	Siwani	1500	300	1200
	Sirsa	Sirsa	500	400	100
		Dhabwali	NA	NA	-
		Ellanabad	NA NA	NA NA	
	Fatehabad	Fatehabad			- Unah
Gujarat	-		50	50	Unch
	Banaskantha	Deesa	140	47	93
	Patan	Patan	2	42	-40
	Rajkot	Rajkot	350	300	50
	Jamnagar	Dhrol	NA	1	-
Madhya Pradesh	Gwalior	Dabra	NA	NA	-
Total Arrivals/Above Markets			11402	7810	3592

#### Disclaimer

The information and opinions contained in the document have been compiled from sources believed to be reliable. The company does not warrant its accuracy, completeness and correctness. Use of data and information contained in this report is at your own risk. This document is not, and should not be construed as, an offer to sell or solicitation to buy any commodities. This document may not be reproduced, distributed or published, in whole or in part, by any recipient hereof for any purpose without prior permission from the Company. IASL and its affiliates and/or their officers, directors and employees may have positions in any commodities mentioned in this document (or in any related investment) and may from time to time add to or dispose of any such commodities (or investment). Please see the detailed disclaimer at http://www.agriwatch.com/Disclaimer.asp© 2022 Indian Agribusiness Systems Limited