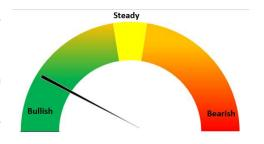
Today's Update

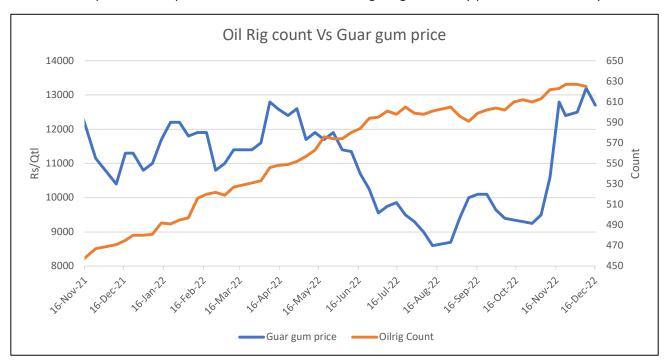
Today, Guar seed Jodhpur delivery prices remained steady at INR 6,300/Qtl. as compared to the previous day. While, in other cash markets, Guar seed traded with mixed sentiments. In Rajasthan, arrivals went down at 5,700 qtl. Vs 7,520 qtl. previous day. While in Haryana, arrivals went up at 2,895 qtl. Vs 2,580 qtl. previous day. Jodhpur Guar seed delivery prices are expected to trade in the range of Rs. 5,800-6,500/Qtl. in near term amid shrink in arrivals.



Month till date, Guar seed prices went up by 35% at Rs. 6,300/qtl. as compared to October month closing at Rs. 4,673/qtl., seed prices this week went up by 4.3% while in Guar gum, the prices went up by 39% at Rs. 12,800/qtl. as compared to October month closing at Rs. 9,200/qtl. while an increase of 3.2% in the gum prices was seen this week.

Oilrig Count Vs Guar gum Prices

As on 16th Dec '2022, as per data released by Baker Hughes, the number of oilrigs in USA decreased by 5 at 620 as compared to the previous week at 625 while the guar gum weekly prices went down by 3%.





WTI Crude Oil

WTI Crude oil 28th Dec'22	% Change		
28th Dec '22	-0.9 <mark>5%</mark>		
1 Week	-0.62%		
Month till date	-2.01%		

Guar Split Exports

India's Guar split exports increased in the month of November '2022 by 18% to 4,500 MT as compared to 3,800 MT previous month. However, the Guar split shipments up by 72% in

Country	Guar Split exported in Nov '22 (MT)	% Share
CHINA	2900	64.44%
USA	900	20.00%
CANADA	580	12.89%
RUSSIA	120	2.67%
Grand Total	4500	100.00%

November '22 compared to the same period last year. Out of the total exports, around 2,900 MT (64.44%) was bought by China, 900 MT (20%) bought by the USA, 580 MT (12.89%) by Canada and 120 MT (2.67%) bought by Russia.

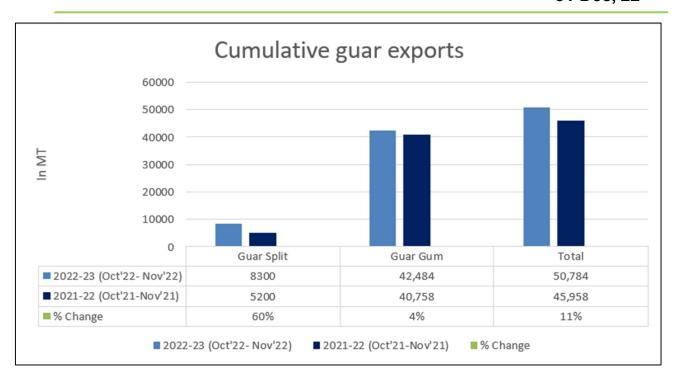
Guar Gum Exports: India's Guar gum exports decreased in the month of November '2022 by 11% to 20,018 MT compared to 22,466 MT during previous month. However, the gum shipments went up by 15% in November 2022 compared to the same period last year. Out of the total exported quantity, around 7975 MT (39.84%) was bought by the US, Russia bought 2,776 MT (13.87%), Germany 1,650 MT (8.24%), China 852 MT (4.26%) and Canada 739 MT (3.69%). We

Countries	Guar gum exported in Nov '22(MT)	Guar gum export (% Share)
USA	7975	39.84%
RUSSIA	2776	13.87%
GERMANY	1650	8.24%
CHINA	852	4.26%
CANADA	739	3.69%
AUSTRALIA	621	3.10%
UNITED KINGDOM	441	2.20%
BRAZIL	434	2.17%
ITALY	417	2.08%
DOMINICAN REPUBLIC	378	1.89%
UAE	266	1.33%
POLAND	254	1.27%
TURKEY	227	1.13%
FRANCE	222	1.11%
THAILAND	219	1.10%
OTHERS	2546	12.72%
TOTAL	20018	100.00%

expect Guar gum export in Dec '22 around 22,000-25,000 tonnes.

Total Cumulative Guar exportsOct-Nov '22 went up by 11% to
0.50 Lakh tonnes as compared to
0.45 Lakh tonnes previous year
same period.

Attributes	2022-23 (Oct'22- Nov'22)	2021-22 (Oct'21-Nov'21)	% Change
Guar Split	8300	5200	60%
Guar Gum	42,484	40,758	4%
Total	50,784	45,958	11%



NCDEX Futures Market

NCDEX-FUTURES MARKET – Guar Seed									
Contract	% chg	Open	High	Low	Close	Volume	Change	OI	Change
Jan-23	-1.13	6,000	6,023	5,955	5,957	20,665	-1955	36885	-2930
Feb-23	-1.18	6,076	6,105	6,038	6,042	8,805	490	30990	3060

NCDEX-FUTURES MARKET- Guar Gum									
Contract	% chg	Open	High	Low	Close	Volume	Change	OI	Change
Jan-23	-1.34	12730	12730	12581	12589	8570	630	22420	-5025
Feb-23	-1.35	12901	12901	12740	12750	6435	285	25355	3465



Guar seed Stock Position:						
Stocks	Demat	In-Process	Total			
	29-Dec-22	29-Dec-22	29-Dec-22			
Bikaner	14988	867	15855			
Deesa	-	-	0			
Sri Ganganagar	734	25	759			
Jodhpur	791	0	791			
Nokha	-	-	-			

Guar Gum Stock Position:						
Charles	Demat	In-Process	Total			
Stocks	29-Dec-22	29-Dec-22	29-Dec-22			
Deesa	75	0	75			
Bikaner	3065	20	3085			
Jodhpur	12796	258	13054			
Nokha	1412	40	1452			
Sri Ganganagar	135	0	135			

Churi and Korma Pr	30-Dec-22	
Commodity	Centre	Rs. /75 kg.
Churi	Jodhpur	2100
Korma	Jodhpur	2250



Guar seed EDD:	Guar seed EDD:								
	10-Jan-23	10-Feb-23	10-Mar-23	10-Apr-23	10-May-23				
Bikaner	3684	1395	199	190	60				
Deesa	-	-	-	-	-				
Sri Ganganagar	60	-	-	-	-				
Jodhpur	-	-	-	-	-				
Nokha	-	-	-	-	-				

Guar Gum EDD:					
	10-Jan-23	10-Feb-23	10-Mar-23	10-Apr-23	10-May-23
Deesa	-	-	-	-	-
Bikaner	379	159	189	228	60
Jodhpur	472	646	69	139	189
Nokha	-	45	40	20	100
Sri Ganganagar	-	115	-	-	-

Guar Seed Prices at	Key Spot Markets:				
Commodity	District	Centre	Prices (Change	
Guar Seed		Centre	30-Dec-22	29-Dec-22	Change
	Jodhpur	Jodhpur (Loose)	6000	6000	Unch
		Jodhpur(Delivery)	6300	6300	Unch
	Sri-Ganganagar	Sri-Ganganagar(Loose)	5900	5900	Unch
		Sri-Ganganagar (Delivery)	6050	6050	Unch
		Rawla (Loose)	NA	5790	-
Rajasthan		Gharsana (Loose)	NA	NA	-
		Raisinghnagar (Loose)	5820	5750	70
		Bikaner (Loose)	5800	5775	25
	Bikaner	Bikaner (Delivery)	6090	6064	26
	Dikaner	Nokha(Loose)	5800	5775	25
		Nokha (Delivery)	6090	6064	26



		Khajuwala (Loose)	5950	5850	100
		Khajuwala (Delivery)	6248	6143	105
		Lunkaransar (Loose)	6090	6038	53
	Hanumangarh	Hanumangarh (Loose)	5750	5700	50
		Hanumangarh (Delivery)	6038	5985	53
		Nohar (Loose)	NA	NA	-
		Pilibanga (Loose)	NA	NA	-
	Nagaur	Nagaur (Loose)	5750	5750	Unch
	Churu	Churu (Delivery)	NR	5900	-
	Alwar	Alwar (Loose)	NR	5700	-
	Hisar	Adampur (Loose)	5850	5820	30
		Adampur (Delivery)	6143	6111	32
		Bhiwani (Delivery)	5900	NR	-
	Bhiwani	Siwani (Loose)	5925	5850	75
Haryana	Sirsa	Sirsa (Loose)	5800	5650	150
		Dhabwali (Loose)	5825	5675	150
		Dhabwali (Delivery)	6116	5959	158
		Ellanabad (Loose)	5800	5800	Unch
	Fatehabad	Fatehabad (Loose)	5500	5500	Unch
Gujarat	Banaskantha	Deesa (Loose)	5695	5675	20
	Patan	Patan (Loose)	5755	5600	155
	Rajkot	Rajkot (Loose)	5900	5800	100
	Jamnagar	Dhrol (Loose)	NA	NA	-
Madhya Pradesh	Gwalior	Dabra (Loose)	NA	NA	-
Guar Gum					
Rajasthan	Jodhpur	Jodhpur	12700	12700	Unch
	Alwar	Alwar	NR	12800	-
	Hanumangarh	Nohar	NA	NA	-
Haryana	Bhiwani	Bhiwani	12750	NR	-
	Sirsa	Sirsa	12700	12700	Unch
		Dhabwali	12750	12800	-50
		Ellanabad	12700	12700	Unch
	Fatehabad	Fatehabad	12700	12700	Unch

Guar Seed Arrivals in Key Centers							
Commodity	District	Centre	Arrivals (Quintals)		Chango		
Guar Seed			30-Dec-22	29-Dec-22	Change		
Rajasthan	Jodhpur	Jodhpur	250	250	Unch		
	Sri-Ganganagar	Sri-Ganganagar	200	200	Unch		



	1	Rawla	NA	215	_
		Gharsana	NA	NA	_
		Raisinghnagar	200	500	-300
		Bikaner	1500	1000	500
	Bikaner	Nokha	1500	1500	Unch
		Khajuwala	1000	1000	Unch
		Lunkaransar	600	2000	-1400
		Hanumangarh	50	70	-20
	Hanumangarh	Nohar	NA	NA	-
		Pilibanga	NA	NA	-
	Nagaur	Nagaur	400	500	-100
	Churu	Churu	NR	500	-
	Alwar	Alwar	NA	NA	-
	Hisar	Adampur	1000	1500	-500
Haryana		Bhiwani	300	NR	-
	Bhiwani Sirsa	Siwani	400	300	100
		Sirsa	250	250	Unch
		Dhabwali	335	80	255
		Ellanabad	560	400	160
	Fatehabad	Fatehabad	50	50	Unch
Gujarat	Banaskantha	Deesa	42	35	7
	Patan	Patan	31	16	15
	Rajkot	Rajkot	300	100	200
	Jamnagar	Dhrol	NA	NA	
Madhya Pradesh	Gwalior	Dabra	NA	NA	-
Total Arrivals/Above Markets		8968	10466	-1498	

Disclaimer

The information and opinions contained in the document have been compiled from sources believed to be reliable. The company does not warrant its accuracy, completeness and correctness. Use of data and information contained in this report is at your own risk. This document is not, and should not be construed as, an offer to sell or solicitation to buy any commodities. This document may not be reproduced, distributed or published, in whole or in part, by any recipient hereof for any purpose without prior permission from the Company. IASL and its affiliates and/or their officers, directors and employees may have positions in any commodities mentioned in this document (or in any related investment) and may from time to time add to or dispose of any such commodities (or investment). Please see the detailed disclaimer at http://www.agriwatch.com/Disclaimer.asp© 2022 Indian Agribusiness Systems Limited