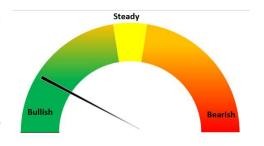
Guar Daily Fundamental Report 18th Jan, 23

Today's Update

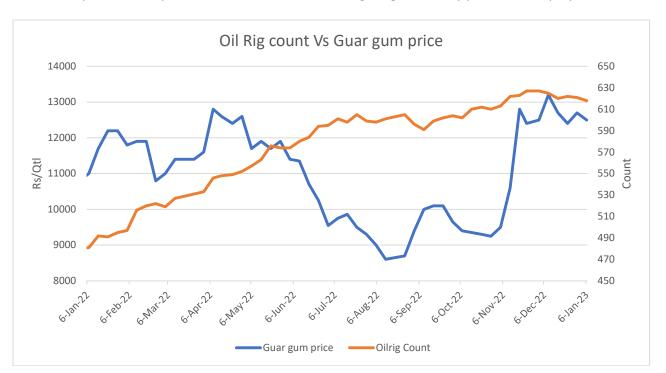
Guar seed Jodhpur delivery prices recorded a 7-month high at INR 6,720/Qtl. and remained steady as compared to the previous day. While in other cash markets, Guar seed traded with mixed sentiments. In Rajasthan, arrivals went up at 6,250 qtl. Vs 5,200 qtl. previous day. While in Haryana also, the arrivals went down at 1,400 qtl. Vs 2,050 qtl. previous day. Jodhpur Guar seed delivery prices are expected to trade in the range of Rs. 6,000-6,900/Qtl. in near term amid good demand in the market.



Month till date, Guar seed Jodhpur delivery prices went up by 44% at Rs. 6,720/qtl. as compared to October month closing at Rs. 4,673/qtl., seed prices this week went up by 8% while the Guar gum prices went up by 52% at Rs. 13,500/qtl. as compared to October month closing at Rs. 9,200/qtl. while an increase of 11% in the gum prices was seen this week.

Oilrig Count Vs Guar gum Prices

As on 06th Jan '2023, as per data released by Baker Hughes, the number of oilrigs in USA decreased by 3 at 618 as compared to the previous week at 621, while the guar gum weekly prices went up by 0.3%.





WTI Crude Oil

WTI Crude oil 13th Jan '23	% Change		
13th Dec '22	2.22%		
1 Week	8.67%		
Month till date	-0.48%		

Guar Split Exports

India's Guar split exports increased in the month of November '2022 by 18% to 4,500 MT as compared to 3,800 MT previous month. However, the Guar split shipments up by 72% in

Country	Guar Split exported in Nov '22 (MT)	% Share
CHINA	2900	64.44%
USA	900	20.00%
CANADA	580	12.89%
RUSSIA	120	2.67%
Grand Total	4500	100.00%

November '22 compared to the same period last year. Out of the total exports, around 2,900 MT (64.44%) was bought by China, 900 MT (20%) bought by the USA, 580 MT (12.89%) by Canada and 120 MT (2.67%) bought by Russia.

Guar Gum Exports: India's Guar gum exports decreased in the month of November '2022 by 11% to 20,018 MT compared to 22,466 MT during previous month. However, the gum shipments went up by 15% in November 2022 compared to the same period last year. Out of the total exported quantity, around 7975 MT (39.84%) was bought by the US, Russia bought 2,776 MT (13.87%), Germany 1,650 MT (8.24%), China 852 MT (4.26%) and Canada 739 MT (3.69%). We

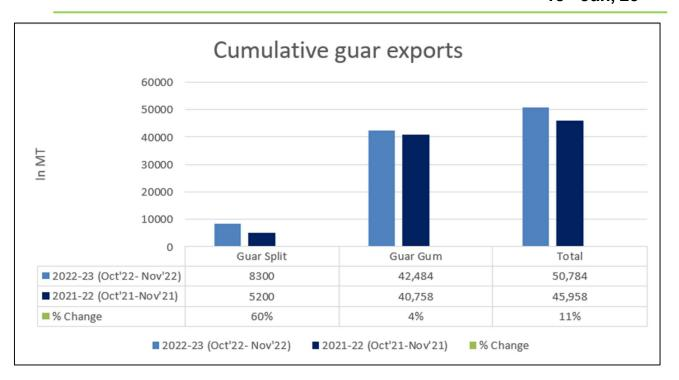
Countries	Guar gum exported in Nov '22(MT)	Guar gum export (% Share)
USA	7975	39.84%
RUSSIA	2776	13.87%
GERMANY	1650	8.24%
CHINA	852	4.26%
CANADA	739	3.69%
AUSTRALIA	621	3.10%
UNITED KINGDOM	441	2.20%
BRAZIL	434	2.17%
ITALY	417	2.08%
DOMINICAN REPUBLIC	378	1.89%
UAE	266	1.33%
POLAND	254	1.27%
TURKEY	227	1.13%
FRANCE	222	1.11%
THAILAND	219	1.10%
OTHERS	2546	12.72%
TOTAL	20018	100.00%

expect Guar gum export in Dec '22 around 22,000-25,000 tonnes.

Total Cumulative Guar exportsOct-Nov '22 went up by 11% to
0.50 Lakh tonnes as compared to
0.45 Lakh tonnes previous year
same period.

Attributes	2022	2-23 (Oct'22- Nov'22)	20	21-22 (Oct'21-Nov'21)	% C	hange
Guar Split		8300		5200		60%
Guar Gum		42,484		40,758		4%
Total		50,784		45,958		11%

Guar Daily Fundamental Report 18th Jan, 23



NCDEX Futures Market

NCDEX-FUTURES MARKET – Guar Seed									
Contract	% chg	Open	High	Low	Close	Volume	Change	OI	Change
Feb-23	-0.47	6,360	6,389	6,314	6,335	20,400	16775	78685	76925
Mar-23	-0.33	6,411	6,455	6,400	6,410	1,225	-35635	3540	-77300

NCDEX-FUTURES MARKET- Guar Gum									
Contract	% chg	Open	High	Low	Close	Volume	Change	OI	Change
Feb-23	-0.07	13880	13940	13650	13798	8910	7925	52875	52235
Mar-23	-0.61	13942	14081	13930	13930	360	-15820	495	-52085



Guar Daily Fundamental Report 18th Jan, 23

Guar seed Stock Position:							
	Demat	In-Process	Total				
Stocks	16-Jan-23	16-Jan-23	16-Jan-23				
Bikaner	19204	3864	23068				
Deesa	-	-	0				
Sri Ganganagar	740	30	770				
Jodhpur	1009	226	1235				
Nokha	-	-	-				

Guar Gum Stock Position:						
Stocks	Demat	In-Process	Total			
	16-Jan-23	16-Jan-23	16-Jan-23			
Deesa	75	0	75			
Bikaner	2944	130	3074			
Jodhpur	13799	561	14360			
Nokha	1462	10	1472			
Sri Ganganagar	135	0	135			

Churi and Korma Pr	17-Jan-23	
Commodity	Centre	Rs. /75 kg.
Churi	Jodhpur	2100
Korma	Jodhpur	3000



Guar Daily Fundamental Report 18th Jan, 23

Guar seed EDD:								
	10-Jan-23	10-Feb-23	10-Mar-23	10-Apr-23	10-May-23			
Bikaner	0	1395	199	190	60			
Deesa	-	-	-	-	-			
Sri Ganganagar	0	-	-	-	15			
Jodhpur	=	-	-	-	-			
Nokha	-	-	-	-	-			

Guar Gum EDD:								
	10-Jan-23	10-Feb-23	10-Mar-23	10-Apr-23	10-May-23			
Deesa	=	-	-	-	-			
Bikaner	0	129	189	228	60			
Jodhpur	-	557	69	139	189			
Nokha	-	45	40	20	50			
Sri Ganganagar	-	115	-	-	-			

Guar Seed Prices at Key Spot Markets:							
Commodity	District	Combre	Prices (Prices (Rs/Qtl)			
Guar Seed	District	Centre	17-Jan-23	16-Jan-23	Change		
	Jodhpur	Jodhpur (Loose)	6400	6400	Unch		
	Joanpur	Jodhpur (Delivery)	6720	6720	Unch		
		Sri-Ganganagar (Loose)	6000	6050	-50		
	Sri-Ganganagar	Sri-Ganganagar (Delivery)	6150	6200	-50		
		Rawla (Loose)	NA	NA	-		
Daiosthon		Gharsana (Loose)	NA	NA	-		
Rajasthan		Raisinghnagar (Loose)	6050	6200	-150		
		Bikaner (Loose)	6075	6150	-75		
		Bikaner (Delivery)	6379	6458	-79		
	Bikaner	Nokha (Loose)	6100	6150	-50		
		Nokha (Delivery)	6405	6458	-53		
		Khajuwala (Loose)	6050	6100	-50		



Guar Daily Fundamental Report 18th Jan, 23

		Khajuwala (Delivery)	6353	6405	-53
		Lunkaransar (Loose)	6300	6353	-53
-	Hanumangarh	Hanumangarh (Loose)	6050	6000	50
		Hanumangarh (Delivery)	6353	6300	53
		Nohar (Loose)	NA	NA	-
		Pilibanga (Loose)	NA	NA	-
	Nagaur	Nagaur (Loose)	6050	6000	50
	Churu	Churu (Delivery)	NR	NR	-
	Alwar	Alwar (Loose)	NR	NR	-
	Hisar	Adampur (Loose)	6100	6100	Unch
		Adampur (Delivery)	6405	6405	Unch
	Bhiwani	Bhiwani (Delivery)	6250	6350	-100
	Diliwani	Siwani (Loose)	6100	6150	-50
Haryana	Sirsa	Sirsa (Loose)	6100	5975	125
		Dhabwali (Loose)	6125	6000	125
		Dhabwali (Delivery)	6431	6300	131
		Ellanabad (Loose)	NA	5966	-
	Fatehabad	Fatehabad (Loose)	5900	5800	100
	Banaskantha	Deesa (Loose)	NR	NR	-
Gujarat	Patan	Patan (Loose)	NR	6130	-
	Rajkot	Rajkot (Loose)	6235	6360	-125
	Jamnagar	Dhrol (Loose)	NR	NR	-
Madhya Pradesh	Gwalior	Dabra (Loose)	NA	NA	-
Guar Gum					
	Jodhpur	Jodhpur	14000	14000	Unch
Rajasthan	Alwar	Alwar	NR	NR	-
	Hanumangarh	Nohar	NA	NA	-
Haryana	Bhiwani	Bhiwani	13650	14100	-450
	Sirsa	Sirsa	13800	14000	-200
		Dhabwali	13800	14000	-200
		Ellanabad	NA	13800	-
	Fatehabad	Fatehabad	13800	14000	-200

Guar Seed Arrivals in Key Centers								
Commodity	District	Centre	Arrivals (Quintals)		Change			
Guar Seed			17-Jan-23	16-Jan-23	Change			
Rajasthan	Jodhpur	Jodhpur	200	200	Unch			
	Sri-Ganganagar	Sri-Ganganagar	200	200	Unch			
		Rawla	NA	NA	-			



Guar Daily Fundamental Report 18th Jan, 23

I .	ı	I.			
		Gharsana	NA	NA	-
		Raisinghnagar	250	200	50
		Bikaner	1500	1000	500
	Bikaner	Nokha	1000	1000	Unch
	Dikarier	Khajuwala	1500	1000	500
	Hanumangarh	Lunkaransar	1200	1500	-300
		Hanumangarh	100	100	Unch
		Nohar	NA	NA	-
		Pilibanga	NA	NA	-
	Nagaur	Nagaur	300	NA	-
	Churu	Churu	NR	NR	-
	Alwar	Alwar	NR	NR	-
Haryana	Hisar	Adampur	500	1000	-500
	DL:	Bhiwani	100	200	-100
	Bhiwani Sirsa	Siwani	400	400	Unch
		Sirsa	350	400	-50
		Dhabwali	NA	20	-
		Ellanabad	NA	560	-
	Fatehabad	Fatehabad	50	50	Unch
Gujarat	Banaskantha	Deesa	NR	NR	-
	Patan	Patan	NR	20	-
	Rajkot	Rajkot	400	1200	-800
	Jamnagar	Dhrol	NR	NR	-
Madhya Pradesh	Gwalior	Dabra	NA	NA	-
Total Arrivals/Above Markets		8050	9050	-1000	

Disclaimer

The information and opinions contained in the document have been compiled from sources believed to be reliable. The company does not warrant its accuracy, completeness and correctness. Use of data and information contained in this report is at your own risk. This document is not, and should not be construed as, an offer to sell or solicitation to buy any commodities. This document may not be reproduced, distributed or published, in whole or in part, by any recipient hereof for any purpose without prior permission from the Company. IASL and its affiliates and/or their officers, directors and employees may have positions in any commodities mentioned in this document (or in any related investment) and may from time to time add to or dispose of any such commodities (or investment). Please see the detailed disclaimer at http://www.agriwatch.com/Disclaimer.asp© 2023 Indian Agribusiness Systems Limited