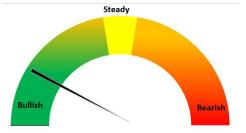


Today's Update

Today, the Guar seed Jodhpur delivery prices remained steady at INR 6,011/Qtl. as compared to the previous day. However, in other cash markets, Guar seed traded with *mixed* sentiments.

In Rajasthan, the arrivals went up to 3,250 qtl. Vs 3,150 qtl. previous day. While, in Haryana the arrivals went up to 3,100 qtl. Vs 2,280 qtl. previous day.

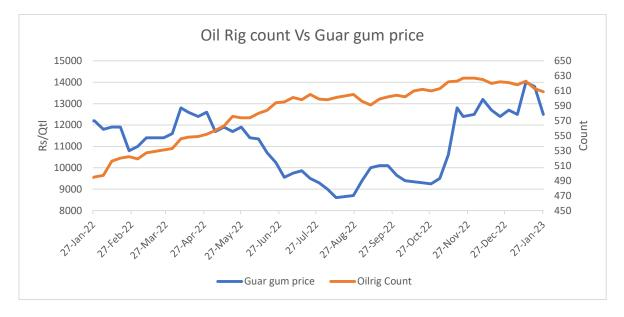


Jodhpur Guar seed delivery prices are expected to trade in the range of Rs. 5,600-6,300/Qtl. in near term amid the weak sentiments in the market.

Month till date, Guar seed Jodhpur delivery prices went up by 29% at Rs. 6,011/qtl. as compared to October month closing at Rs. 4,673/qtl. while seed prices this week went marginally down by 0.45%. The Guar gum prices went up by 38% at Rs. 12,700/qtl. as compared to October month closing at Rs. 9,200/qtl., while the gum prices slumped by 8.5% this week due to good demand in the market.

Oilrig Count Vs Guar gum Prices

As on 27th Jan '2023, as per data released by Baker Hughes, the number of oilrigs in USA decreased by 4 to 609 as compared to the previous week at 613.



WTI Crude Oil

WTI Crude Oil 3rd Feb '23	% Change
03rd Feb '23	-0.13%
1 Week	-4.75%
Month till date	-1.64%



Guar Split Exports

India's Guar split exports increased in the month of December '2022 by 21% to 5,440 MT as compared to 4,500 MT previous month. While, the Guar split shipments went up by 66% in December '22 compared to the same period last year. Out of the total exports, around 3,400 MT (62.5%) was bought by

Country	Guar Split exported in Dec '22 (MT)	% Share
CHINA	3400	62.50%
USA	1520	27.94%
GERMANY	220	4.04%
NETHERLANDS	120	2.21%
SWITZERLAND	120	2.21%
CANADA	60	1.10%
Grand Total	5440	100.00%

China, 1520 MT (28%) bought by the USA, 220 MT (4.04%) by Germany, 120 MT by Netherlands as well as by Switzerland both and 60 MT by Canada.

Guar Gum Exports: India's Guar gum exports increased in the month of December '2022 by 16% to 23,136 MT compared to 20,018 MT in the previous month. However, the gum shipments went down by 8% in December 2022 as compared to the same period last year. Out of the total exported quantity, around 10,734 MT (46.4%) was bought by the US, 2,412 MT (10.42%) by Russia, 2,365 MT (10.22%) by Germany, 658 MT

COUNTRIES	Guar gu	m exported in Dec '22(MT)	Guar g	um export (% Share)
USA		10734		46.40%
RUSSIA		2412		10.42%
GERMANY		2365		10.22%
CHINA		658		2.84%
UK		561		2.42%
TURKEY		467		2.02%
ITALY		464		2.01%
CANADA		436		1.89%
BRAZIL		392		1.69%
ALGERIA		370		1.60%
AUSTRALIA		347		1.50%
NETHERLANDS		333		1.44%
SOUTH AFRICA		326		1.41%
BELGIUM		320		1.38%
OTHERS		2950		12.75%
TOTAL		23136		100%

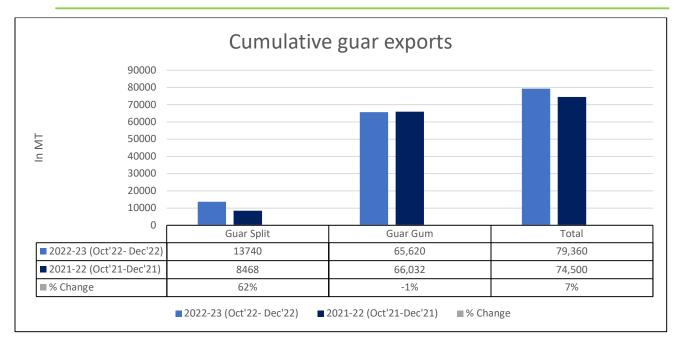
(2.84%) by China and 561 MT (2.42%) by UK. We expect Guar gum export in Jan '22 to be around 22,000-25,000 tonnes.

Total Cumulative Guar Exports: In the Oct-Dec '22 period, the total cumulative guar exports went up by 7% to 0.79 Lakh tonnes as

Attributes	2022-23 (Oct'22- Dec'22)		20	21-22 (Oct'21-Dec'21)	% Change	
Guar Split		13740		8468		62%
Guar Gum		65, <mark>620</mark>		66,032		-1%
Total		79,360		74,500		7%

compared to 0.74 Lakh tonnes previous year same period. While the cumulative guar split exports increased by 62%, but the guar gum exports went down by 1% in the period concerned.





NCDEX Futures Market

NCDEX-FUTURES MARKET – Guar Seed									
Contract	% chg	Open	High	Low	Close	Volume	Change	OI	Change
Feb-23	-	-	-	-	-	-	-	-	-
Mar-23	-	-	-	-	-	-	-	-	-

NCDEX-FUTURES MARKET- Guar Gum									
Contract	% chg	Open	High	Low	Close	Volume	Change	OI	Change
Feb-23	-	-	-	-	-	-	-	-	-
Mar-23	-	-	-	-	-	-	-	-	-



Guar seed Stock Position:							
_	Demat	In-Process	Total				
Stocks	03-Feb-23	03-Feb-23	03-Feb-23				
Bikaner	27147	160	27307				
Deesa	-	-	0				
Sri Ganganagar	871	0	871				
Jodhpur	1445	0	1445				
Nokha	-	-	-				

Guar Gum Stock Position:							
Charles	Demat	In-Process	Total				
Stocks	03-Feb-23	03-Feb-23	03-Feb-23				
Deesa	75	0	75				
Bikaner	2496	199	2695				
Jodhpur	15213	50	15263				
Nokha	1437	0	1437				
Sri Ganganagar	20	0	20				

Churi and Korma Pr	04-Feb-23	
Commodity	Centre	Rs. /75 kg.
Churi	Jodhpur	2100
Korma	Jodhpur	2925

Guar seed EDD:								
	10-Feb-23	10-Mar-23	10-Apr-23	10-May-23	10-Jun-23			
Bikaner	1395	199	190	60	60			
Deesa	-	-	-	-	-			
Sri Ganganagar	-	-	-	5	-			



Jodhpur	-	-	-	-	-
Nokha	-	-	-	-	-

Guar Gum EDD:	Guar Gum EDD:								
	10-Feb-23	10-Mar-23	10-Apr-23	10-May-23	10-Jun-23				
Deesa	_	-	-	-	-				
Bikaner	-	30	119	60	190				
Jodhpur	298	69	139	189	1283				
Nokha	25	30	20	50	90				
Sri Ganganagar	15	-	-	-	-				

Guar Seed Prices at Key Spot Markets:						
Commodity Guar Seed	District	Centre	Prices	Prices (Rs/Qtl)		
	District		4-Feb-23	3-Feb-23	Change	
Rajasthan	Lodhnur	Jodhpur (Loose)	5725	5725	Unch	
	Jodhpur	Jodhpur (Delivery)	6011	6011	Unch	
		Sri-Ganganagar (Loose)	5700	5750	-50	
		Sri-Ganganagar (Delivery)	5850	5900	-50	
	Sri-Ganganagar	Rawla (Loose)	NA	NA	-	
		Gharsana (Loose)	NA	NA	-	
		Raisinghnagar (Loose)	5650	5700	-50	
		Bikaner (Loose)	5850	5850	Unch	
	Bikaner	Bikaner (Delivery)	6143	6143	Unch	
		Nokha(Loose)	5800	5750	50	
		Nokha (Delivery)	6090	6038	53	
		Khajuwala (Loose)	5850	5850	Unch	
		Khajuwala (Delivery)	6143	6143	Unch	
		Lunkaransar (Loose)	6090	6038	52.5	
	Hanumangarh	Hanumangarh (Loose)	5700	5700	Unch	
		Hanumangarh (Delivery)	5985	5985	Unch	
		Nohar (Loose)	NA	NA	-	
		Pilibanga (Loose)	NA	NA	-	



	Nagaur	Nagaur (Loose)	5650	5700	-50
	Churu	Churu (Delivery)	5950	5850	100
	Alwar	Alwar (Loose)	5700	5600	100
	Hisar	Adampur (Loose)	5800	5700	100
		Adampur (Delivery)	6090	5985	105
	Bhiwani	Bhiwani (Delivery)	NR	5950	-
		Siwani (Loose)	5950	5925	25
Haryana	Sirsa	Sirsa (Loose)	5775	5750	25
		Dhabwali (Loose)	5715	5800	-85
		Dhabwali (Delivery)	6001	6090	-89
		Ellanabad (Loose)	NA	5800	-
	Fatehabad	Fatehabad (Loose)	5650	5600	50
	Banaskantha	Deesa (Loose)	NA	NA	-
	Patan	Patan (Loose)	5625	5755	-130
Gujarat	Rajkot	Rajkot (Loose)	5800	5775	25
	Jamnagar	Dhrol (Loose)	5550	NA	-
Madhya Pradesh	Gwalior	Dabra (Loose)	5300	5300	Unch
Guar Gum					
	Jodhpur	Jodhpur	12700	12700	Unch
Rajasthan	Alwar	Alwar	12900	12700	200
	Hanumangarh	Nohar	NA	NA	-
Haryana	Bhiwani	Bhiwani	NR	13450	-
	Sirsa	Sirsa	12800	12900	-100
		Dhabwali	12800	12900	-100
		Ellanabad	NA	12900	-
	Fatehabad	Fatehabad	12800	12800	Unch

Guar Seed Arrivals in Key Centers						
Commodity	District	Centre	Arrivals (Quintals)		Change	
Guar Seed			4-Feb-23	3-Feb-23	Change	
	Jodhpur	Jodhpur	NA	NA	-	
	Sri-Ganganagar	Sri-Ganganagar	200	200	Unch	
		Rawla	NA	NA	-	
		Gharsana	NA	NA	-	
Rajasthan		Raisinghnagar	100	120	-20	
	Bikaner	Bikaner	1000	1000	Unch	
		Nokha	500	700	-200	
		Khajuwala	300	200	100	
		Lunkaransar	1000	700	300	



	1	1	50	20	
		Hanumangarh	50	30	20
	Hanumangarh	Nohar	NA	NA	-
		Pilibanga	NA	NA	-
	Nagaur	Nagaur	NA	NA	-
	Churu	Churu	100	200	-100
	Alwar	Alwar	NA	NA	-
	Hisar	Adampur	800	1000	-200
		Bhiwani	NR	200	-
	Bhiwani Sirsa	Siwani	600	700	-100
Haryana		Sirsa	800	1000	-200
		Dhabwali	80	200	-120
		Ellanabad	Na	300	-
	Fatehabad	Fatehabad	NA	NA	-
	Banaskantha	Deesa	NA	NA	-
Gujarat	Patan	Patan	6	37	-31
	Rajkot	Rajkot	70	20	50
	Jamnagar	Dhrol	3	NA	-
Madhya Pradesh	Gwalior	Dabra	NA	NA	-
Total Arrivals/Above Markets		5609	6607	-999	

Disclaimer

The information and opinions contained in the document have been compiled from sources believed to be reliable. The company does not warrant its accuracy, completeness and correctness. Use of data and information contained in this report is at your own risk. This document is not, and should not be construed as, an offer to sell or solicitation to buy any commodities. This document may not be reproduced, distributed or published, in whole or in part, by any recipient hereof for any purpose without prior permission from the Company. IASL and its affiliates and/or their officers, directors and employees may have positions in any commodities mentioned in this document (or in any related investment) and may from time to time add to or dispose of any such commodities (or investment). Please see the detailed disclaimer at http://www.agriwatch.com/Disclaimer.asp© 2023 Indian Agribusiness Systems Limited