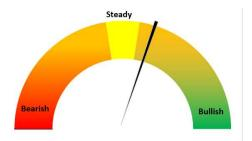


Today's Update

Today, the Guar seed Jodhpur delivery prices remained steady at INR 5,702 as compared to previous day. While in other cash markets, guar seed traded with mixed sentiments.

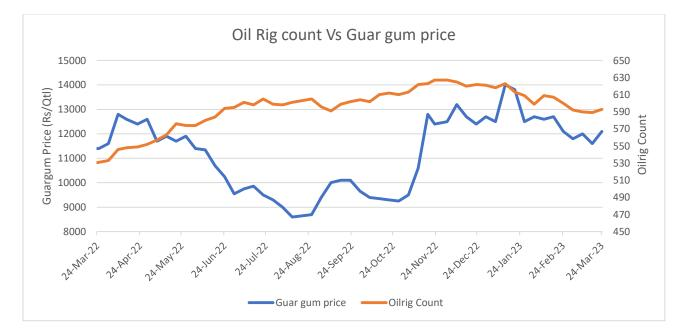
In Rajasthan, the arrivals went down to 1,720 qtl. Vs 2,490 qtl. previous day. In Haryana too, the arrivals went down to 1,850 qtl. Vs 2,550 qtl. previous day.



Jodhpur Guar seed delivery prices are expected to trade in the range of Rs. 5,500-5,800/Qtl. in near term amid the steady sentiments in the market.

Oilrig Count

As on 24th Mar '2023, as per data released by Baker Hughes, the number of oilrigs in USA increased by 4 to 593 as compared to the previous week at 589. The guar gum prices also went up by 4.3% during the previous week.



WTI Crude Oil

WTI Crude oil 24th Mar '23	% Change
24th Mar '23	-3.49%
1 Week	0.22%
Month till date	-12.98%



Guar Split Exports

India's guar split exports increased in the month of Feb '2023 by 19% to 4,420 tonnes compared to 3,711 tonnes previous month at an average FoB

COUNTRIES		Guar Split Exported in Feb '23 (MT)	% Share
CHINA	AW AGRIWATCH	4100	92.76%
SWITZERLAND		60	1.36%
USA		260	5.88%
TOTAL		4420	100%

of US \$1,843 per tonne in the month of Feb '23 compared to US \$1,936 per tonne previous month. However, the guar split shipments went down by 19% in Feb '23 compared to the same period last year. Of the total exported quantity, 4,100 tonnes bought by China, US 260 tonnes and Switzerland 60 tonnes.

Guar Gum Exports

India's guar gum exports decreased in the month of February 2023 by 13% to 18,488 tonnes compared to 21,326 tonnes during previous month at an average FoB of US \$1,558 per tonne in the month of Feb '2023 as compared to US \$1,482 per tonne previous month. Further, the gum shipments were marginally down by 0.1% in Feb '2023 as compared to the corresponding year. Out of the total exported quantity, around 5,448 tonnes bought by USA,

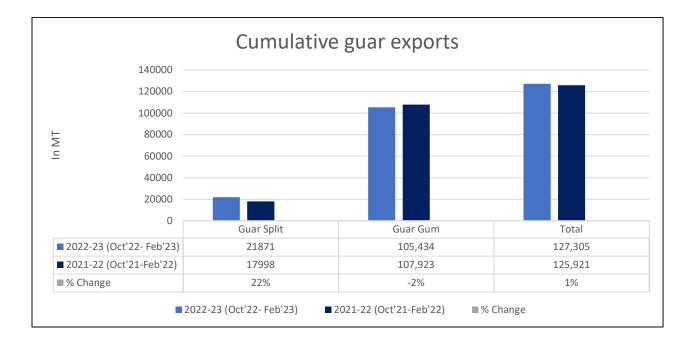
COUNTRIES	Guar Gum Exported in Feb '23(MT)	Guar gum export (% Share)
USA	5448	29.47%
RUSSIA	3726	20.16%
GERMANY	2552	13.80%
CANADA AGRIWATO	936	5.06%
CHINA	740	4.00%
AUSTRALIA	479	2.59%
BRAZIL	380	2.05%
DENMARK	357	1.93%
UK	346	1.87%
INDONESIA	322	1.74%
SAUDI ARABIA	287	1.56%
THAILAND	251	1.36%
SOUTH AFRICA	235	1.27%
POLAND	224	1.21%
ITALY	201	1.09%
OTHERS	2003	10.83%
TOTAL	18488	100%

Russia 3,726 tonnes, Germany 2,552 tonnes, Canada 936 tonnes, China 740 tonnes and Australia 770 tonnes.

Total Cumulative Guar Exports: In the Oct '22-Feb '23 Guar exports went up by 1% to 1.27 Lakh tonnes as compared to 1.25 Lakh tonnes previous year same period. Guar Gum went down by 2% while guar split went up by 22%.

Attributes	2022-23 (Oct'22- Feb'23)	2021-22 (Oct'21-Feb'22)	% Change
Guar Split	21871	17998	22%
Guar Gum	105,434	107,923	-2%
Total	127,305	125,921	1%





NCDEX Futures Market

NCDEX-FUTURES MARKET – Guar Seed									
Contract	% chg	Open	High	Low	Close	Volume	Change	OI	Change
Apr-23	-	-	-	-	-	-	-	-	-
May-23	-	-	-	-	-	-	-	-	-

NCDEX-FU1	NCDEX-FUTURES MARKET- Guar Gum								
Contract	% chg	Open	High	Low	Close	Volume	Change	OI	Change
Apr-23	-	-	-	-	-	-	-	-	-
May-23	-	-	-	-	-	-	-	-	-



Guar seed Stock Position:						
	Demat	In-Process	Total			
Stocks	24-Mar-23	24-Mar-23	24-Mar-23			
Bikaner	27949	0	27949			
Deesa	-	-	0			
Sri Ganganagar	927	0	927			
Jodhpur	1445	0	1445			
Nokha	-	-	_			

Guar Gum Stock Position:						
Charles	Demat	In-Process	Total			
Stocks	24-Mar-23	24-Mar-23	24-Mar-23			
Deesa	75	0	75			
Bikaner	3115	20	3135			
Jodhpur	15617	80	15697			
Nokha	1098	20	1118			
Sri Ganganagar	20	0	20			

Churi and Korma Pr	25-Mar-23	
Commodity	Centre	Rs. /75 kg.
Churi	Jodhpur	2200
Korma	Jodhpur	3000

Guar seed EDD:					
	10-Apr-23	10-May-23	10-Jun-23	10-Jul-23	10-Aug-23
Bikaner	190	60	60	248	5688
Deesa	-	-	-	-	-



Sri Ganganagar	-	-	-	70	161
Jodhpur	-	-	-	30	582
Nokha	-	-	-	-	-

Guar Gum EDD:								
	10-Apr-23	10-May-23	10-Jun-23	10-Jul-23	10-Aug-23			
Deesa	-	-	-	-	-			
Bikaner	70	60	190	624	378			
Jodhpur	104	189	1283	875	2845			
Nokha	-	50	90	60	380			
Sri Ganganagar	-	-	-	20	-			

Guar Seed Prices at Key Spot Markets:						
Commodity Guar Seed	District	Centre	Prices (Rs/Qtl)		Channes	
	District		25-Mar-23	24-Mar-23	Change	
Rajasthan	ladhaur	Jodhpur (Loose)	5430	5430	Unch	
	Jodhpur	Jodhpur (Delivery)	5702	5702	Unch	
		Sri-Ganganagar (Loose)	5350	5350	Unch	
		Sri-Ganganagar (Delivery)	5500	5500	Unch	
	Sri-Ganganagar	Rawla (Loose)	5350	5500	-150	
		Gharsana (Loose)	5350	5500	-150	
		Raisinghnagar (Loose)	5280	5300	-20	
		Bikaner (Loose)	5400	5450	-50	
		Bikaner (Delivery)	5670	5723	-53	
		Nokha(Loose)	5350	5350	Unch	
	Bikaner	Nokha (Delivery)	5618	5618	Unch	
		Khajuwala (Loose)	5500	5450	50	
		Khajuwala (Delivery)	5775	5723	53	
		Lunkaransar (Loose)	5670	5670	Unch	
	Hanumangarh	Hanumangarh (Loose)	5400	5400	Unch	
		Hanumangarh (Delivery)	5670	5670	Unch	
		Nohar (Loose)	NA	NA	-	



		Pilibanga (Loose)	NA	5325	-
	Nagaur	Nagaur (Loose)	5450	5490	-40
	Churu	Churu (Delivery)	NR	NR	-
	Alwar	Alwar (Loose)	NR	NR	-
	Hisar	Adampur (Loose)	5350	5350	Unch
		Adampur (Delivery)	5618	5618	Unch
	Bhiwani	Bhiwani (Delivery)	5500	5525	-25
		Siwani (Loose)	5550	5450	100
Haryana	Sirsa	Sirsa (Loose)	5275	5300	-25
		Dhabwali (Loose)	5400	5375	25
		Dhabwali (Delivery)	5670	5644	26
		Ellanabad (Loose)	5400	5440	-40
	Fatehabad	Fatehabad (Loose)	5350	5400	-50
	Banaskantha	Deesa (Loose)	5300	5300	Unch
0	Patan	Patan (Loose)	NA	NA	-
Gujarat	Rajkot	Rajkot (Loose)	NA	NA	-
	Jamnagar	Dhrol (Loose)	NA	NA	-
Madhya Pradesh	Gwalior	Dabra (Loose)	NA	NA	-
Guar Gum					
	Jodhpur	Jodhpur	12100	12100	Unch
Rajasthan	Alwar	Alwar	NR	NR	-
	Hanumangarh	Nohar	NA	NA	-
Haryana	Bhiwani	Bhiwani	11700	11850	-150
	Sirsa	Sirsa	11600	11900	-300
		Dhabwali	11900	11800	100
		Ellanabad	11500	11900	-400
	Fatehabad	Fatehabad	12000	12000	Unch

Guar Seed Arrivals in Key Centers						
Commodity	District	Centre	Arrivals (Quintals)		Change	
Guar Seed			25-Mar-23	24-Mar-23	Change	
Rajasthan	Jodhpur	Jodhpur	NA	NA	-	
	Sri-Ganganagar	Sri-Ganganagar	200	200	Unch	
		Rawla	NA	NA	-	
		Gharsana	NA	NA	-	
		Raisinghnagar	50	100	-50	
	Bikaner	Bikaner	500	500	Unch	
		Nokha	300	350	-50	
		Khajuwala	100	150	-50	



	1	1 .	1 1	1	
		Lunkaransar	500	700	-200
		Hanumangarh	70	50	20
	Hanumangarh	Nohar	NA	NA	-
		Pilibanga	0	40	-40
	Nagaur	Nagaur	NA	400	-
	Churu	Churu	NR	NR	-
	Alwar	Alwar	NR	NR	-
	Hisar	Adampur	800	800	Unch
		Bhiwani	200	200	Unch
	Bhiwani Sirsa	Siwani	250	350	-100
Haryana		Sirsa	500	400	100
		Dhabwali	50	50	Unch
		Ellanabad	50	400	-350
Gujarat	Fatehabad	Fatehabad	NA	NA	-
	Banaskantha	Deesa	NA	NA	-
	Patan	Patan	NA	NA	-
	Rajkot	Rajkot	NA	NA	-
	Jamnagar	Dhrol	NA	NA	-
Madhya Pradesh	Gwalior	Dabra	NA	NA	-
Total Arrivals/Above Markets		3570	4690	-1120	

Disclaimer

The information and opinions contained in the document have been compiled from sources believed to be reliable. The company does not warrant its accuracy, completeness and correctness. Use of data and information contained in this report is at your own risk. This document is not, and should not be construed as, an offer to sell or solicitation to buy any commodities. This document may not be reproduced, distributed or published, in whole or in part, by any recipient hereof for any purpose without prior permission from the Company. IASL and its affiliates and/or their officers, directors and employees may have positions in any commodities mentioned in this document (or in any related investment) and may from time to time add to or dispose of any such commodities (or investment). Please see the detailed disclaimer at http://www.agriwatch.com/Disclaimer.asp© 2023 Indian Agribusiness Systems Limited.