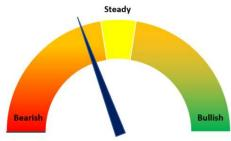
#### **Today's Update**

Today, many mandis were closed due to festival. Overall, steady sentiment was seen in the markets.

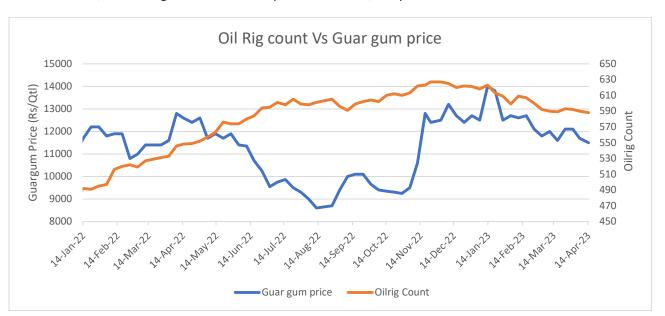
In Rajasthan, the arrivals went down to 190 qtl. Vs 1,385 qtl. previous day. In Haryana too, the arrivals went down to 370 qtl. Vs 1,460 qtl. previous day.

Jodhpur Guar seed delivery prices are expected to trade in the range of Rs. 5,500-5,800/Qtl. in near term amid the bearish sentiments in the market.



#### **Oilrig Count**

As on 14th Apr '2023, as per data released by Baker Hughes, the number of oilrigs decreased by 2 in USA at 588 during the week as compared to 590 the previous week. The guar gum prices also went down by 1.7% at INR 11,500 during the week as compared to INR 11,700 previous week.



#### **WTI Crude Oil**

Globally, the refinery intakes have been decreasing since November 2022 after reaching a peak, which is followed by heavy maintenance activities around February that further dampened demand. While US refiners have resumed operations, the refinery maintenance peaks in Asia are expected to continue to depress demand in the coming weeks. Despite the recent reopening of China, it has not been enough to reverse the downward trend in global refinery intakes. So, in the coming weeks, the crude oil prices are expected to go down amid the poor demand and therefore the guar gum is likely to trade with bearish sentiments.

WTI Crude oil 21st Apr '23	% Change			
21st Apr '23	0.47%			
1 Week	-5.87%			
Month till date	2.66%			

**Guar Exports: March 2023** 

**Guar Split Exports**: India's guar split exports went down in the month of Mar '2023 by 32% to 3,010 tonnes compared to 4,420 tonnes in Feb '23 at an average FoB of US \$1,646 per tonne in the month of Mar '23 compared to US

COUNTRIES	Guar Split Exported in Mar '23 (MT)	% Share
CHINA	2560	85.05%
ITALY AGRIWATCH	10	0.33%
NETHERLANDS	180	5.98%
SWITZERLAND	60	1.99%
USA	200	6.64%
TOTAL	3010	100%

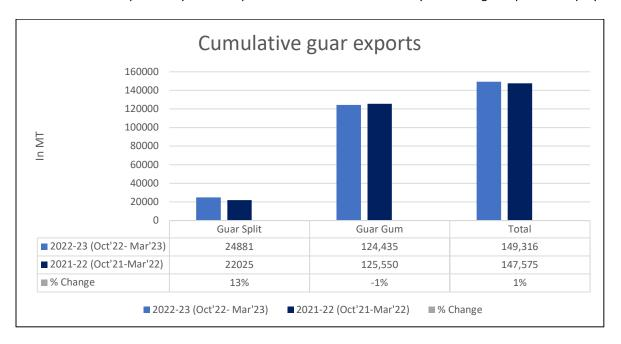
\$1,843 per tonne previous month. The guar split shipments went down by 25% in Mar '23 compared to the same period last year. Of the total exported quantity, 2,560 tonnes bought by China, US 200 tonnes, Netherlands 180 tonnes, Switzerland 60 tonnes and Italy 10 tonnes.

Guar Gum Exports: India's guar gum exports increased in the month of March 2023 by 2.7% to 19,001 tonnes compared to 18,488 tonnes during February at an average FoB of US \$1,554 per tonne in the month of Mar '2023 as compared to US \$1,558 per tonne previous month. Further, the gum shipments went up by 8% in Mar '2023 as compared to the corresponding year. Out of the total exported quantity, around 3,051 tonnes bought by USA, Russia bought 2,980 tonnes, China 2,069, Germany 1,888 tonnes,

COUNTRIES	<b>Guar Gum</b>	Exported in Mar '23( MT)	Guar Gum export (% Share)
USA		3051	16.06%
RUSSIA		2980	15.68%
CHINA	RIWATCH	2069	10.89%
GERMANY		1888	9.94%
CANADA		1181	6.21%
AUSTRALIA		828	4.36%
ITALY		816	4.29%
TURKEY		594	3.13%
NETHERLANDS		594	3.13%
INDONESIA		508	2.67%
THAILAND		425	2.24%
ARGENTINA		402	2.12%
BRAZIL		346	1.82%
FRANCE		323	1.70%
ALGERIA		320	1.68%
OTHERS		2676	14.09%
TOTAL		19001	100%

Canada 1,181 tonnes, Australia 828 tonnes and Italy 816 tonnes.

**Total Cumulative Guar Exports:** In the Oct '22- Mar' 23 Guar exports went up by 1% to 1.49 Lakh tonnes as compared to 1.47 Lakh tonnes previous year same period. Guar Gum went down by 1% while guar split went up by 13%.



#### **NCDEX Futures Market**

NCDEX-FUTURES MARKET – Guar Seed									
Contract	% chg	Open	High	Low	Close	Volume	Change	OI	Change
May-23	-	-	-	-	-	-	-	-	-
Jun-23	-	-	-	-	-	-	-	-	-

NCDEX-FUTURES MARKET- Guar Gum									
Contract	% chg	Open	High	Low	Close	Volume	Change	OI	Change
May-23	-	-	-	-	-	-	-	-	-
Jun-23	-	-	-	-	-	-	-	-	-



Guar seed Stock Position:						
	Demat	In-Process	Total			
Stocks	20-Apr-23	20-Apr-23	20-Apr-23			
Bikaner	26320	0	26320			
Deesa	0	0	0			
Sri Ganganagar	927	0	927			
Jodhpur	1445	0	1445			
Nokha	0	0	0			

Guar Gum Stock Position:						
Stocks	Demat	In-Process	Total			
	20-Apr-23	20-Apr-23	20-Apr-23			
Deesa	75	0	75			
Bikaner	3204	0	3204			
Jodhpur	16299	10	16309			
Nokha	1158	30	1188			
Sri Ganganagar	20	0	20			

Churi and Korma Pr	22-Apr-23	
Commodity	Centre	Rs. /75 kg.
Churi	Jodhpur	2300
Korma	Jodhpur	3000

Guar seed EDD:								
	10-May-23	10-Jun-23	10-Jul-23	10-Aug-23	10-Sep-23			
Bikaner	60	60	248	4334	1704			
Deesa	-	-	-	-	-			



Sri Ganganagar	-	-	70	161	369
Jodhpur	-	-	30	582	179
Nokha	-	-	-	-	-

Guar Gum EDD:							
	10-May-23	10-Jun-23	10-Jul-23	10-Aug-23	10-Sep-23		
Deesa	-	-	-	-	75		
Bikaner	60	190	624	378	329		
Jodhpur	189	1283	875	2845	5218		
Nokha	50	90	60	380	349		
Sri Ganganagar	-	-	20	-	-		

Guar Seed Prices at Key Spot Markets:						
Commodity	District	Control	Prices (	Prices (Rs/Qtl)		
Guar Seed	District	Centre	22-Apr-23	21-Apr-23	Change	
	lodbour	Jodhpur (Loose)	Closed	Closed	-	
	Jodhpur	Jodhpur (Delivery)	Closed	Closed	-	
		Sri-Ganganagar (Loose)	5200	Closed	-	
		Sri-Ganganagar (Delivery)	5350	Closed	-	
	Sri-Ganganagar	Rawla (Loose)	5350	Closed	-	
		Gharsana (Loose)	5350	Closed	-	
		Raisinghnagar (Loose)	NA	NA	-	
		Bikaner (Loose)	Closed	5350	-	
Daiasthan		Bikaner (Delivery)	Closed	5618	-	
Rajasthan		Nokha (Loose)	Closed	5350	-	
	Bikaner	Nokha (Delivery)	Closed	5618	-	
		Khajuwala (Loose)	NA	NA	-	
		Khajuwala (Delivery)	NA	NA	-	
		Lunkaransar (Loose)	Closed	5400	-	
		Hanumangarh (Loose)	5200	5200	Unch	
	Hanumangarh	Hanumangarh (Delivery)	5460	5460	Unch	
	Hanumangarh	Nohar (Loose)	NA	NA	-	
		Pilibanga (Loose)	5200	5200	Unch	



	Nagaur	Nagaur (Loose)	Closed	5225	-
	Churu	Churu (Delivery)	5400	5400	Unch
	Alwar	Alwar (Loose)	5000	5000	Unch
Haryana	Hisar	Adampur (Loose)	5280	5200	80
		Adampur (Delivery)	5544	5460	84
	Bhiwani	Bhiwani (Delivery)	Closed	5400	-
		Siwani (Loose)	Closed	5550	-
	Sirsa	Sirsa (Loose)	5100	5150	-50
		Dhabwali (Loose)	5200	5200	Unch
		Dhabwali (Delivery)	5460	5460	Unch
		Ellanabad (Loose)	5200	5200	Unch
	Fatehabad	Fatehabad (Loose)	5200	5200	Unch
Gujarat	Banaskantha	Deesa (Loose)	NA	NA	-
	Patan	Patan (Loose)	Closed	NA	-
	Rajkot	Rajkot (Loose)	5360	5325	35
	Jamnagar	Dhrol (Loose)	NA	5205	-
Madhya Pradesh	Gwalior	Dabra (Loose)	NA	NA	-
Guar Gum					
Rajasthan	Jodhpur	Jodhpur	Closed	Closed	-
	Alwar	Alwar	11400	11400	Unch
	Hanumangarh	Nohar	NA	NA	-
	Bhiwani	Bhiwani	Closed	11200	-
Haryana	Sirsa	Sirsa	11300	11300	Unch
		Dhabwali	11200	11200	Unch
		Ellanabad	11200	11200	Unch
	Fatehabad	Fatehabad	11200	11200	Unch

Guar Seed Arrivals in Key Centers							
Commodity	District	Centre	Arrivals (Quintals)		Chaman		
Guar Seed			22-Apr-23	21-Apr-23	Change		
Rajasthan	Jodhpur	Jodhpur	Closed	Closed	-		
	Sri-Ganganagar	Sri-Ganganagar	50	Closed	-		
		Rawla	NA	NA	-		
		Gharsana	NA	NA	-		
		Raisinghnagar	NA	NA	-		
	Bikaner	Bikaner	Closed	400	-		
		Nokha	Closed	250	-		
		Khajuwala	NA	NA	-		
		Lunkaransar	Closed	600	-		



	Hanumangarh	Hanumangarh	100	25	75
		Nohar	NA	NA	-
		Pilibanga	40	40	Unch
	Nagaur	Nagaur	Closed	70	-
	Churu	Churu	NA	NA	-
	Alwar	Alwar	NA	NA	-
Haryana	Hisar	Adampur	300	700	-400
	Bhiwani	Bhiwani	Closed	NA	-
		Siwani	Closed	600	-
	Sirsa	Sirsa	10	100	-90
		Dhabwali	30	30	Unch
		Ellanabad	30	30	Unch
	Fatehabad	Fatehabad	NA	NA	-
Gujarat	Banaskantha	Deesa	NA	NA	-
	Patan	Patan	Closed	NA	-
	Rajkot	Rajkot	40	175	-135
	Jamnagar	Dhrol	NA	25	-
Madhya Pradesh	Gwalior	Dabra	0	NA	-
Total Arrivals/Above Markets		600	3045	-2445	

#### Disclaimer

The information and opinions contained in the document have been compiled from sources believed to be reliable. The company does not warrant its accuracy, completeness and correctness. Use of data and information contained in this report is at your own risk. This document is not, and should not be construed as, an offer to sell or solicitation to buy any commodities. This document may not be reproduced, distributed or published, in whole or in part, by any recipient hereof for any purpose without prior permission from the Company. IASL and its affiliates and/or their officers, directors and employees may have positions in any commodities mentioned in this document (or in any related investment) and may from time to time add to or dispose of any such commodities (or investment). Please see the detailed disclaimer at http://www.agriwatch.com/Disclaimer.asp© 2023 Indian Agribusiness Systems Limited.