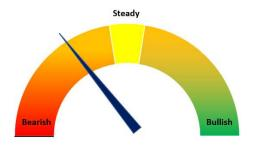
#### **Today's Update**

Today, the Jodhpur guar seed delivery prices remained steady at INR 5,565 as compared to the previous day. While in other cash markets, the guar seed traded with bearish sentiments.

In Rajasthan, the arrivals went down to 1,210 Qtl. Vs 1,550 Qtl. previous day. In Haryana too, the arrivals went down to 960 Qtl. Vs 1,060 Qtl. previous day. Overall, the guar seed arrivals went down by 18% at 2170 Qtl. as compared to 2645 Qtl. previous day.

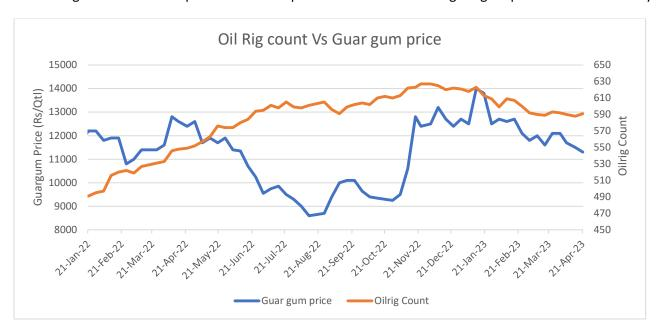


The guar seed and guar gum futures markets are expected to remain steady as there is a lack of new factors to influence them. The demand side fundamentals are not looking favorable as most millers are not making bulk purchases due to sufficient supplies in the market. The limited demand for gum in the export market is likely to exert downward pressure on prices.

Jodhpur Guar seed delivery prices are expected to trade in the range of INR 5,400-5,900/Qtl. and the Guar gum prices are expected to remain in the range of INR 10,500-12,000/Qtl. in near term amid the bearish sentiments in the market.

#### **Oilrig Count**

As on 21st Apr '2023, as per data released by Baker Hughes, the number of oilrigs increased by 3 in USA at 591 during the week as compared to 588 the previous week. While the guar gum prices remained steady.



#### **WTI Crude Oil**

WTI Crude oil 28th Apr '23	% Change			
28th Apr '23	0.47%			
1 Week	-3.28%			
Month till date	-0.66%			

**Guar Exports: March 2023** 

**Guar Split Exports**: India's guar split exports went down in the month of Mar '2023 by 32% to 3,010 tonnes compared to 4,420 tonnes in Feb '23 at an average FoB of US \$1,646 per tonne in the month of Mar '23 compared to US

COUNTRIES	Guar Split Exported in Mar '23 (MT)	% Share
CHINA	2560	85.05%
ITALY AGRIWATCH	10	0.33%
NETHERLANDS	180	5.98%
SWITZERLAND	60	1.99%
USA	200	6.64%
TOTAL	3010	100%

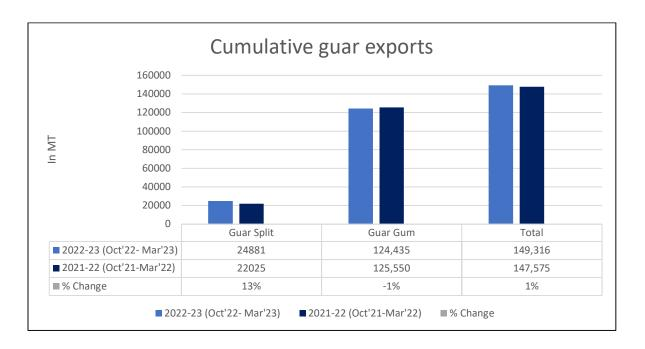
\$1,843 per tonne previous month. The guar split shipments went down by 25% in Mar '23 compared to the same period last year. Of the total exported quantity, 2,560 tonnes bought by China, US 200 tonnes, Netherlands 180 tonnes, Switzerland 60 tonnes and Italy 10 tonnes.

Guar Gum Exports: India's guar gum exports increased in the month of March 2023 by 2.7% to 19,001 tonnes compared to 18,488 tonnes during February at an average FoB of US \$1,554 per tonne in the month of Mar '2023 as compared to US \$1,558 per tonne previous month. Further, the gum shipments went up by 8% in Mar '2023 as compared to the corresponding year. Out of the total exported quantity, around 3,051 tonnes bought by USA, Russia bought 2,980 tonnes, China 2,069, Germany 1,888 tonnes,

COUNTRIES	Guar Gu	ım Exported in Mar '23( MT)	Guar Gum export (% Share)
USA		3051	16.06%
RUSSIA	RIWATCH	2980	15.68%
CHINA	RIWATCH	2069	10.89%
GERMANY		1888	9.94%
CANADA		1181	6.21%
AUSTRALIA		828	4.36%
ITALY		816	4.29%
TURKEY		594	3.13%
NETHERLANDS		594	3.13%
INDONESIA		508	2.67%
THAILAND		425	2.24%
ARGENTINA		402	2.12%
BRAZIL		346	1.82%
FRANCE		323	1.70%
ALGERIA		320	1.68%
OTHERS		<mark>2676</mark>	14.09%
TOTAL		19001	100%

Canada 1,181 tonnes, Australia 828 tonnes and Italy 816 tonnes.

**Total Cumulative Guar Exports:** In the Oct '22- Mar '23 Guar exports went up by 1% to 1.49 Lakh tonnes as compared to 1.47 Lakh tonnes previous year same period. Guar Gum went down by 1% while guar split went up by 13%.



#### **NCDEX Futures Market**

NCDEX-FUTURES MARKET – Guar Seed									
Contract	% chg	Open	High	Low	Close	Volume	Change	OI	Change
May-23	-	-	-	-	-	-	-	-	-
Jun-23	-	-	-	-	-	-	-	-	-

NCDEX-FUTURES MARKET- Guar Gum									
Contract	% chg	Open	High	Low	Close	Volume	Change	OI	Change
May-23	-	-	-	-	-	-	-	-	-
Jun-23	-	-	-	-	-	-	-	-	-



Guar seed Stock Position:						
_	Demat	In-Process	Total			
Stocks	28-Apr-23	28-Apr-23	28-Apr-23			
Bikaner	25527	0	25527			
Deesa	0	0	0			
Sri Ganganagar	927	0	927			
Jodhpur	1445	0	1445			
Nokha	0	0	0			

Guar Gum Stock Position:						
Stocks	Demat	In-Process	Total			
	28-Apr-23	28-Apr-23	28-Apr-23			
Deesa	75	0	75			
Bikaner	3179	0	3179			
Jodhpur	16269	109	16378			
Nokha	1183	20	1203			
Sri Ganganagar	20	0	20			

Churi and Korma Pr	29-Apr-23	
Commodity	Centre	Rs. /75 kg.
Churi	Jodhpur	2500
Korma	Jodhpur	3000

Guar seed EDD:							
	10-May-23	10-Jun-23	10-Jul-23	10-Aug-23	10-Sep-23		
Bikaner	60	60	248	4126	1653		
Deesa	-	-	-	-	-		
Sri Ganganagar	-	-	70	161	369		



Jodhpur	-	-	30	582	179
Nokha	-	-	-	-	-

Guar Gum EDD:							
	10-May-23	10-Jun-23	10-Jul-23	10-Aug-23	10-Sep-23		
Deesa	-	-	-	-	75		
Bikaner	25	190	624	378	329		
Jodhpur	184	1283	875	2845	5218		
Nokha	50	90	60	380	344		
Sri Ganganagar	-	-	20	-	-		

Guar Seed Prices at Key Spot Markets:						
Commodity	District	Combin	Prices (	(Rs/QtI)	Chausa	
Guar Seed	District	Centre	29-Apr-23	28-Apr-23	Change	
	Jodhpur	Jodhpur (Loose)	5300	5300	Unch	
	Joanpur	Jodhpur (Delivery)	5565	5565	Unch	
		Sri-Ganganagar (Loose)	5250	5260	-10	
		Sri-Ganganagar (Delivery)	5400	5410	-10	
	Sri-Ganganagar	Rawla (Loose)	5275	5410	-135	
		Gharsana (Loose)	5275	5410	-135	
		Raisinghnagar (Loose)	NA	NA	-	
		Bikaner (Loose)	5250	5325	-75	
		Bikaner (Delivery)	5513	5591	-79	
Rajasthan		Nokha (Loose)	5225	5275	-50	
	Bikaner	Nokha (Delivery)	5486	5539	-53	
		Khajuwala (Loose)	5400	5400	Unch	
		Khajuwala (Delivery)	5670	5670	Unch	
		Lunkaransar (Loose)	5300	5300	Unch	
		Hanumangarh (Loose)	5050	5150	-100	
	Hanumangarh	Hanumangarh (Delivery)	5303	5408	-105	
	Hanumangarh	Nohar (Loose)	NA	NA	-	
		Pilibanga (Loose)	5200	5200	Unch	
	Nagaur	Nagaur (Loose)	5225	5250	-25	



	Churu	Churu (Delivery)	5200	5200	Unch
	Alwar	Alwar (Loose)	4800	4800	Unch
Haryana	Hisar	Adampur (Loose)	5200	5250	-50
		Adampur (Delivery)	5460	5513	-53
	Bhiwani	Bhiwani (Delivery)	5350	5370	-20
		Siwani (Loose)	5300	5350	-50
	Sirsa	Sirsa (Loose)	5100	5200	-100
		Dhabwali (Loose)	5200	5200	Unch
		Dhabwali (Delivery)	5460	5460	Unch
		Ellanabad (Loose)	5200	5200	Unch
	Fatehabad	Fatehabad (Loose)	5000	5000	Unch
Gujarat	Banaskantha	Deesa (Loose)	5625	5625	Unch
	Patan	Patan (Loose)	NA	NA	-
	Rajkot	Rajkot (Loose)	NA	5205	-
	Jamnagar	Dhrol (Loose)	NA	NA	-
Madhya Pradesh	Gwalior	Dabra (Loose)	NA	NA	-
Guar Gum					
	Jodhpur	Jodhpur	11300	11500	-200
Rajasthan	Alwar	Alwar	11200	11200	Unch
	Hanumangarh	Nohar	NA	NA	-
Haryana	Bhiwani	Bhiwani	10800	10800	Unch
	Sirsa	Sirsa	11000	11000	Unch
		Dhabwali	11000	11000	Unch
		Ellanabad	11000	11000	Unch
	Fatehabad	Fatehabad	11000	11100	-100

Guar Seed Arrivals in Key Centers							
Commodity	District	Centre	Arrivals (Quintals)		Change		
Guar Seed			29-Apr-23	28-Apr-23	Change		
Rajasthan	Jodhpur	Jodhpur	NA	NA	-		
	Sri-Ganganagar	Sri-Ganganagar	100	70	30		
		Rawla	NA	NA	-		
		Gharsana	NA	NA	-		
		Raisinghnagar	NA	NA	-		
	Bikaner	Bikaner	400	400	Unch		
		Nokha	250	250	Unch		
		Khajuwala	150	150	Unch		
		Lunkaransar	200	200	Unch		
	Hanumangarh	Hanumangarh	30	40	-10		



I	I	Nohar	NA	NA	
					-
		Pilibanga	40	40	Unch
	Nagaur	Nagaur	40	400	-360
	Churu	Churu	NA	NA	-
	Alwar	Alwar	NA	NA	-
	Hisar	Adampur	300	300	Unch
Haryana	Dhimari	Bhiwani	100	100	Unch
	Bhiwani Sirsa	Siwani	300	500	-200
		Sirsa	200	100	100
		Dhabwali	30	30	Unch
		Ellanabad	30	30	Unch
Gujarat	Fatehabad	Fatehabad	NA	NA	-
	Banaskantha	Deesa	NA	NA	-
	Patan	Patan	NA	NA	-
	Rajkot	Rajkot	NA	35	-
	Jamnagar	Dhrol	NA	NA	-
Madhya Pradesh	Gwalior	Dabra	NA	NA	-
Total Arrivals/Above Markets		2170	2645	-475	

#### Disclaimer

The information and opinions contained in the document have been compiled from sources believed to be reliable. The company does not warrant its accuracy, completeness and correctness. Use of data and information contained in this report is at your own risk. This document is not, and should not be construed as, an offer to sell or solicitation to buy any commodities. This document may not be reproduced, distributed or published, in whole or in part, by any recipient hereof for any purpose without prior permission from the Company. IASL and its affiliates and/or their officers, directors and employees may have positions in any commodities mentioned in this document (or in any related investment) and may from time to time add to or dispose of any such commodities (or investment). Please see the detailed disclaimer at http://www.agriwatch.com/Disclaimer.asp© 2023 Indian Agribusiness Systems Limited.