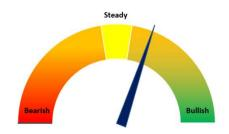


Today's Update

Today, Guar seed Jodhpur delivery price and went up by 3.8% at INR 5,723/Qtl. as compared to the previous day at INR 5,513 amid the acreage shift estimations. In other markets too, guar seed traded with bullish sentiments. The Guar gum Jodhpur price also went up by 5.5% at INR 11,600/Qtl. as compared to the previous day at INR 11,100.



In Rajasthan, the arrivals went up to 2,150 Qtl. Vs 1,420 Qtl. previous day. In Haryana too, the arrivals went up to 2,100 Qtl. Vs 2,050 Qtl. the previous day.

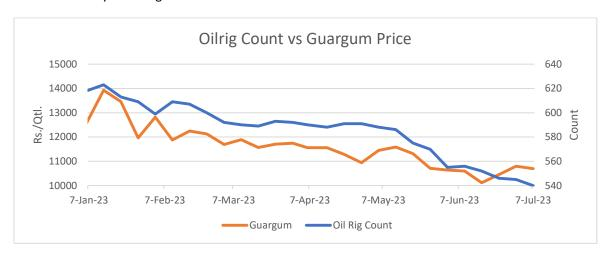
Area under guar is expected to fall in year 2023 in wake of significant rise in area under bajra and moong in Rajasthan amid the good rainfall in the region. Sowing activities is yet to pick up but overall area is likely to be down due to lower realization on guar that will lead to shift in area of guar to other profitable crops.

WTI Crude Oil

WTI Crude oil 14th July '23	% Change
14th July '23	-0.14%
1 Week	3.98%
Month till date	8.76%

Oilrig Count

As per the data released by Baker Hughes, as on 7th July '2023, the U.S. oil rigs fell by 5 to 540 this week as compared to 545 in the previous week, lowest since April' 22 amid the low crude oil price. If we look at this year's oilrig count, it is continuously declining due to lesser demand of crude oil.

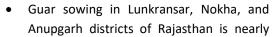


Price Outlook: Jodhpur Guar seed delivery prices are expected to trade in the range of INR 5,000-5,800/Qtl. and the Guar gum prices are expected to remain in the range of INR 10,500-11,500/Qtl. in near term amid the bullish sentiments in the market.

Guar Sowing Progress and Rainfall

	Guar seed sowing progress 2023-24						
Area of Kharif-2022 During Progressive Area % change over of Kharif 2023 previous year							
Rajasthan (As on 13th Jul '23)	13.3	15.7	18%				
Gujarat (As on 03rd Jul '23)	0.001	0.11	10900%				
Source: State government	: State government Area in Lakh Ha						

- As per the latest data released by the government of Rajasthan, the guar sowing in the state is 18% ahead at 15.7 lakh Ha as compared to the previous year same period at 13.3 Lakh Ha. The gain in Guar acreage may be attributed to the good rainfall received in the parts of western Rajasthan, which has, as on 14th July received 118% of excessive rainfall.
- The key reason attributed to the increase in acreage so far in Rajasthan is mainly due to early planting in the western part of the state like Sriganganar, Hanumangarh etc. during early June onwards. This year farmers in Rajasthan cultivated Guar along with Moong and other crop. Normally the sowing of the commodity starts from 1st week of July onwards. Overall, the crop condition is reportedly good at this point of time amid good rainfall over the state. Since, the sowing was early in few districts so the planting / sowing number went up by a huge margin of 33% however, in the key growing areas of Rajasthan like Bikaner, Jodhpur etc. the pace of planting is still slow and yet to pick up. But looking at the rainfall activity over the state and good realization to farmers in other crops it is likely that overall, the planted area this year in Rajasthan may remain lower.
- In western Rajasthan, in the period between 1st June to 14th July '2023, cumulative rainfall is 118%. As the region is receiving good rainfall, the major crops like moong and cotton are sown in the earlier weeks of June '23 and from this week guar as well as moth sowing has started. The major acreage of guar is in Jaisalmer, Barmer and Bikaner districts, in which sowing has started and most likely be completed in the month of July '23.



Western Rajasthan Districts	Cumulative Rainfall Departure (%) 1st June to 14th Jul '23 In Western Rajasthan Districts			
Ganganagar	66%			
Bikaner	65%			
Jaisalmer	96%			
Barmer AW AGRIWATCH	353%			
Jodhpur	204%			
Churu	45%			
Nagaur	149%			
Jalor	447%			
Hanumangarh	37%			
Pali	370%			
West Rajasthan	187%			
Rajasthan	118%			

finished, and market sources indicate that the acreage dedicated to guar is lower this season compared to the previous year. Farmers have opted to cultivate more profitable crops such as moong and cotton. Consequently, there is an expectation of a price increase for guar this season due to the anticipated lower production.



NCDEX Futures Market

NCDEX-FUTURES MARKET – Guar Seed									
Contract	% chg	Open	High	Low	Close	Volume	Change	OI	Change
Aug -23	+1.93	5,640	5,860	5,665	5,749	50,025	19420	61125	-5345
Sep-23	+1.91	5,750	5,942	5,750	5,830	3,165	2475	2795	2155

NCDEX-FUT	NCDEX-FUTURES MARKET- Guar Gum									
Contract	% chg	Open	High	Low	Close	Volume	Change	OI	Change	
Aug -23	+3.70	11234	11860	11275	11650	19930	5500	50475	-40	
Sep-23	+2.97	11443	12020	11443	11790	1715	1085	3720	920	

Guar seed Stock Position:					
	Demat	In-Process	Total		
Stocks	15-Jul-23	15-Jul-23	15-Jul-23		
Bikaner	21453	219	21672		
Deesa	0	0	0		
Sri Ganganagar	893	0	893		
Jodhpur	882	0	882		
Nokha	0	0	0		

Guar Gum Stock Position:					
Stocks	Demat	In-Process	Total		
	15-Jul-23	15-Jul-23	15-Jul-23		
Deesa	25	0	25		
Bikaner	2869	0	2869		
Jodhpur	18886	525	19411		



Nokha	1277	110	1387
Sri Ganganagar	0	0	0

Churi and Korma P	rices:	16-Jul-23
Commodity	Centre	Rs. /Qtl.
Churi	Jodhpur	3000
Korma	Jodhpur	4250

Guar seed EDD:							
	10-Jul-23	10-Aug-23	10-Sep-23	10-Oct-23	10-Nov-23		
Bikaner	-	2230	1255	9401	7577		
Deesa	-	-	-	-	-		
Sri Ganganagar	50	131	369	126	141		
Jodhpur	-	188	40	554	99		
Nokha	-	-	-	-	-		

Guar Gum EDD:								
	10-Jul-23	10-Aug-23	10-Sep-23	10-Oct-23	10-Nov-23			
Deesa	-	-	75	-	-			
Bikaner	-	329	329	438	528			
Jodhpur	20	2203	5050	2807	1450			
Nokha	-	280	339	170	-			
Sri Ganganagar	20	-	-	-	-			



Guar Seed Prices at Key Spot Markets:						
Commodity	District	Centre	Prices (Rs/QtI)	Change	
Guar Seed	District	Centre	17-Jul-23	15-Jul-23	Change	
	Jodhpur	Jodhpur (Loose)	5450	5250	200	
	Journal	Jodhpur (Delivery)	5723	5513	210	
		Sri-Ganganagar (Loose)	5450	5325	125	
		Sri-Ganganagar (Delivery)	5600	5475	125	
	Sri-Ganganagar	Rawla (Loose)	5500	5350	150	
Rajasthan		Gharsana (Loose)	5500	5375	125	
		Raisinghnagar (Loose)	5450	5200	250	
		Bikaner (Loose)	5500	5350	150	
		Bikaner (Delivery)	5775	5618	158	
		Nokha (Loose)	5550	5300	250	
	Bikaner	Nokha (Delivery)	5828	5565	263	
		Khajuwala (Loose)	5600	5400	200	
		Khajuwala (Delivery)	5880	5670	210	
		Lunkaransar (Loose)	5550	5350	200	
		Hanumangarh (Loose)	Closed	5200	-	
	Hanumangarh	Hanumangarh (Delivery)	Closed	5460	-	
		Pilibanga (Loose)	5100	5100	Unch	
	Nagaur	Nagaur (Loose)	5500	5400	100	
	Churu	Churu (Delivery)	5650	5500	150	
	Alwar	Alwar (Loose)	5400	5300	100	
	112	Adampur (Loose)	5400	5300	100	
	Hisar	Adampur (Delivery)	5670	5565	105	
		Bhiwani (Delivery)	5600	5500	100	
	Bhiwani	Siwani (Loose)	5600	5430	170	
		Sirsa (Loose)	5325	5000	325	
		Dhabwali (Loose)	5275	5200	75	
Haryana	Sirsa	Dhabwali (Delivery)	5539	5460	79	
		Ellanabad (Loose)	5275	5200	75	
	Fatehabad	Fatehabad (Loose)	5300	5100	200	
	Patan	Patan (Loose)	5350	NA	-	
<u> </u>	Rajkot	Rajkot (Loose)	5750	5580	170	
	Jamnagar	Dhrol (Loose)	5350	NA	-	
Guar Gum						
Data alla	Jodhpur	Jodhpur	11600	11000	600	
Rajasthan	Alwar	Alwar	11800	11200	600	



Sirsa	Sirsa	11800	10800	1000
	Dhabwali	11400	11100	300
	Ellanabad	11400	11100	300
Fatehabad	Fatehabad	11600	11000	600

Guar Seed Arrivals in Key Centers								
Commodity	District	Centre	Arrivals (Quintals)		Chanas			
Guar Seed			17-Jul-23	15-Jul-23	Change			
	Sri-Ganganagar	Sri-Ganganagar	250	250	Unch			
		Gharsana	50	80	-30			
		Raisinghnagar	100	30	70			
		Bikaner	500	400	100			
	Bikaner	Nokha	400	300	100			
		Khajuwala	300	200	100			
		Lunkaransar	500	150	350			
	Nagaur	Nagaur	50	10	40			
Haryana	Hisar	Adampur	800	1000	-200			
	Bhiwani	Bhiwani	300	300	Unch			
		Siwani	300	500	-200			
	Sirsa	Sirsa	700	250	450			
	Patan	Patan	11	NA	-			
	Rajkot	Rajkot	200	250	-50			
	Jamnagar	Dhrol	5	NA	-			
Total Arrivals/Above Markets			4466	3470	996			

Disclaimer

The information and opinions contained in the document have been compiled from sources believed to be reliable. The company does not warrant its accuracy, completeness and correctness. Use of data and information contained in this report is at your own risk. This document is not, and should not be construed as, an offer to sell or solicitation to buy any commodities. This document may not be reproduced, distributed or published, in whole or in part, by any recipient hereof for any purpose without prior permission from the Company. IASL and its affiliates and/or their officers, directors and employees may have positions in any commodities mentioned in this document (or in any related investment) and may from time to time add to or dispose of any such commodities (or investment). Please see the detailed disclaimer at http://www.agriwatch.com/Disclaimer.asp© 2023 Indian Agribusiness Systems Limited.