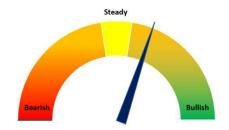
Today's Update

Today, Guar seed Jodhpur delivery price remained firm and went marginally down by 0.3% at INR 5,707/Qtl. as compared to the previous day at INR 5,723/Qtl. In other markets too, guar seed traded with bearish sentiments. The Guar gum Jodhpur price went down by 1.3% at INR 11,500/Qtl. as compared to the previous day at INR 11,650.



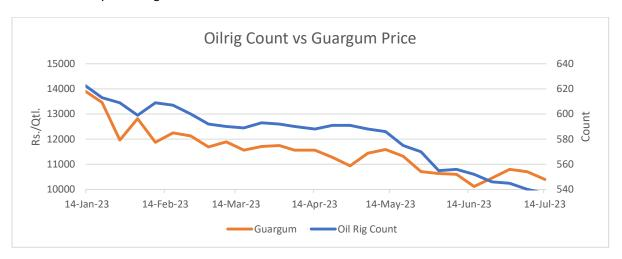
In Rajasthan, the arrivals went down to 1,830 Qtl. Vs 2,190 Qtl. previous day. In Haryana too, the arrivals went up to 1,700 Qtl. Vs 2,100 Qtl. the previous day.

WTI Crude Oil

| WTI Crude oil 18th July '23 | % Change |
|-----------------------------|----------|
| 18th July '23 | 0.36% |
| 1 Week | -1.34% |
| Month till date | 5.42% |

Oilrig Count

As per the data released by Baker Hughes, as on 14th July '2023, the U.S. oil rigs fell by 3 to 537 this week as compared to 540 in the previous week, lowest since April' 22 amid the low crude oil price. If we look at this year's oilrig count, it is continuously declining due to lesser demand of crude oil.

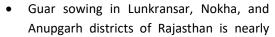


Price Outlook: Jodhpur Guar seed delivery prices are expected to trade in the range of INR 5,000-5,800/Qtl. and the Guar gum prices are expected to remain in the range of INR 10,500-11,500/Qtl. in near term amid the bullish sentiments in the market.

Guar Sowing Progress and Rainfall

| Guar seed sowing progress 2023-24 | | | | | |
|---|----------------|-------|-----|--|--|
| Area of Kharif-2022 During State Corresponding Period Progressive Area of Kharif 2023 Kharif 2023 Previous year | | | | | |
| Rajasthan (As on 17th Jul '23) | 14.65 | 19.68 | 34% | | |
| Gujarat (As on 17th Jul '23) | 0.11 0.57 418% | | | | |
| Source: State government Area in Lakh Ha | | | | | |

- As per the latest data released by the government of Rajasthan, the guar sowing in the state is 34% ahead at 19.68 lakh Ha as compared to the previous year same period at 14.65 Lakh Ha. The gain in Guar acreage may be attributed to the good rainfall received in the parts of western Rajasthan, which has, as on 14th July received 118% of excessive rainfall.
- The key reason attributed to the increase in acreage so far in Rajasthan is mainly due to early planting in the western part of the state like Sriganganar, Hanumangarh etc. during early June onwards. This year farmers in Rajasthan cultivated Guar along with Moong and other crop. Normally the sowing of the commodity starts from 1st week of July onwards. Overall, the crop condition is reportedly good at this point of time amid good rainfall over the state. Since, the sowing was early in few districts so the planting / sowing number went up by a huge margin of 33% however, in the key growing areas of Rajasthan like Bikaner, Jodhpur etc. the pace of planting is still slow and yet to pick up. But looking at the rainfall activity over the state and good realization to farmers in other crops it is likely that overall, the planted area this year in Rajasthan may remain lower.
- In western Rajasthan, in the period between 1st June to 14th July '2023, cumulative rainfall is 118%. As the region is receiving good rainfall, the major crops like moong and cotton are sown in the earlier weeks of June '23 and from this week guar as well as moth sowing has started. The major acreage of guar is in Jaisalmer, Barmer and Bikaner districts, in which sowing has started and most likely be completed in the month of July '23.



| Western Rajasthan Districts | Cumulative Rainfall Departure (%) 1st June to 14th Jul '23 In Western Rajasthan Districts | | |
|-----------------------------|---|--|--|
| Ganganagar | 66% | | |
| Bikaner | 65% | | |
| Jaisalmer | 96% | | |
| Barmer AW AGRIWATCH | 353% | | |
| Jodhpur | 204% | | |
| Churu | 45% | | |
| Nagaur | 149% | | |
| Jalor | 447% | | |
| Hanumangarh | 37% | | |
| Pali | 370% | | |
| West Rajasthan | 187% | | |
| Rajasthan | 118% | | |

finished, and market sources indicate that the acreage dedicated to guar is lower this season compared to the previous year. Farmers have opted to cultivate more profitable crops such as moong and cotton. Consequently, there is an expectation of a price increase for guar this season due to the anticipated lower production.



NCDEX Futures Market

| NCDEX-FUTURES MARKET – Guar Seed | | | | | | | | | |
|----------------------------------|-------|-------|-------|-------|-------|--------|--------|-------|--------|
| Contract | % chg | Open | High | Low | Close | Volume | Change | OI | Change |
| Aug -23 | -0.92 | 5,757 | 5,790 | 5,685 | 5,704 | 34,885 | -15140 | 61715 | 590 |
| Sep-23 | -1.04 | 5,847 | 5,871 | 5,770 | 5,786 | 2,285 | -880 | 3770 | 975 |

| NCDEX-FU | NCDEX-FUTURES MARKET- Guar Gum | | | | | | | | |
|----------|--------------------------------|-------|-------|-------|-------|--------|--------|-------|--------|
| Contract | % chg | Open | High | Low | Close | Volume | Change | OI | Change |
| Aug -23 | -1.18 | 11638 | 11784 | 11455 | 11501 | 16310 | -3620 | 49975 | -500 |
| Sep-23 | -1.13 | 11816 | 11950 | 11639 | 11683 | 1880 | 165 | 4610 | 890 |

| Guar seed Stock Position: | | | | | |
|---------------------------|-----------|------------|-----------|--|--|
| | Demat | In-Process | Total | | |
| Stocks | 18-Jul-23 | 18-Jul-23 | 18-Jul-23 | | |
| Bikaner | 21453 | 219 | 21672 | | |
| Deesa | 0 | 0 | 0 | | |
| Sri Ganganagar | 893 | 0 | 893 | | |
| Jodhpur | 882 | 0 | 882 | | |
| Nokha | 0 | 0 | 0 | | |

| Guar Gum Stock Position: | | | | | |
|--------------------------|-----------|------------|-----------|--|--|
| Charles | Demat | In-Process | Total | | |
| Stocks | 18-Jul-23 | 18-Jul-23 | 18-Jul-23 | | |
| Deesa | 25 | 0 | 25 | | |
| Bikaner | 2869 | 0 | 2869 | | |
| Jodhpur | 18886 | 525 | 19411 | | |



| Nokha | 1277 | 110 | 1387 |
|----------------|------|-----|------|
| Sri Ganganagar | 0 | 0 | 0 |

| Churi and Korma | Prices: | 19-Jul-23 |
|------------------|---------|-----------|
| Commodity Centre | | Rs. /Qtl. |
| Churi | Jodhpur | 3000 |
| Korma | Jodhpur | 4250 |

| Guar seed EDD: | | | | | | | |
|----------------|-----------|-----------|-----------|-----------|-----------|--|--|
| | 10-Jul-23 | 10-Aug-23 | 10-Sep-23 | 10-Oct-23 | 10-Nov-23 | | |
| Bikaner | - | 2230 | 1255 | 9401 | 7577 | | |
| Deesa | - | - | - | - | - | | |
| Sri Ganganagar | 50 | 131 | 369 | 126 | 141 | | |
| Jodhpur | - | 188 | 40 | 554 | 99 | | |
| Nokha | - | - | - | - | - | | |

| Guar Gum EDD: | | | | | | | |
|----------------|-----------|-----------|-----------|-----------|-----------|--|--|
| | 10-Jul-23 | 10-Aug-23 | 10-Sep-23 | 10-Oct-23 | 10-Nov-23 | | |
| Deesa | - | - | 75 | - | - | | |
| Bikaner | - | 329 | 329 | 438 | 528 | | |
| Jodhpur | 20 | 2203 | 5050 | 2807 | 1450 | | |
| Nokha | - | 280 | 339 | 170 | - | | |
| Sri Ganganagar | 20 | - | - | - | - | | |



| Commodity | | Contro | Prices (| Prices (Rs/Qtl) | | |
|-----------|----------------|---------------------------|-----------|-----------------|--------|--|
| Guar Seed | District | Centre | 19-Jul-23 | 18-Jul-23 | Change | |
| | I. die | Jodhpur (Loose) | 5435 | 5450 | -15 | |
| | Jodhpur | Jodhpur (Delivery) | 5707 | 5723 | -16 | |
| | | Sri-Ganganagar (Loose) | 5450 | 5450 | Unch | |
| | | Sri-Ganganagar (Delivery) | 5600 | 5600 | Unch | |
| | Sri-Ganganagar | Rawla (Loose) | 5450 | 5500 | -50 | |
| Rajasthan | | Gharsana (Loose) | 5440 | 5470 | -30 | |
| | | Raisinghnagar (Loose) | 5350 | 5400 | -50 | |
| | | Bikaner (Loose) | 5400 | 5450 | -50 | |
| | | Bikaner (Delivery) | 5670 | 5723 | -53 | |
| | | Nokha(Loose) | 5400 | 5450 | -50 | |
| | 8.1 | Nokha (Delivery) | 5670 | 5723 | -53 | |
| | Bikaner | Khajuwala (Loose) | 5400 | 5500 | -100 | |
| | | Khajuwala (Delivery) | 5670 | 5775 | -105 | |
| | | Lunkaransar (Loose) | 5470 | 5450 | 20 | |
| | | Pilibanga (Loose) | 5150 | 5150 | Unch | |
| | Nagaur | Nagaur (Loose) | 5450 | 5500 | -50 | |
| | Churu | Churu (Delivery) | 5550 | 5650 | -100 | |
| | Alwar | Alwar (Loose) | 5300 | 5400 | -100 | |
| | | Adampur (Loose) | 5400 | 5400 | Unch | |
| | Hisar | Adampur (Delivery) | 5670 | 5670 | Unch | |
| | Dhimari | Bhiwani (Delivery) | 5670 | 5750 | -80 | |
| | Bhiwani | Siwani (Loose) | 5500 | 5600 | -100 | |
| | | Sirsa (Loose) | 5130 | 5170 | -40 | |
| | <u>.</u> | Dhabwali (Loose) | 5325 | 5325 | Unch | |
| Haryana | Sirsa | Dhabwali (Delivery) | 5591 | 5591 | Unch | |
| | | Ellanabad (Loose) | 5325 | 5325 | Unch | |
| | Fatehabad | Fatehabad (Loose) | 5300 | 5350 | -50 | |
| | Patan | Patan (Loose) | 5250 | NA | | |
| | Rajkot | Rajkot (Loose) | 5750 | 5800 | -50 | |
| Jamnagar | Jamnagar | Dhrol (Loose) | 4300 | NA | - | |
| Guar Gum | | | | | | |
| Paiasthan | Jodhpur | Jodhpur | 11500 | 11650 | -150 | |
| Rajasthan | Alwar | Alwar | 11500 | 11800 | -300 | |
| | Bhiwani | Bhiwani | 11300 | 11750 | -450 | |
| Haryana | Sires | Sirsa | 11300 | 11400 | -100 | |
| | Sirsa | Dhabwali | 11600 | 11600 | Unch | |



| Ellanabad | 11600 | 11600 |
|---------------------|-------|-------|
| Fatehabad Fatehabad | 11500 | 11700 |

| Guar Seed Arrivals in Key Centers | | | | | | | |
|-----------------------------------|---------------------------|----------------|---------------------|-----------|--------|--|--|
| Commodity Guar Seed | District | Centre | Arrivals (Quintals) | | Change | | |
| | District | | 19-Jul-23 | 18-Jul-23 | Change | | |
| | Sri-Ganganagar Bikaner | Sri-Ganganagar | 300 | 300 | Unch | | |
| | | Gharsana | 215 | 100 | 115 | | |
| | | Raisinghnagar | 50 | 100 | -50 | | |
| | | Bikaner | 500 | 600 | -100 | | |
| | | Nokha | 300 | 350 | -50 | | |
| | | Khajuwala | 200 | 300 | -100 | | |
| | | Lunkaransar | 250 | 400 | -150 | | |
| | Nagaur | Nagaur | 20 | 40 | -20 | | |
| Haryana | Hisar | Adampur | 800 | 1000 | -200 | | |
| | Bhiwani | Bhiwani | 200 | 350 | -150 | | |
| | Diliwani | Siwani | 400 | 500 | -100 | | |
| | Sirsa | Sirsa | 300 | 500 | -200 | | |
| | Patan | Patan | 6 | NA | - | | |
| | Rajkot | Rajkot | 100 | 150 | -50 | | |
| | Jamnagar | Dhrol | 4 | NA | - | | |
| Total Arrivals/Above Markets | | 3645 | 4540 | -895 | | | |

Disclaimer

The information and opinions contained in the document have been compiled from sources believed to be reliable. The company does not warrant its accuracy, completeness and correctness. Use of data and information contained in this report is at your own risk. This document is not, and should not be construed as, an offer to sell or solicitation to buy any commodities. This document may not be reproduced, distributed or published, in whole or in part, by any recipient hereof for any purpose without prior permission from the Company. IASL and its affiliates and/or their officers, directors and employees may have positions in any commodities mentioned in this document (or in any related investment) and may from time to time add to or dispose of any such commodities (or investment). Please see the detailed disclaimer at http://www.agriwatch.com/Disclaimer.asp@ 2023 Indian Agribusiness Systems Limited.