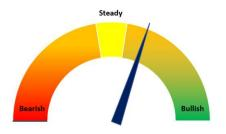
Guar Daily Fundamental Report 21st July, 23

Today's Update

Today, guar seed showed mixed sentiments. In Rajasthan, the arrivals were almost same at 1,820 Qtl. Vs 1,830 Qtl. previous day. While in Haryana, the arrivals went up to 2,000 Qtl. Vs 1,700 Qtl. the previous day.

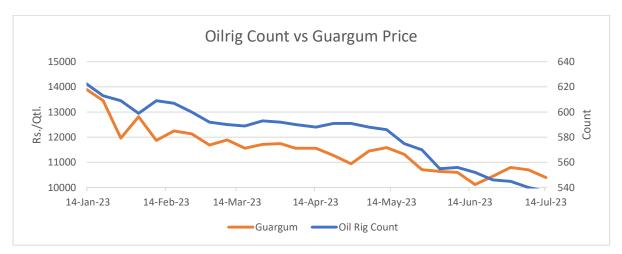
WTI Crude Oil

WTI Crude oil 18th July '23	% Change
18th July '23	0.36%
1 Week	-1.34%
Month till date	5.42%



Oilrig Count

As per the data released by Baker Hughes, as on 14th July '2023, the U.S. oil rigs fell by 3 to 537 this week as compared to 540 in the previous week, lowest since April' 22 amid the low crude oil price. If we look at this year's oilrig count, it is continuously declining due to lesser demand of crude oil.



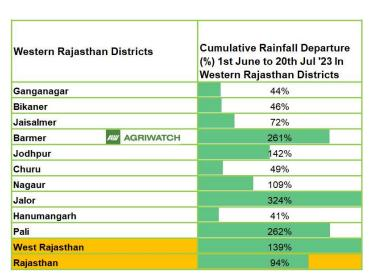
Price Outlook: Jodhpur Guar seed delivery prices are expected to trade in the range of INR 5,000-5,800/Qtl. and the Guar gum prices are expected to remain in the range of INR 10,500-11,500/Qtl. in near term amid the bullish sentiments in the market.

Guar Daily Fundamental Report 21st July, 23

Guar Sowing Progress and Rainfall

Guar seed sowing progress 2023-24						
State	Area of Kharif-2022 During Progressive Area % change over of Kharif 2023 previous year					
Rajasthan (As on 19th Jul '23)	18.15	20.15	11%			
Gujarat (As on 17th Jul '23)	0.11	0.57	418%			
Source: State government Area in Lakh Ha						

- As per the latest data released by the government of Rajasthan, the guar sowing in the state is 11% ahead at 19.68 lakh Ha as compared to the previous year same period at 14.65 Lakh Ha. The key reason attributed to the increase in acreage so far in Rajasthan is mainly due to early planting in the western part of the state like Sriganganar, Hanumangarh etc. during early June onwards. As on 20th July 2023, the region received 139% of excessive rainfall. Overall, the crop condition is reportedly good at this point of time amid good rainfall over the state.
- In western Rajasthan, in the period between 1st
 June to 20th July '2023, cumulative rainfall is 139%.
- Guar sowing in Lunkransar, Nokha, and Anupgarh districts of Rajasthan is nearly finished, and market sources indicate that the acreage dedicated to guar is lower this season compared to the previous year. Farmers have opted to cultivate more profitable crops such as moong and cotton. Consequently, there is an expectation of a price increase for guar this season due to the anticipated lower production.



NCDEX Futures Market

NCDEX-FUTURES MARKET – Guar Seed									
Contract	% chg	Open	High	Low	Close	Volume	Change	OI	Change
Aug -23	+2.76	5,653	5,840	5,640	5,809	47,375	12490	63190	1475
Sep-23	+2.74	5,757	5,922	5,746	5,892	2,545	260	6245	2475



NCDEX-FUTURES MARKET- Guar Gum									
Contract	% chg	Open	High	Low	Close	Volume	Change	OI	Change
Aug -23	+3.92	11350	11889	11347	11809	19490	3180	47850	-2125
Sep-23	+4.14	11617	12051	11557	12000	2885	1005	7610	3000

Guar seed Stock Position:						
	Demat	In-Process	Total			
Stocks	18-Jul-23	18-Jul-23	18-Jul-23			
Bikaner	21453	219	21672			
Deesa	0	0	0			
Sri Ganganagar	893	0	893			
Jodhpur	882	0	882			
Nokha	0	0	0			

Guar Gum Stock Position:						
Charles	Demat	In-Process	Total			
Stocks	18-Jul-23	18-Jul-23	18-Jul-23			
Deesa	25	0	25			
Bikaner	2869	0	2869			
Jodhpur	18886	525	19411			
Nokha	1277	110	1387			
Sri Ganganagar	0	0	0			

Churi and Korma Pr	19-Jul-23	
Commodity	Centre	Rs. /Qtl.
Churi	Jodhpur	3000
Korma	Jodhpur	4250

Guar Daily Fundamental Report 21st July, 23

Guar seed EDD:					
	10-Jul-23	10-Aug-23	10-Sep-23	10-Oct-23	10-Nov-23
Bikaner	-	2230	1255	9401	7577
Deesa	-	-	-	-	-
Sri Ganganagar	50	131	369	126	141
Jodhpur	-	188	40	554	99
Nokha	-	-	-	-	-

Guar Gum EDD:							
	10-Jul-23	10-Aug-23	10-Sep-23	10-Oct-23	10-Nov-23		
Deesa	-	-	75	-	-		
Bikaner	-	329	329	438	528		
Jodhpur	20	2203	5050	2807	1450		
Nokha	-	280	339	170	-		
Sri Ganganagar	20	-	-	-	-		

Guar Seed Prices at Key Spot Markets:							
Commodity	District	Combra	Prices (Prices (Rs/Qtl)			
Guar Seed	District	Centre	20-Jul-23	19-Jul-23	Change		
	lodbarra	Jodhpur (Loose)	Closed	5435	-		
	Jodhpur	Jodhpur (Delivery)	Closed	5707	-		
		Sri-Ganganagar (Loose)	5350	5450	-100		
		Sri-Ganganagar (Delivery)	5500	5600	-100		
	Sri-Ganganagar	Rawla (Loose)	5450	5450	Unch		
Rajasthan		Gharsana (Loose)	5450	5440	10		
		Raisinghnagar (Loose)	5350	5350	Unch		
		Bikaner (Loose)	5400	5400	Unch		
	Dikonor	Bikaner (Delivery)	5670	5670	Unch		
	Bikaner	Nokha (Loose)	5450	5400	50		
		Nokha (Delivery)	5723	5670	53		



Guar Daily Fundamental Report 21st July, 23

		Khajuwala (Loose)	5450	5400	50
		Khajuwala (Delivery)	5723	5670	53
		Lunkaransar (Loose)	5480	5470	10
		Pilibanga (Loose)	5125	5150	-25
	Nagaur	Nagaur (Loose)	5300	5450	-150
	Churu	Churu (Delivery)	5550	5550	Unch
	Alwar	Alwar (Loose)	5300	5300	Unch
	Hisar	Adampur (Loose)	5350	5400	-50
	Пізаг	Adampur (Delivery)	5618	5670	-53
	Bhiwani	Bhiwani (Delivery)	5770	5670	100
	Bniwani	Siwani (Loose)	5550	5500	50
	Sirsa	Sirsa (Loose)	5170	5130	40
Hamiana		Dhabwali (Loose)	5300	5325	-25
Haryana		Dhabwali (Delivery)	5565	5591	-26
		Ellanabad (Loose)	5300	5325	-25
	Fatehabad	Fatehabad (Loose)	5250	5300	-50
	Patan	Patan (Loose)	5100	5250	-150
	Rajkot	Rajkot (Loose)	5800	5750	50
	Jamnagar	Dhrol (Loose)	NA	4300	-
Guar Gum	ļ.				
Deisethen	Jodhpur	Jodhpur	Closed	11500	-
Rajasthan	Alwar	Alwar	11500	11500	Unch
	Bhiwani	Bhiwani	11350	11300	50
		Sirsa	11600	11300	300
Haryana	Sirsa	Dhabwali	11400	11600	-200
		Ellanabad	11400	11600	-200
	Fatehabad	Fatehabad	11500	11500	Unch

Guar Seed Arrivals in Key Centers							
Commodity	District	Centre	Arrivals (Quintals)	Change		
Guar Seed	District	Centre	20-Jul-23	19-Jul-23	Change		
	Sri-Ganganagar	Sri-Ganganagar	200	300	-100		
		Gharsana	100	215	-115		
		Raisinghnagar	100	50	50		
		Bikaner	600	500	100		
	Bikanar	Nokha	400	300	100		
	Bikaner	Khajuwala	100	200	-100		
		Lunkaransar	300	250	50		
	Nagaur	Nagaur	20	20	Unch		



Guar Daily Fundamental Report 21st July, 23

Haryana	Hisar	Adampur	1000	800	200
	Bhiwani	Bhiwani	300	200	100
		Siwani	300	400	-100
	Sirsa	Sirsa	400	300	100
	Patan	Patan	1	6	-5
	Rajkot	Rajkot	150	100	50
	Jamnagar	Dhrol	NA	4	-
Total Arrivals/Above Markets			3971	3535	436

Disclaimer

The information and opinions contained in the document have been compiled from sources believed to be reliable. The company does not warrant its accuracy, completeness and correctness. Use of data and information contained in this report is at your own risk. This document is not, and should not be construed as, an offer to sell or solicitation to buy any commodities. This document may not be reproduced, distributed or published, in whole or in part, by any recipient hereof for any purpose without prior permission from the Company. IASL and its affiliates and/or their officers, directors and employees may have positions in any commodities mentioned in this document (or in any related investment) and may from time to time add to or dispose of any such commodities (or investment). Please see the detailed disclaimer at http://www.agriwatch.com/Disclaimer.asp© 2023 Indian Agribusiness Systems Limited.