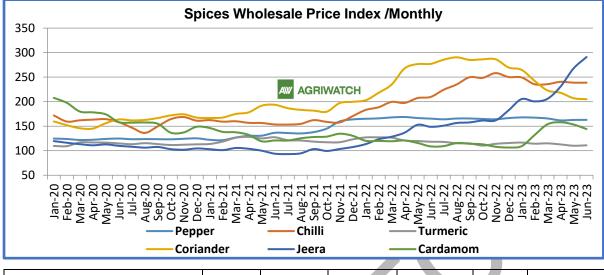


Cumin Weekly Research Report





Spices Wholesale Price Index /Monthly



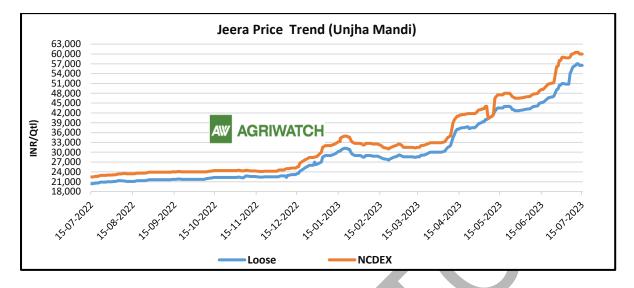
Months	Pepper	Chilli	Turmeric	Coriander	Jeera	Cardamom
Apr-23	161.8	240.5	112.8	218.1	230.7	158
May-23	162.7	238.7	110.1	207.1	267.7	153.4
Jun-23	162.9	238.8	111	204.9	291	144.2
Change Over Previous Month	0.2	0 .1	0.9	-2.2	23.3	-9.2

Source - MINISTRY OF COMMERCE & INDUSTRY. Base year - 2011-12



FUNDAMENTAL ANALYSIS

JEERA (CUMIN SEED)



- Mostly weak sentiment was witnessed in Jeera spot market during the week under the review except in the Unjha benchmark market where prices reported up by INR 500-1,500 per quintal due to weak supply and good demand majorly from the masala millers.
- Cumin market in the upcoming week may correct as buyers in the domestic market should become active again and there may be profit booking in the market which will weigh on cumin prices.
- However, scarcity of supplies in the cash market, primarily resulting from two factors: reduced stocks and unfavorable weather conditions, including heavy rainfall during the month are likely to limit any major downfall in the prices.
- Hence, as per current scenario, AgriWatch expects, Cumin market may witness minor corrections of INR 500-1,000 per quintal during the week but in the medium and long-term ongoing festive and continuous export demand especially from China, Bangladesh, and the UAE will influence the cumin prices and it is likely to trade on a higher level.
- It is anticipated that this export demand will continue to drive up cumin prices in the coming month.

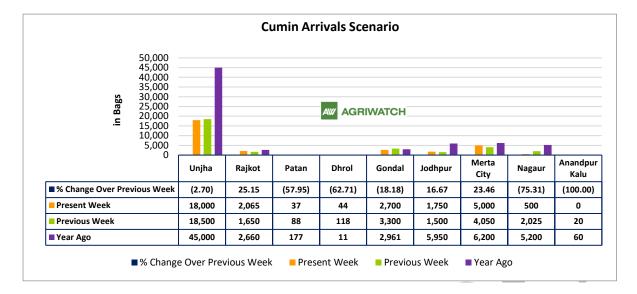
AgriWatch Jeera Production Estimate 2023-24

As per AgriWatch estimates, current year Cumin seed expected production would be around 3.03 lakh MT as compared to last year 3.16 lakh MT, down by 4.11%.

Cumin Outlook: -

For the next week, the price range for Cumin (NCDEX quality/Machine cut) in the Unjha market is expected to be between INR 59,000 to INR 61,500 per quintal (low to high).





- Lower production resulted into lower supply pressure in the cumin cash markets during the past week.
- AgriWatch predicts, limited supply in the upcoming week, with reduced stocks held by farmers and stockists.

Cumin Seed Spot Prices Weekly Change, Loose Prices (Rs/Qtl)							
	Centre		% Change Over Previous Week	Today	Week Ago	Month Ago	Year Ago
State		Grade		14-Jul-	07-Jul-	14-Jun-	14-Jul-
				23	23	23	22
	Unjha Benchmark market	Local	2.73	56500	55000	45000	20400
		NCDEX Quality	Unch	60000	60000	49000	22450
		Poojari type /Machine Cut	0.79	63500	63000	50500	23650
	Mundra Port (FOR)	1% Singapore	-2.50	58500	60000	50000	21800
Gujarat		2% Singapore -2.51		58250	59750	49750	21550
		1 % European	-2.48	59000	60500	50500	22300
		2% European	-2.49	58750	60250	50250	22050
	Rajkot	Local	-4.20	57000	59500	45250	21050
	Patan	Local	-5.61	50500	53500	44500	22000
	Dhrol	Local	-0.62	56000	56350	44500	16000
	Gondal	Local	-3.33	58000	60000	47000	20805
	Jodhpur	Local	-4.00	60000	62500	48000	22000
Rajasthan	Merta City	Local	-6.25	60000	64000	51000	23000
	Nagaur	Local	-1.61	61000	62000	49000	22900
	Anandpur Kalu	Local	1.79	57000	56000	48000	22500
Delhi	New Delhi	Ganesh	-1.54	64000	65000	52000	23500
Deini		Poojari type / Machine Cut	-1.49	66000	67000	54000	25500



TECHNICAL ANALYSIS



- As seen in the above chart, market is trading above 9,18,50 and 100 DMA indicating firm sentiment.
- MACD crossover is also indicating strong momentum in the market.
- Market volumes are also supporting the market. RSI oscillator is near at 78, indicating strong buying strength.

Strateg	gy: Buy	S2	S1	РСР	R1	R2
NCDEX	Aug	56000	56500	58300	62000	63000
Weekly 1	Frade Call	Call	Entry	T1	T2	SL
NCDEX	Aug	Buy	Above 58300	60500	61500	57500

Disclaimer

The information and opinions contained in the document have been compiled from sources believed to be reliable. The company does not warrant its accuracy, completeness and correctness. The use of data and information contained in this report is at your own risk. This document is not, and should not be construed as an offer to sell or solicitation to buy any commodities. This document may not be reproduced, distributed or published, in whole or part, by any recipient hereof for any purpose without prior permission from the Company. IASL and its affiliates and/or their officers, directors and employees may have positions in any commodities mentioned in this document (or in any related investment) and may from time to time add to or dispose of any such commodities (or investment). Please see the detailed disclaimer at http://www.agriwatch.com/disclaimer.php © 2023 Indian Agribusiness Systems Ltd.