

Domestic Fundamentals:

- Mentha oil average price in fourth week of September was down by around -0.65% from last week and currently hover in the range of Rs.705-750 in various markets like Chandausi, Barabanki and Rampur.
- Arrival of mentha oil in this week is higher by 3.16% from last week.
- Domestic pharmaceutical Industries demands are likely to rise in coming weeks. Banning of Gutka in some states continues having negative impact on Mentha Oil demand.
- Mentha oil prices are hover at its lowest point in the year 2014 and are expected to move in the range of Rs.680-750/kg in the coming week.
- Trade sources say that mentha production is 10-15% higher from last year and thus put the pressure on mentha oil price, however prices of mentha oil recover from its lowest level in coming months.

• Overall scenario for mentha oil is steady to slightly firm for medium term. *International Market Update:*

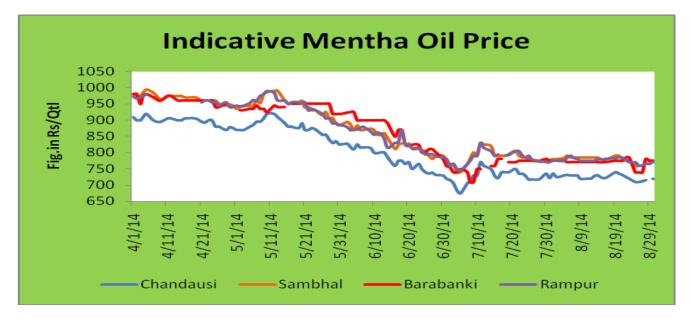
- On a Week basis, the PVOI analysis reflects that the prices are rising along with the volumes and open interest. Therefore, based on the above-mentioned market scenarios, Mentha oil prices are expected to continue in its steady to slightly firm bias in the short term.
- International quotes (FOB) for Mentha oil in Shanghai are in the range of USD 1420-1480/Quintal.

Domestic market Outlook:

Mentha Oil prices are likely to trade steady to slightly weak in the market.

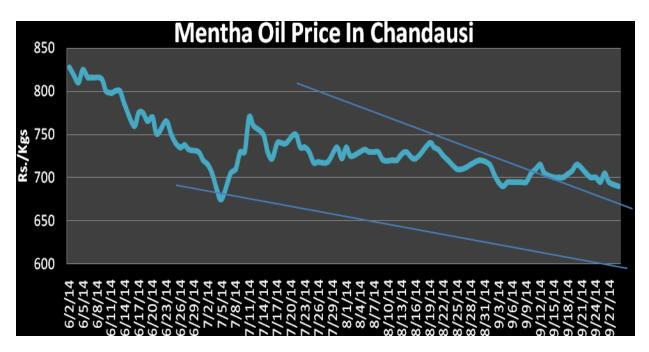


Indicative Mentha Oil Price Trend:



Above given chart showed price of Mentha price in major spot markets, markets are moving in range bound movement.



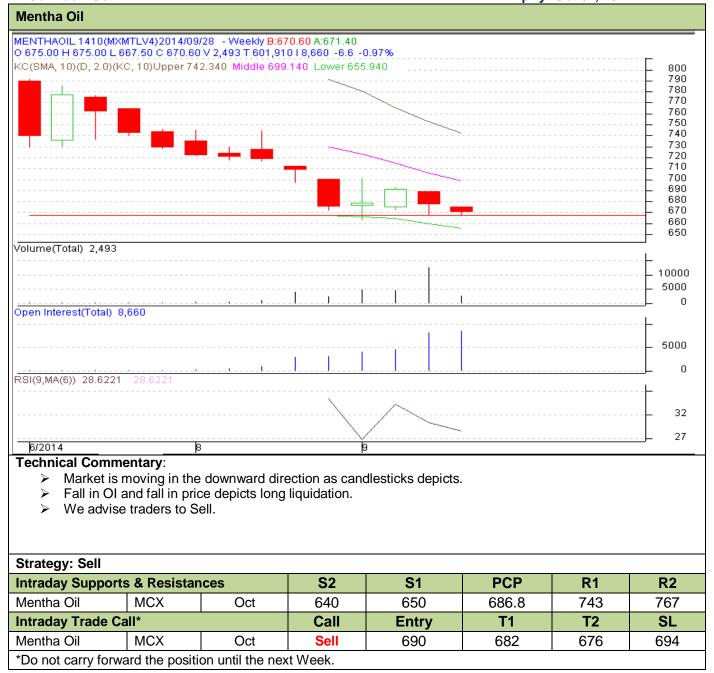




Mentha Oil Technical Analysis (Weekly):-Commodity: Mentha Oil Contract: Oct

Mentha Oil Weekly Report 29th September 2014

Exchange: MCX Expiry: Oct 31, 2014





Mentha Oil Weekly Report 29th September 2014

Mentha Oil Weekly Prices

Commodity	Center	Mentha Oil		Change
Mentha Oil		9/26/2014	9/19/2014	Change
	Chandausi	705	708	-3
	Sambhal	753	757	-4
	Barabanki	750	770	-20
	Bareilly	715	725	-10
	Rampur	755	760	-5

Commodity	Center	DMO		8/01/2014
		9/26/2014	9/19/2014	0/01/2014
DMO	Chandausi	590	605	-15
	Sambhal	520	535	-15

Commodity	Center	Flakes		Change
		9/26/2014	9/19/2014	Change
Flakes	Chandausi	785	795	-10
	Sambhal	785	795	-10

Commodity	Center	Crystal		Change
Crystal		9/26/2014	9/19/2014	Change
	Chandausi	830	840	-10
	Sambhal	830	835	-5

Mentha Oil Arrival

Commodity	Center	Mentha Oil Arrival		Change
Mentha Oil		9/26/2014	9/19/2014	Change
	Chandausi	NA	NA	-
	Sambhal	60	50	10
	Barabanki	250	250	Unch
	Bareilly	6	6	Unch
	Rampur	10	10	Unch
	Total	326	316	10



Mentha Oil Weekly Report 29th September 2014

Disclaimer: The information and opinions contained in the document have been compiled from sources believed to be reliable. The company does not warrant its accuracy, completeness and correctness. Use of data and information contained in this report is at your own risk. This document is not, and should not be construed as, an offer to sell or solicitation to buy any commodities. This document may not be reproduced, distributed or published, in whole or in part, by any recipient hereof for any purpose without prior permission from the Company. IASL and its affiliates and/or their officers, directors and employees may have positions in any commodities mentioned in this document (or in any related investment) and may from time to time add to or dispose of any such commodities (or investment). Please see the detailed disclaimer at http://www.agriwatch.com/Disclaimer.php© 2014 Indian Agribusiness Systems Pvt Ltd.