

# Mentha Oil Weekly Report 22 Aug 2016

## Domestic Fundamentals:

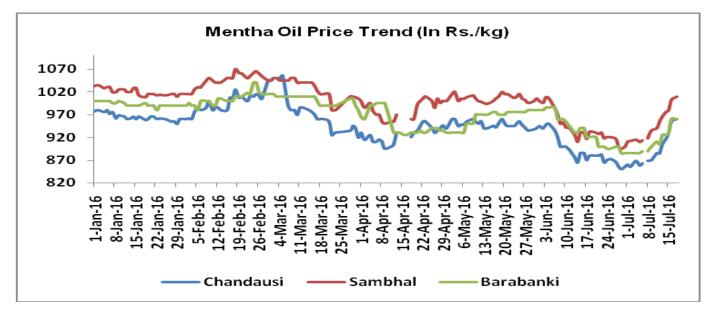
- Menthol prices showed weak sentiments last week even with lower arrivals.
- All India arrival of Mentha Oil is 2272 drums in 03<sup>rd</sup> week of Aug which was lower by 1039 drums from last week.
- Weekly menthol export (04-10 July) was 429171.08 tons with an average FoB of 42653 \$/MT, major importers in this period were China, Singapore, USA, U.K and Switzerland.
- According to trade estimates, production of menthol likely to be around 35-37 thousand tons for 2016-17 which earlier was 32000 tons in 2015-16. Even with higher production, Mentha Oil price is likely to trade firm sentiments due to lower carryover stocks.
- In 2016-17, only 8-10 thousand tons of mentha stocks is available in all India basis, which is approx 30% down from last year.
- Limited supply from all major growing states as continuous rain restricts the arrival in markets.
- Demand from major importers like U.S and China is too expected to increase in coming weeks which tends to push Menthe oil price more than rs.1000/quintal.

#### Domestic trade Recommendation:

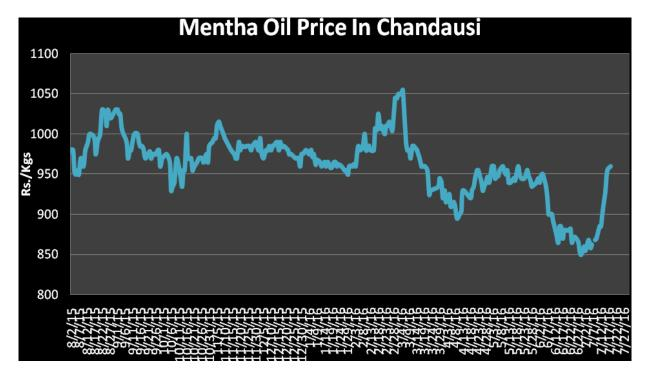
Mentha Oil prices are expected to trade up for midterm due to strong demand. Buy on dips would be highly recommended with target of Rs 980 per kg.



Indicative Mentha Oil Price Trend:



Above given chart showed price of Mentha price in major spot markets, markets are moving in the firm trend.



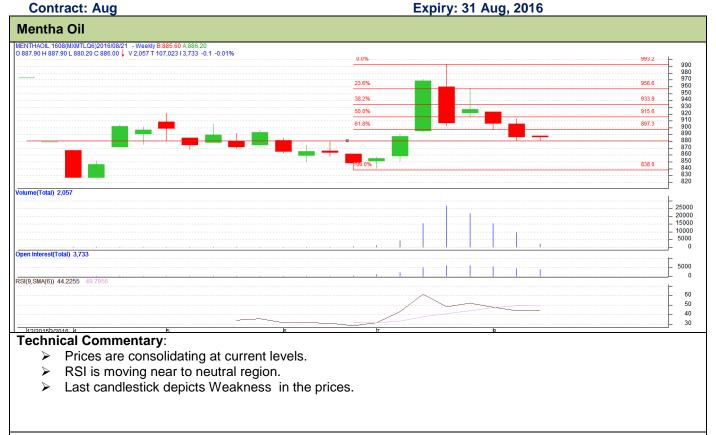
## Mentha Oil Spot Price Trend of Chandausi:



Mentha Oil Weekly Report 22 Aug 2016

Mentha Oil Technical Analysis (Weekly):-Commodity: Mentha Oil

# Exchange: MCX



Strategy: Buy	
---------------	--

Intraday Supports & Resistances			S2	S1	PCP	R1	R2	
Mentha Oil	MCX	Aug	805	835	886.1	950	960	
Intraday Trade Call*			Call	Entry	T1	T2	SL	
Mentha Oil	MCX	Aug	Buy	Above 880	900	910	875	
*Do not carry forward the position until the next Week.								

#### **Mentha Oil Weekly Prices**

Commodity	Center	Mentha Oi	Change	
		8/19/2016	8/12/2016	Change
	Chandausi	978	995	-17
	Sambhal	1030	1047	-17
Mentha Oil	Barabanki	1000	1025	-25
	Bareilly	945	970	-25
	Rampur	1025	1035	-10

Commodity	Center	DMO	Change



# Mentha Oil Weekly Report

			22 Aug 2016	
		8/19/2016	8/12/2016	
DMO	Chandausi	730	770	-40
	Sambhal	750	775	-25

Commodity	Center	Flakes		Change
		8/19/2016	8/12/2016	Change
Flakes	Chandausi	1080	1095	-15
	Sambhal	1070	1090	-20

Commodity	Center	Crystal		Change
		8/19/2016	8/12/2016	Change
Crystal	Chandausi	1120	1145	-25
	Sambhal	1120	1145	-25

## Mentha Oil Weekly Sum Arrival

Commodity	Center	Mentha O		
		Week End 13th Aug to 19th Aug 2016	Week End 6th Aug to 12th Aug 2016	Change
	Chandausi	67	115	-48
	Sambhal	575	900	-325
Mentha Oil	Barabanki	1600	2250	-650
	Bareilly	8	16	-8
	Rampur	22	30	-8
	Total	2272	3311	-1039

Disclaimer

The information and opinions contained in the document have been compiled from sources believed to be reliable. The company does not warrant its accuracy, completeness and correctness. Use of data and information contained in this report is at your own risk. This document is not, and should not be construed as, an offer to sell or solicitation to buy any commodities. This document may not be reproduced, distributed or published, in whole or in part, by any recipient here of for any purpose without prior permission from the Company. IASL and its affiliates and/or their officers, directors and employees may have positions in any commodities mentioned in this document (or in any related investment) and may from time to time add to or dispose of any such commodities (or investment). Please see the detailed disclaimer at http://www.agriwatch.com/Disclaimer.php © 2016 Indian Agribusiness Systems Pvt Ltd.