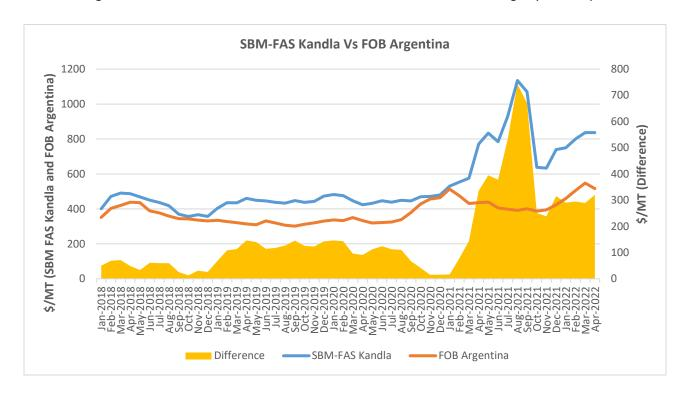


Soy Meal Fundamentals:

Todays Update- Soymeal Indore prices traded with weak sentiments at 50,500/MT amid soymeal import. However, In other markets traded with steady to mix sentiments. Soymeal prices in domestic market expected to trade range bound with weak bias between 48,000-55,000 in near term tracking Soymeal import.

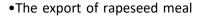


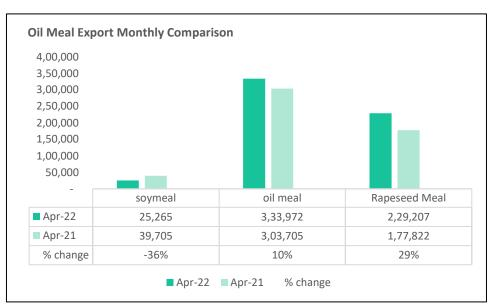
Month ended May'22, FOB Argentina monthly average prices remained at USD 473/ MT as compared to previous month at USD 516/MT. India's FAS Kandla soymeal price went down to USD 674 /MT as compared to USD 837/MT previous month. Soymeal FAS Kandla is still outpriced to FOB Argentina by USD 201/MT compared to previous month at USD 321/MT. Usually, FAS Kandla trades slightly higher than other GM soymeal but price difference between Indian soymeal and Argentina soymeal soared to \$743 in Aug'21 and USD 670 in Sept'21. India's Soymeal export is likely to remain weak for the next few months due to non-competitive prices in global markets. However spread between SBM FAS kandla and FOB SBM Argentina is expected to shrink on correction in Indian Soymeal prices.



Previous Update

- •According to Solvent Extractor Association of India, country's April'2022 soymeal exports declined by 36% to 25,265 metric tonne compared to 39,705 metric tonne in the same period last year.
- •Additionally, export of oilmeals for the month of April'2022 provisionally reported at 3,33,972 tonne compared to 3,03,705 tonne last year same period i.e. up by 10%.





in April'22 is reported at 2,29,207 metric tonnes against 1,77,822 metric tonnes during the last year same period i.e., up by 29%. Rapeseed meal export is picking up on new crop crushing and firm export demand.

USDA in its May'22 report, India's 2022-23 Soymeal production is estimated at 81.6 Lakh tonnes as compared to 81.6 Lakh tonnes in 2021-22. Soymeal export is estimated at 19 Lakh tonnes in 2022-23 Vs 21 Lakh tonnes in 2021-22.

Month ended April'22, FOB Argentina monthly average prices remained at USD 516/ MT as compared to previous month at USD 548/MT. India's FAS Kandla soymeal price went up to USD 837 /MT as compared to USD 837/MT previous month. Soymeal FAS Kandla is still outpriced to FOB Argentina by USD 321/MT compared to previous month at USD 289/MT. Usually, FAS Kandla trades slightly higher than other GM soymeal but price difference between Indian soymeal and Argentina soymeal soared to \$743 in Aug'21 and USD 670 in Sept'21. India's Soymeal export is likely to remain weak for the next few months due to non-competitive prices in global markets. However spread between SBM FAS kandla and FOB SBM Argentina is expected to shrink on correction in Indian Soymeal prices.

The Ministry of Consumer, Food and Public Distribution, has allowed import of GM soya mills for balance quantity of 5.50 lakh tonnes out of the estimated 12 lakh metric tonnes of August 2021 till 30 September 2022, reviewing the imported quantity and domestic prices at regular intervals. Necessary clearances etc. should be obtained by Animal Husbandry and Dairying Department and DGFT notification can take care of operational aspects, with the effect of this, soya meal is likely to trade with weak bias.



6 June, 2022

According to the Cordoba Grain Exchange, Argentina's soybean grinding jumped 9% on the prior season to 41.03 million mt in the marketing year which runs from April 2021 until March 2022, record high soy oil prices boosted bean processing.

- Crush to arrival ratio in March'22 stood at 108% as comared to previous month at 93%. It is inferred that old stocks is being crushed in March.
- According to Soybean Processoser Association of India, March'22 crushing stood 24% lower at 6.5 lakh tonne
 as compared to 8.5 lakh tonne previous year same period. While soybean crushing till March this Oil Year was
 low by 35% at 40.5 lakh tonne compared to 62.5 lakh tonne previous year. Additionally, soymeal production
 is expected to be lower at 32.34 lakh tonne in the ongoing Oil Year compared to 49.89 lakh tonne previous
 year. We expect lower crushing in April too on low export demand and tight crush margin.

Ex-factory rates (Rs/ton)				
Centres	04-Jun-22	03-Jun-22	Change	Parity To
Indore - 45%, Jute Bag	50500	51000	-500	Gujarat, MP
Kota - 45%, PP Bag	55000	55000	Unch	Rajasthan, Del, Punjab, Haryana
Dhulia/Jalna - 45%, PP Bag	52500	53000	-500	Mumbai, Maharashtra
Nagpur - 45%, PP Bag	52000	52000	Unch	Chattisgarh, Orissa, Bihar, Bangladesh, AP, Kar, TN
Nanded	53000	52500	500	Andhra, AP, Kar ,TN
Latur	55000	52000	3000	-
Sangli	49500	49000	500	Local and South
Solapur	51500	51500	Unch	Local and South
Akola – 45%, PP Bag	50500	50500	Unch	Andhra, Chattisgarh, Orrisa,Jharkhand, WB
Hingoli	53000	53000	Unch	Andhra, Chattisgarh, Orrisa,Jharkhand, WB
Bundi	54800	54800	Unch	-

Soy DOC at Ports			
Centers	Port Price		
Centers	03-Jun-22	03-Jun-22	Change
Kandla (FOR) (INR/MT)	NA	NA	-
Kandla (FAS) (USD/MT)	NA	NA	-
CNF Indonesia – Yellow SBM (USD/MT)	NA	NA	-



Rapeseed Meal	03-Jun-22	03-Jun-22	Change
FAS Kandla (USD/MT)	282	282	Unch
FOR Kandla (Rs/MT)	20300	20300	Unch
FOR Mundra (Rs/MT)	NA	NA	-
CNF Indonesia (USD/MT)	NA	NA	-

International Soy DOC			
Argentina FOB USD/MT	03-Jun-22	03-Jun-22	Change
Soybean Pellets	469	469	Unch
Soybean Cake Flour	469	469	Unch
Soya Meal	NR	NR	-
Soy Expellers	NR	NR	-

Sunflower (DOC) Rates	Ex-factory rates (Rs/ton)		
Centers	04-Jun-22	03-Jun-22	Change
Adoni	38000	38000	Unch
Khamgaon	NA	NA	-
Parli	NA	NA	-
Latur	37000	37000	Unch

Groundnut Meal (Rs/MT)	04-Jun-22	03-Jun-22	Change
Basis 45%, Saurashtra	32000	32000	Unch
Basis 40%, Saurashtra	27000	27000	Unch
GN Cake, Gondal	33000	33000	Unch

Mustard DOC	04-Jun-22	03-Jun-22	Change
Jaipur (Plant delivery)	19500	19000	500
Kandla (FOR Rs/MT)	20800	20300	500

Mumbai Oil Meal Quotes:			
Rs/M.T.	04-Jun-22	03-Jun-22	Change
G.N. Extr (45%)	30500	31000	-500
Kardi Extr	NA	NA	-
Undec Cottonseed Exp	34500	34500	Unch
Rice Bran Extr.	NA	NA	-
Sunflower Extr.	25000	25000	Unch
Rapeseed Extr.	NA	NA	-
Soymeal 48%	53374	53843	-469
Castor Extr.	11250	11150	100



Oilmeal Daily Fundamental Report

6 June, 2022

Disclaimer

The information and opinions contained in the document have been compiled from sources believed to be reliable. The company does not warrant its accuracy, completeness and correctness. Use of data and information contained in this report is at your own risk. This document is not, and should not be construed as, an offer to sell or solicitation to buy any commodities. This document may not be reproduced, distributed or published, in whole or in part, by any recipient hereof for any purpose without prior permission from the Company. IASL and its affiliates and/or their officers, directors and employees may have positions in any commodities mentioned in this document (or in any related investment) and may from time to time add to or dispose of any such commodities (or investment). Please see the detailed disclaimer at http://www.agriwatch.com/disclaimer.php © 2022 Indian Agribusiness Systems Limited