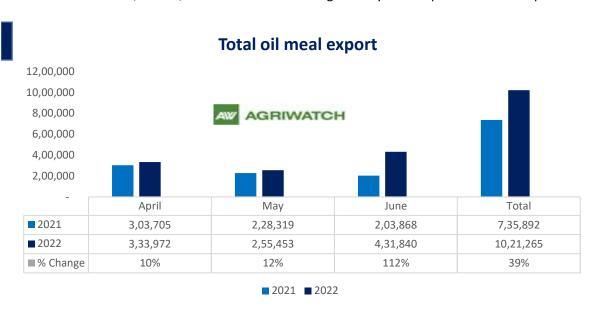
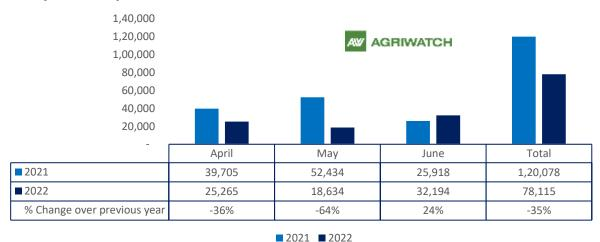


Soy Meal Fundamentals:

Todays Update- Soymeal Indore prices remained sideways at Rs. 50,500/MT amid weak export demand. However, in other markets soybean meal traded with steady to firm sentiments. Indore Soybean meal prices are currently 45% down YoY. Soymeal prices in the domestic market are expected to trade range bound with weak bias between 48,000-52,000 in near term tracking GM Soymeal import and weak export demand.



Soy meal export



Total oil meal exports in April- June'22went up by 39% to 10.21 Lakh tonnes vs 7.35 Lakh tonnes previous year same period. However, Soymeal exports went down by 35% to 0.78 Lakh tonnes in April-June'22 Vs 1.20 Lakh tonnes previous year same period. Soymeal exports went down due to over-priced Indian soymeal in the global markets. And during the first three months of the current financial year, there is a significant jump in export of rapeseed meal and reported at 706,904 tons compared to 384,807tons i.e., up by 84%. And in June 22 exports recorded up by 180% to 3.08 Lakh tonnes vs 1.10 Lakh tonnes in the previous year same period. Upon record crop of rapeseed and crushing resulted in the highest processing, availability of rapeseed meal and export. Currently India is the most competitive supplier of rapeseed meal to South Korea, Vietnam, Thailand

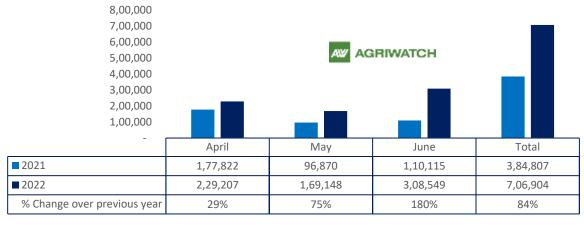


9 Aug, 2022

and other Far East Countries. In Upcoming months too, we expect good exports amid firm demand from South eastAsia.

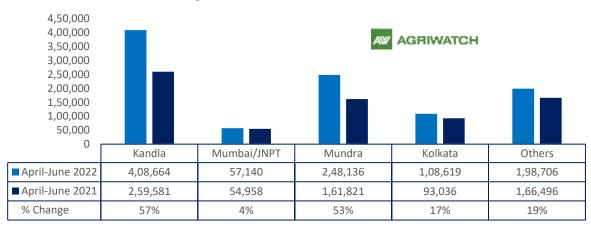
USDA has slashed India's 2022-23 soymeal production by 1.96% MoM. However, soymeal production estimate is up by 3% as compared to previous year. Low soybean production estimates has has lead to cut in soy meal production.

Rapeseed meal export



■ 2021 ■ 2022

Port wise Oil meal export



■ April-June 2022 ■ April-June 2021



9 Aug, 2022

Contrac	Ex-factory r	Ex-factory rates (Rs/ton)		
Centres	08-Aug-22	06-Aug-22	Change	Parity To
Indore - 45%, Jute Bag	50500	50500	Unch	Gujarat, MP
Kota - 45%, PP Bag	54500	53500	1000	Rajasthan, Del, Punjab, Haryana
Dhulia/Jalna - 45%, PP Bag	55000	55000	Unch	Mumbai, Maharashtra
Nagpur - 45%, PP Bag	53000	52500	500	Chattisgarh, Orissa, Bihar, Bangladesh, AP, Kar, TN
Nanded	54500	54500	Unch	Andhra, AP, Kar ,TN
Latur	55000	55000	Unch	-
Sangli	52000	51800	200	Local and South
Solapur	53000	53000	Unch	Local and South
Akola – 45%, PP Bag	50500	50000	500	Andhra, Chattisgarh, Orrisa,Jharkhand, WB
Hingoli	55000	55000	Unch	Andhra, Chattisgarh, Orrisa,Jharkhand, WB
Bundi	53300	53300	Unch	-

Soy DOC at Ports			
Centers	Port Price		
Centers	06-Aug-22	06-Aug-22	Change
Kandla (FOR) (INR/MT)	NR	NR	-
Kandla (FAS) (USD/MT)	NA	NA	-
CNF Indonesia – Yellow SBM (USD/MT)	NA	NA	-

Rapeseed Meal	06-Aug-22	06-Aug-22	Change
FAS Kandla (USD/MT)	NA	NA	-
FOR Kandla (Rs/MT)	NA	NA	-
FOR Mundra (Rs/MT)	NA	NA	-
CNF Indonesia (USD/MT)	NA	NA	-

International Soy DOC			
Argentina FOB USD/MT	06-Aug-22	06-Aug-22	Change
Soybean Pellets	Closed	Closed	-
Soybean Cake Flour	Closed	Closed	-





9 Aug, 2022

Soya Meal	Closed	Closed	-
Soy Expellers	Closed	Closed	-

Sunflower (DOC) Rates	Ex-factory r	Ex-factory rates (Rs/ton)		
Centers	08-Aug-22	06-Aug-22	Change	
Adoni	35000	35000	Unch	
Khamgaon	NA	NA	-	
Parli	NA	NA	-	
Latur	34000	34000	Unch	

Groundnut Meal (Rs/MT)	08-Aug-22	06-Aug-22	Change
Basis 45%, Saurashtra	32500	32500	Unch
Basis 40%, Saurashtra	28000	28000	Unch
GN Cake, Gondal	33000	33000	Unch

Mustard DOC	08-Aug-22	06-Aug-22	Change
Jaipur (Plant delivery)	19500	19500	Unch
Kandla (FOR Rs/MT)	20200	20200	Unch

Mumbai Oil Meal Quotes:			
Rs/M.T.	08-Aug-22	06-Aug-22	Change
G.N. Extr (45%)	32000	32000	Unch
Kardi Extr	NA	NA	-
Undec Cottonseed Exp	33500	34000	-500
Rice Bran Extr.	NA	NA	-
Sunflower Extr.	28000	28000	Unch
Rapeseed Extr.	NA	NA	-
Soymeal 48%	52957	53217	-260
Castor Extr.	12250	12250	Unch

Disclaimer

The information and opinions contained in the document have been compiled from sources believed to be reliable. The company does not warrant its accuracy, completeness and correctness. Use of data and information contained in this report is at your own risk. This document is not, and should not be construed as, an offer to sell or solicitation to buy any commodities. This document may not be reproduced, distributed or published, in whole or in part, by any recipient hereof for any purpose without prior permission from the Company. IASL and its affiliates and/or their officers, directors and employees may have positions in any commodities mentioned in this document (or in any related investment) and may from time to time add to or dispose of any such commodities (or investment). Please see the detailed disclaimer at http://www.agriwatch.com/disclaimer.php © 2022 Indian Agribusiness Systems Limited