

Oil meal Weekly Research Report

Contents

- ***** Executive Summary
- Outlook Cash Market
- ***** AW Oilseeds Index
- International Highlights
- Planted Area
- **❖** Soybean Domestic & International
- Soy meal
- * Technical Analysis Soybean
- * Rapeseed Mustard
- * RM Seed Supply, Rajasthan
- Technical Analysis RM Seed
- **Annexure Prices etc.**

Executive Summary

The weekly average domestic soybean prices traded lower on new crop arrival and weak global cues. Additionally, soymeal prices too went down amid GOI decision to import GM soymeal from five port, dragged by soybean too. However, Mustard remained firm mainly on tight inventory in the country, and bullish global dynamics.

According to IMD, the all India rainfall from 1st June to 15th September stood below normal at -5%. However, rainfall in first fortnight of September remained above normal at +53%. August has been deficient by -24% so far while in July it was -7% less than normal, in june it was +10% above normal.

The average weekly soybean plant delivery prices at Indore cash market decreased by 17.44% to Rs. 7,279 a quintal compared to Rs. 8,817 a quintal a week ago.

Currently this week, the daily arrivals in Madhya Pradesh is reported around 30,000 - 50,000 bags vs 15,000 - 35,000 bags last week, Maharashtra 30,000 - 50,000 bags vs 12,000 - 30,000 bags last week and in Rajasthan 40,00 - 6,500 vs 1,500 - 2,500 bags previous week.

Rapeseed Mustard witnessed mild loss by 0.5% to Rs.8,733/Qtl this week as compared to Rs 8,779/Qtl last week and arrival remains tight. In Sri Ganganagar, the weekly average prices of rapeseed oilcake too went down by 0.83% to Rs 3,235/Qtl from previous week at Rs. 3,262/qtl.

According to Solvent extractor association of india, India's Aug'2021 soymeal exports declined by 81% to 10,975 metric tonnes compared to 58,190 metric tonnes in the same period last year. Further, the soymeal shipments too declined by 38% to 155,757 metric tonnes in aggregate, during the months (April-Aug.) of financial year 2020-21 compared to 249,339 metric tonnes during the corresponding period last year.

Additionally, Export of oilmeals for the month of Aug'2021 provisionally reported at 164,831 tons compared to 171,515 tons in Aug 2020 i.e. down by 4%. The overall export of oilmeals during April – Aug 2021 is reported at 1,091,664 tons compared to 1,013,178 tons i.e. up by 8%.

Further, India's exports for rapeseed meal during April-Aug'2021 was up 11% at 542,630 metric tonnes compared to 487,060 metric tonnes during the same period previous marketing season.

The export of rapeseed meal in Aug'21 is reported at 63,058 metric tonnes against last year 50,580 metric tonnes during the same period i.e. up by 25%, However 14% down as compared to Aug20.



Outlook - Cash Market

Outlook - Soybean (Spot, Nagpur): The soybean prices is expected to trade lower with weak bias amid new crop arrival and weak global cues. The prices (Nagpur, Plant basis) are expected to feature range bound movement in the price band of 5,500 – 6,500 level.

Outlook - Soy meal:

Soymeal prices are likely to continue correction on weakness in soybean and GM soymeal import. The soy meal prices (Indore) are likely to feature range-bound movement between Rs. 60,000 - 75,000 /MT.

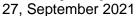
Outlook - Rapeseed-Mustard (Spot, Jaipur basis): Rapeseed-mustard is expected to feature firm tone in near term due to low availability in mandis, firm festive demand and bullish global cues. The seed prices are likely to witness the price levels between 8,000 –9,000/Qtl. in short-run.



International Highlights

- ❖ CBOT New-crop November soybeans gained 1 cents (0.08%) to \$ 12.85-1/2 a bushel for the week. January futures too declined to 1.6 cents (0.14%) to at \$ 12.94-1/4 a bushel on conducive weather condition in Midwest US, Ida hurricane and lower weekly export to china.
- ❖ In 2021/22, Argentina soybean export likely to remain tight due to Reduced supplies on higher biodiesel use. However, soymeal demand in near term remains firm due to good demand from india.
- ❖ Falling Canadian canola production leading to global tight supply and reduced Canadian supply has increased demand for Australian canola.
- China buys Brazilian soybeans as hurricane Ida in USA has damaged the major grain elevators and led to suspension of operation.
- ❖ Low water level in Parana River is still an issue affecting exports from Argentina and Brazil.
- As on 15th September'21, According to the data released by NOPA, US crushed increased in Aug'21 by 2.38% to 158.84 million bushels (4.32 MMT) of soybeans in Aug'21 vs last month 155.15 million bushels (4.22 MMT). However, it has declined by 3.79% YoY.
- ❖ In the September'21 report, the USDA has raised US 2021/22 soybean estimates at 119.03 million tonnes compared to previous month 118.08 million tonnes . It has kept the Brazil's 2021/22 soybean production unchanged to 144 million tonnes compared to previous month.
- ❖ Besides, India soybean 2021/22 production estimates kept unchanged to 11.2 million tonnes. while Argentina's soybean estimate kept unchanged to 52 million tonnes from previous month.
- ❖ The global 2021/22 soybean production estimate increased to 384.42 million tonnes vs 383.63 million tonnes in the previous month report by USDA. World 2021/22 soymeal production is estimated slightly down at 258.45 million tonnes vs 258.68 million tonnes in its previous estimate.
- Brazil's soybean exports stood at 5.79 MMT in Aug'21 vs 5.57 MMT last year same period Additionally, in Sept'21 soybean export estimated at 4.83 MMT vs 3.91 MMT last year same period. – ANEC
- CONAB has raised Brazil's 2020/21 soybean crop estimate to 135.98 million tonnes in August vs 135.91 million tonnes in July forecast and 124.845 million tonnes in 2019/20. The country's August 2020/21 soybean exports estimates decreased to 83.42 million tons vs 86.69 million tons in July forecast and 83 million tons in 2019/20.
- ❖ Buenos Aires Gain Exchange has estimated the Argentine 2020/21 soybean crop harvest to 43.5 million tonnes vs 49 million tonnes in the 2019/20 season.

Oil meal Weekly Report





- ❖ The Rosario exchange has estimated its Argentina's 2021/22 soy harvest forecast to 49 million tonnes vs previous season's crop to 45 million tonnes.
- ❖ In the Aug'21 report, the USDA has kept India's 2021/22 rapeseed production estimates unchanged at 8.5 million tonnes compared to previous month. However, Canada rapeseed production estimate for 2021/22 at 14.0 MMT down 2.0 MMT (13%) from last month, 5.5 MMT (28%) from last year, and 31% below the 5-year average.
- ❖ Further, EU Rapeseed production estimates eased to 16.80 million tonnes million tonnes vs 17 MMT last month and for China, the estimates remain unchanged to 14.00 million tonnes.
- ❖ The global 2020/21 rapeseed production estimate decreased to 68.17 million tonnes vs 69.97 million tonnes in the previous month. World 2021/22 rapeseed meal production estimate eased at 39.16 million tonnes vs 39.69 million tonnes in its previous estimate.
- ❖ Stats Canada has estimated Canada canola production at 12.8 MMT about 2 MMT less than Aug21 estimates.



Soybean

Weakness continued in soybean prices on new crop arrival amid weak global cues. Soybean prices are likely to trade range bound with weak bias.

GOI has asked state governments for disclosure of edible oils/oil seed stock by millers, refiners, whole seller traders etc. and weekly monitoring of prices for transparency.

As on 17th September'21, Soybean sowing is up by 0.47% as compared to last year. Total area covered is 121.77 lakh ha against 121.20 lakh ha last year same period. in Madhya Pradesh soybean sowing is down by 5%, in Maharastra sowing is up by 6%.

As on 5th September, SOPA reported 15.46% area in very good condition, 22.97% area in good condition, 42.20% area in normal condition and 12.83% area in poor condition. Additionally, crop in Maharashtra and Madhya Pradesh is in grain filling stage.

SOPA has pegged the soyabean acreage at 115.5 lakh hectare, while the government estimates stood at 121.59 lakh hectare.

The average weekly soybean plant delivery prices at Indore cash market decreased by 17.44% to Rs. 7,279 a quintal compared to Rs. 8,817 a quintal a week ago.

Currently this week, the daily arrivals in Madhya Pradesh is reported around 30,000 - 50,000 bags vs 15,000 - 35,000 bags last week, Maharashtra 30,000 - 50,000 bags vs 12,000 - 30,000 bags last week and in Rajasthan 40,00 - 6,500 vs 1,500 - 2,500 bags previous week.

Agriwatch has estimated its India's 2020/21 soybean output estimate to 10.5 million tonnes, up 20% from 8.74 million tonnes in 2019/20. USDA has pegged it at 11.2 million tonnes.

Soy oil import scenario – According to SEA, Soy oil imports fell 53.81 percent in Aug y-o-y to 1.82 lakh tons from 3.94 lakh tons in Aug 2020. For the current oil year 2020-21 (Nov 2020 -October 2021), soy oil for period of Nov.20- Jul'21 saw fall in imports to 22.30 lakh tons compared to 23.95 lakh tons in corresponding period last oil year, low by 6.89 percent compared to corresponding period last oil year

The major buyers are as follows: Agrawal, Neemuch, Shanti Overseas, Living Food, Goyal Protein, Bansal-Bhopal, Vippy-Dewas, ABIS, Sneha, Ruchi Soya, Shalimar Katol, Vippy Dewas, Dhanuka Neemuch, Avi Agri Ujjain, M.S. Neemuch, RH Seoni, Prakash, Kriti Dewas, Mahakali, Prestige Dewas, Itarsi Oil, Sanwaria Itarsi, MS Solvex Neemuch, MS Soya Pachore, during the week.

Outlook: Domestic soybean prices are likely to trade rangebound on weak bias amid new crop arrival and weak global cues in near term.



International:

CBOT New-crop November soybeans gained 1 cents (0.08%) to \$ 12.85-1/2 a bushel for the week. January futures too declined to 1.6 cents (0.14%) to at \$ 12.94-1/4 a bushel on conducive weather condition in Midwest US, Ida hurricane and lower weekly export to china.

Falling Canadian canola production leading to global tight supply and reduced Canadian supply has increased demand for Australian canola.

In 2021/22, Argentina soybean export likely to remain tight due to Reduced supplies on higher biodiesel use.

China buys Brazilian soybeans as hurricane Ida in USA has damaged the major grain elevators and led to suspension of operation.

Low water level in Parana River is still an issue affecting exports from Argentina and Brazil.

As of 19th sept, USDA has estimated 6% US soybean has been harvested almost same at five year average.

As of 19th sept, USDA has estimated 58% of soybean is in good to excellent condition vs 57% last year.

As on 21st September, USDA reported 26% of soybean production is within an area experiencing drought.

According to USDA September21 report, China's total soybean imports estimate in 2020-21 up by 1MMT to 98 MMT and the upcoming season soy import stood at 101 MMT.

In the September'21 report, the USDA has raised US 2021/22 soybean estimates at 119.03 million tonnes compared to previous month 118.08 million tonnes . It has kept the Brazil's 2021/22 soybean production unchanged to 144 million tonnes compared to previous month.

Besides, India soybean 2021/22 production estimates kept unchanged to 11.2 million tonnes. while Argentina's soybean estimate kept unchanged to 52 million tonnes from previous month.

Brazil's soybean exports is estimated to reach to 5.79 MMT in Aug'21 vs 5.57 MMT last year same period Additionally, in Sept'21 soybean export estimated at 4.83 MMT vs 3.91 MMT last year same period. – ANEC

CONAB has raised Brazil's 2020/21 soybean crop estimate to 135.98 million tonnes in August vs 135.91 million tonnes in July forecast and 124.845 million tonnes in 2019/20. The country's August 2020/21 soybean exports estimates decreased to 83.42 million tons vs 86.69 million tons in July forecast and 83 million tons in 2019/20.

Buenos Aires Gain Exchange has estimated the Argentine 2020/21 soybean crop harvest to 43.5 million tonnes vs 49 million tonnes in the 2019/20 season.

Oil meal Weekly Report



27, September 2021

The Rosario exchange has estimated its Argentina's 2021/22 soy harvest forecast to 49 million tonnes vs previous season's crop to 45 million tonnes.

The international soybean prices are expected to feature range bound movement with weak bias on improved weather condition, good crop condition and ida hurricane in US. However it may get underpinned from strong Chinese soybean demand in near term.



Soymeal

The domestic weekly average soymeal price went down as compared to previous week on weakness in soybean price. Additionally, GOI decision to allow to import GM soymeal via five ports till 31st oct'21 too dragged soymeal price. Arrival of new crop putting more pressure on soymeal price in near term.

In addition to existing two ports Nhava sheva and and LCS petrapole, GOI has allowed to import GM soymeal via three additional port - Mumbai sea port, Tuticorin sea port and Visakhapatnam sea port.

GOI has extended the GM soymeal import date to 31st January, 2022, previously it was 31st Oct21.

India's 2020-21 soymeal export likely to remain weak, as india is now totally outpriced in world market Indian soymeal. Export is expected to remain below 17 lakh metric tons. The high price of soybean meal has hit not only the export of soymeal but also the poultry farmers mainly small farmers and finding very difficult to survive in this difficult time.

According to USDA, US Aug'21 monthly average soymeal export price eased by \$3 to \$422/ton as compared to last month. Brazil Aug'21 monthly average soymeal export price eased by \$8 at \$418/ton as compared to previous month. Argentina Aug'21 monthly average soymeal export price too eased by \$3 at \$393/ton as compared to previous month. India's August soymeal export price surged to over \$1100/ton due to short supply, However, prices has declined in last few trading session.

According to USDA September report, world 2021/22 soymeal production is estimated higher at 258.45 million tonnes vs 249.75 million tonnes against last year record.

According to Solvent extractor association of india, India's Aug'2021 soymeal exports declined by 81% to 10,975 metric tonnes compared to 58,190 metric tonnes in the same period last year. Further, the soymeal shipments too declined by 38% to 155,757 metric tonnes in aggregate, during the months (April-Aug.) of financial year 2020-21 compared to 249,339 metric tonnes during the corresponding period last year.

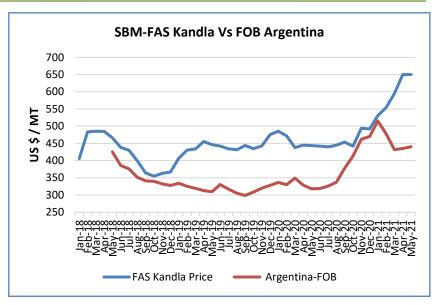
Additionally, Export of oilmeals for the month of Aug'2021 provisionally reported at 164,831 tons compared to 171,515 tons in Aug 2020 i.e. down by 4%. The overall export of oilmeals during April – Aug 2021 is reported at 1,091,664 tons compared to 1,013,178 tons i.e. up by 8%.



The soymeal export price spread of India vs Argentina (FAS Kandla and FOB Argentina) have further declined to US \$ 210/MT in May'21 vs US \$ 215/MT in April'21, leading incompetitiveness for Indian soymeal exports.

The domestic weekly average soymeal prices at Indore was 9.9% down to Rs 77,166/MT and was quoted between Rs 70,000 — 84,000/MT compared to the weekly average of Rs 84,833 /MT and was traded between the price ranges of Rs 84,000 — 86,000/MT previous week.

Weekly average prices at various centers also closed lower side compared to last



week prices. At Latur, the weekly average soymeal prices declined by 11.3% to Rs. 75,500 /MT compared to Rs. 84,000 /MT a week ago, in Nanded it was quoted 5.4% down at Rs. 83,833/MT compared to Rs. 88,333/MT a week ago. In Kota the meal prices down by 5.8% to Rs. 85,833/MT compared to Rs. 90,833/MT previous week.

Outlook: Soybean meal prices are expected to continue correction from higher level on weakness in soybean and and GM soymeal import.

Previous updates:

CBOT New-crop November soybeans fell 2.4 cents (0.19%) to \$ 12.84-1/2 a bushel for the week. January futures too declined to 1.6 cents (0.14%) to at \$ 12.93-1/4 a bushel on conducive weather condition in Midwest US.

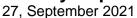
In the Aug'21 report, the USDA has raised US 2021/22 soybean estimates at 118.08 million tonnes compared to previous month 119.88 million tonnes . It has kept the Brazil's 2021/22 soybean production unchanged to 144 million tonnes compared to previous month.

Besides, India soybean 2021/22 production estimates kept unchanged to 11.2 million tonnes. while Argentina's soybean estimate kept unchanged to 52 million tonnes from previous month.

The global 2021/22 soybean production estimate decreased to 383.63 million tonnes vs 385.22 million tonnes in the previous month report by USDA. World 2021/22 soymeal production is estimated slightly down at 258.68 million tonnes vs 260.62 million tonnes in its previous estimate.

The Brazilian state run agricultural agency, CONAB Brazil's July 2020/21 soybean crop estimate increased at 135.92 million tonnes vs 135.86 million tonnes in June'21 forecast and 124.845 million tonnes in 2019/20 in its recent report.

Oil meal Weekly Report





According to the data released by NOPA, US crushed 155.10 million bushels of soybeans in July'21. The soybean processing was up from 152.4 million bushels in June and 172.8 million bushels in July 2020.

Export of oilmeals for the month of July 2021 provisionally reported at 191,188 tons compared to 262,275 tons in July 2020 i.e. down by 27%. The overall export of oilmeals during April – July 2021 is reported at 926,833 tons compared to 841,663 tons i.e. up by 10%.

Export of oilmeals for the month of July 2021 provisionally reported at 191,188 tons compared to 262,275 tons in July 2020 i.e. down by 27%. The overall export of oilmeals during April – July 2021 is reported at 926,833 tons compared to 841,663 tons i.e. up by 10%.



Technical Analysis:

NCDEX Soybean Futures - October Contract

Soybean Spot, Nagpur





Support & Resistance NCDEX Soybean - October contract

S1	S2	PCP	R1	R2
5500	5000	5912	6300	6500

- Soybean posted loss on sellers pressure.
- > Prices closed below 9-day and 18-day EMA indicating weak tone in near term.
- > RSI remained down indicating weak buying strength.
- ➤ The prices are expected to feature loss in the coming week.
- ➤ Trade Recommendation (NCDEX Soybean Oct) Week: sell Levels: Above 6000 T1 –5800 ; T2- 5600, SL –6200



Rapeseed - Mustard Seed

This week Rapeseed-mustard seed prices witnessed mild loss and likely to remain elevated on tight supply in the country and bullish global cues.

There is significant demand for RM seed oil especially from the states of North India like Bihar, Uttar Pradesh and West Bengal and likely to rise significantly during the winter season, during the festival and pickle making season.

Mustard prices likely to underpinned by, firm demand, declining stock and arrival, strength in oilseed complex, and strength in CME canola futures due to lower production due to prolonged heatwave in Canada.

It is estimated that approximately 75-80% of the current mustard crop has been crushed, while 20-25% of the crushing is yet to be done.

Rapeseed Mustard witnessed mild loss by 0.5% to Rs.8,733/Qtl this week as compared to Rs 8,779/Qtl last week and arrival remains tight. In Sri Ganganagar, the weekly average prices of rapeseed oilcake too went down by 0.83% to Rs 3,235/Qtl from previous week at Rs. 3,262/qtl.

This week all india mustard arrival witnessed mild gains to 11.80 lakh as compared to previous week at 11.20 lakh bags.

AW has revised India's 2021/22 rapeseed-mustard production up to 8.54 million tonnes from 8.0 million tonnes estimated in its previous forecast and it is up 18% from 7.21 million tonnes estimated last season. The Government estimation of mustard crop is high at 10.4 MT. The COOIT has estimated mustard production at 8.90 MT.

India's exports for rapeseed meal during April-Aug'2021 was up 11% at 542,630 metric tonnes compared to 487,060 metric tonnes during the same period previous marketing season. The export of rapeseed meal in Aug'21 is reported at 63,058 metric tonnes against last year 50,580 metric tonnes during the same period i.e. up by 25%, However 14% down as compared to Aug20.

Improved rapeseed-oilcake shipments to the traditional destinations will continue to lend support to the oilcake prices at higher levels. South Korea, Vietnam, Thailand, Bangladesh and few other south-east Asian countries were the major buyers of mustard meal of Indian origin.

According to Solvent Extractor Association of India, Rapeseed (canola) oil import stood at 12,437 lakh tons imports in Aug compared to 20,801 lakh tons in last year for same period.



International

Canada canola production is down by 31% as compared to five-year average, yield down by 32%. However, area stood 1% up as compared to five-year average. Canola importers may switch to other countries such as Ukraine, Australia, for substitutes amid lower production. There will be very little canola left for export in Canada.

Stats Canada has estimated Canada 2021/22 Canola crop at 12.8 MMT.

As of July 29, Ukrainian farmers had completed the harvest on 568,500 ha, 56.5% of the expected area, and gathered 1.48 million MT of rapeseed. The Ukrainian export potential of rapeseeds this season, according to USDA expectations, will increase to 2.7 million MT, which is 10.7% higher than the 2020/21 season, but below the record of 3 million MT in the 2019/20 season.

In the September'21 report, the USDA has kept India's 2021/22 rapeseed production estimates unchanged at 8.5 million tonnes compared to previous month. However, Canada's rapeseed production estimates eased to 14 million tonnes as compared to 16 million tonnes last month. Canadian canola production is lowered because as early-season drought conditions impact yields and offset an increase to area. Further, EU production estimates eased to 16.8 million tonnes vs 17 MMT last month and for China, the estimates remain unchanged to 14.00 million tonnes. The global 2020/21 rapeseed production estimate decreased to 68.17 million tonnes vs 74.14 million tonnes in the previous month. World 2021/22 rapeseed meal production estimate eased at 39.16 million tonnes vs 41.29 million tonnes in its previous estimate.

Previous Updates

India's exports for rapeseed meal during April-July 2021 was up 10% at 479,572 metric tonnes compared to 436,480 metric tonnes during the same period previous marketing season.

The export of rapeseed meal in July'21 is reported at 94,765 metric tonnes against last year 148,170 metric tonnes during the same period i.e. lower by 36%, However 14% down as compared to June21.

India imported 1033.06 tons rapeseed (Canola) oil in Apr 2021 v/s 506.00 tons imports in Apr 2020. While, for the period of April2020-March2021 imports rose to 42,720.05 tons compared to 54,426.39 tons in last oil year.

The Solvent Extractors' Association (SEA) of India has urged the government to include rational provision in ASEAN agreement to restrict or regulate the imposition of export duty by the palm oil exporting countries. SEA feels that this will ensure a level-playing field for both the countries that export and import palm oil.

To support their local industry, that country has kept export duty and levy low on finished goods such as RBD palmolein.

Oil meal Weekly Report





Higher palm oil imports by India has always hit the domestic mustard oil demand and the rapeseed-mustard crush margins.

The Food Safety and Standards Authority of India (FSSAI) has ordered prohibiting blending of mustard oil.

Director, Indian Council of Agricultural Research – Directorate of Rapeseed Mustard Research, expects productivity of the rapeseed-mustard to improve in 2020-21 from last year's level of 1.42-1.48 tonnes per ha, on adequate soil moisture and better package of practices.

The MSP for rapeseed-mustard has been increased in line with the recommendations of Swaminathan Commission to Rs. 4,650 per quintal for marketing season 2021-22 from Rs. 4,425 per quintal in 2020-21 an increase of Rs. 225 a quintal.

Outlook: RM Seed is expected to remain elevated above Rs 8,000/Qtl as market has gained due to short supply and good mustard oil demand, additionally strength in other oilseed complex and global market too underpinning RM seed price.



Technical Analysis:

NCDEX RM Seed Futures October Contarct



RM Seed Spot, Jaipur



*Note: Daily Chart

Support & Resistance NCDEX RM Seed - October contract					
S1	S2	PCP	R1	R2	
8500	8300	8520	8800	9000	

- > RM seed witnessed mild loss on buyers interest, this week.
- > Prices closed near 9-day and 18-day EMA indicating firm tone in near term.
- > RSI and stochastic level indicating firm buying strength.
- > MACD crossover indicates bearish tone in near term.
- ➤ Trade Recommendation (NCDEX Rapeseed-Mustard —Oct) Week: buy 8500 Levels: T1-8650, T2- 8750, SL —8450.

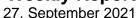


Annexure

Soy DOC Rates at Different Cen				
Control	Ex-factory r	rates (Rs/ton)		
Centres	23-Sep-21	16-Sep-21	Change	Parity To
Indore - 45%, Jute Bag	70000	84000	-14000	Gujarat, MP
Kota - 45%, PP Bag	80000	91000	-11000	Rajasthan, Del, Punjab, Haryana
Dhulia/Jalna - 45%, PP Bag	79500	87000	-7500	Mumbai, Maharashtra
Nagpur - 45%, PP Bag	72000	85000	-13000	Chattisgarh, Orissa, Bihar, Bangladesh, AP, Kar, TN
Nanded	75000	88000	-13000	Andhra, AP, Kar ,TN
Latur	75000	84000	-9000	-
Sangli	67000	82000	-15000	Local and South
Solapur	82000	82000	Unch	Local and South
Akola – 45%, PP Bag	75000	75000	Unch	Andhra, Chattisgarh, Orrisa,Jharkhand, WB
Hingoli	63500	63500	Unch	Andhra, Chattisgarh, Orrisa,Jharkhand, WB
Bundi	78000	89000	-11000	-

Soy DOC at Ports				
Contara	Port Price			
Centers	22-Sep-21	15-Sep-21	Change	
Kandla (FOR) (INR/MT)	NR	NR	-	
Kandla (FAS) (USD/MT)	NR	NR	-	
CNF Indonesia – Yellow SBM (USD/MT)	NR	NR	-	

Rapeseed Meal	22-Sep-21	15-Sep-21	Change
FAS Kandla (USD/MT)	0	0	Unch
FOR Kandla (Rs/MT)	0	0	Unch
FOR Mundra (Rs/MT)	0	0	Unch
CNF Indonesia (USD/MT)	0	0	Unch





International Soy DOC					
Argentina FOB USD/MT	22-Sep-21	15-Sep-21	Change		
Soybean Pellets	413	410	3		
Soybean Cake Flour	413	410	3		
Soya Meal	0	0	Unch		
Soy Expellers	0	0	Unch		

Sunflower (DOC) Rates	Ex-factory rates (Rs/ton)			
Centers	23-Sep-21	16-Sep-21	Change	
Adoni	40000	40000	Unch	
Khamgaon	0	0	Unch	
Parli	0	0	Unch	
Latur	39000	39000	Unch	

Groundnut Meal (Rs/MT)	23-Sep-21	16-Sep-21	Change
Basis 45%, Saurashtra	44000	47000	-3000
Basis 40%, Saurashtra	42000	43000	-1000
GN Cake, Gondal	45000	51000	-6000

Mustard DOC	23-Sep-21	16-Sep-21	Change
Jaipur (Plant delivery)	21800	21500	300
Kandla (FOR Rs/MT)	22900	21800	1100

Mumbai Oil Meal Quotes:				
Rs/M.T.	23-Sep-21	16-Sep-21	Change	
G.N. Extr (45%)	44000	43000	1000	
Kardi Extr	0	0	Unch	
Undec Cottonseed Exp	33000	33500	-500	
Rice Bran Extr.	0	0	Unch	
Sunflower Extr.	27000	30500	-3500	
Rapeseed Extr.	0	0	Unch	
Soymeal 48%	74086	88696	-14610	
Castor Extr.	8250	9450	-1200	



MSP of Rabi Oilseeds for Marketing Season 2021-22-GOI

SI. No	Crops	MSP for Rabi 2021-22	MSP for Rabi 2020-21	Increase in MSP (Absolute)
1	Rapeseed-mustard	4,650	4,425	225
2	Safflower	5,327	5,215	112

The Cabinet Committee on Economic Affairs (CCEA) chaired by the Hon'ble Prime Minister Shri Narendra Modi has approved the increase in the Minimum Support Prices (MSPs) for all mandated Rabi crops for marketing season 2021-22.

Government has increased the MSP of Rabi crops for marketing season 2021-22, to ensure remunerative prices to the growers for their produce. This increase in MSP is in line with the recommendations of Swaminathan Commission.

Among the Rabi oilseeds the MSP for rapeseed-mustard has been increased to Rs. 4,650 per quintal for marketing season 2021-22 from Rs. 4,425 per quintal in 2020-21 an increase of Rs. 225 a quintal.

The MSP of safflower to Rs. 5,327 a quintal from earlier Rs. 5,215 per quintal an increase of Rs 112 per quintal.



MSP of Kharif Oilseeds for Marketing Season 2021-22 - GOI

SI. No	Crops	MSP for Kharif 2021-22	MSP for Kharif 2020-21	Increase in MSP (Absolute)
1	Groundnut	5550	5275	275
2	Sunflower seed	6015	5885	130
3	Soybean (yellow)	3950	3880	70
4	Sesamum	7307	6855	452
5	Nigerseed	6930	6695	235

The Cabinet Committee on Economic Affairs (CCEA) chaired by the Hon'ble Prime Minister Shri Narendra Modi has approved the increase in the Minimum Support Prices (MSPs) for all mandated Kharif crops for marketing season 2021-22.

Government has increased the MSP of Kharif crops for marketing season 2020-21, to ensure remunerative prices to the growers for their produce.

Among the Kharif oilseeds the MSP for groundnut has been increased to Rs. 5500 per quintal for marketing season 2020-21 from Rs.5275 per quintal in 2019-20 an increase of Rs.275 a quintal.

The MSP of sunflower to Rs. 6015 a quintal from earlier Rs. 5885 per quintal an increase of Rs 130 per quintal, Soybean-yellow to Rs. 3950 a quintal to Rs. 3880 per quintal last season, an increase of Rs. 70 a quintal, Sesamum to Rs. 7307 a quintal from 6855 earlier, an increase of Rs. 452 a quintal and the MSP of Nigerseed have been increased to Rs. 6930 a quintal from Rs. 6695 a quintal earlier, increase of Rs 235 per quintal.

Among all the Kharif crops, the highest increase in MSP is proposed for sesamum (Rs 452 per quintal) followed by Tur (Rs 300 per quintal) and Urad (Rs 300 per quintal). The differential remuneration is aimed at encouraging crop diversification.



India's Oilseeds Production Seen at 361.0 Lakh Tonnes vs 365.7 Lakh Tonnes in 4nd Adv Est. for 2020-21- GOI

The 4nd Advance Estimates of production of oilseeds for 2020-21 have been released by the Department of Agriculture, Cooperation and Farmers Welfare on 11th Aug, 2021. The assessment of production of different crops is based on the feedback received from States and validated with information available from other sources.

The revised estimated production of major Oilseeds during 2020-21 is as under:

Total Oilseeds production in the country during 2020-21 is estimated at record 36.10 million tonnes which is higher by 2.88 million tonnes than the production during 2019-20. Further, the production of oilseeds during 2020-21 is higher by 5.56 million tonnes than the average oilseeds production of 30.55 million tonnes.

- Groundnut 102.1 lakh tonnes vs 99.52 lakh tonnes in 2019-20.
- Castorseed 17.76 lakh tonnes vs 18.42 lakh tonnes
- Sesamum 8.12 lakh tonnes vs 6.58 lakh tonnes
- Nigerseed 0.41 lakh tonnes vs 0.41 lakh tonnes (No difference)
- Soybean 129 lakh tonnes vs 112.26 lakh tonnes
- Sunflower 2.24 lakh tonnes vs 2.13 lakh tonnes
- Rapeseed-mustard 10.11 lakh tonnes vs 91.24 lakh tonnes
- Linseed 1.40 lakh tonnes vs 1.21 lakh tonnes
- Safflower 0.34 lakh tonnes vs 0.44 lakh tonnes.

The 1st Advance Estimates of production of soybean and groundnut for 2021-22 have been released by the Department of Agriculture, Cooperation and Farmers Welfare on 21st September, 2021. The assessment of production of different crops is based on the feedback received from States and validated with information available from other sources.

- Groundnut 8.25 million tonnes vs 8.55 million tons last year.
- Soyabean 12.72 million tonnes vs 11.2 million tons last year.

Total kharif oilseeds production in the country during 2021-22 is estimated at 23.39 million tonnes which is higher by 2.96 million tonnes than the average oilseeds production of 20.42 million tonnes.



Sown Area – Kharif Oilseeds, India 2021-22

In the lastest official Kharif oilseeds planting report by the Ministry of Agriculture, the total coverage area under Kharif oilseeds is reported at 193.95 lakh hectares, an decrease by 1.27% from 196.45. lakh ha in the corresponding period of last year. Of the major oilseeds, soybean sowing is reported up by 0.47% at 121.77 lha compared to 121.20 lha during the corresponding period of last year, groundnut at 49.14 lha vs 50.98 lha, sesamum 13.31 lha vs 13.99 lha, castor seed at 6.96 lha vs 7.34 lha and niger at 1.13 lha vs 1.57 lha, during the same period last year. We feel country's final area under oilseeds to be above normal by 5-7% this season

As on 17th September

	Normal Area	2019-20	2020-21	% Change
Groundnut	41.7	50.98	49.14	-3.60%
Soybean	112.88	121.20	121.77	0.47%
Sunflower	1.42	1.23	1.51	23.20%
Sesamum	13.13	13.99	13.31	-4.91%
Niger	1.95	1.57	1.13	-28.06%
Castor	8.95	7.34	6.96	-5.13%
Total Oilseeds	180.03	196.45	193.95	-1.27%

Area in Lakh Hectares

Source- GOI



Sown Area – *Rabi* Oilseeds, India 2020-21

In the latest official rabi oilseeds planting report, by the Ministry of Agriculture, the total coverage area under rabi oilseeds is reported at 83.60 lakh hectares, up 5% from 79.37 lakh ha in the corresponding period of last year. Of the major oilseeds, rapeseed-mustard sowing is reported up by 7% at 73.89 lha compared to 68.84 lha during the corresponding period of last year. Groundnut at 4.57 lha vs 4.65 lha, safflower at 0.58 lha vs 0.63 lha, sunflower at 1.01 lha vs 1.02 lha, sesamum 0.44 lha vs 0.56 lha, linseed at 2.90 lha vs 3.34 lha and other 0.21 lha vs 0.33 lha during the same period last year.

Area in Lakh Hectares

Сгор	Normal Area (5 Year Avg.)	As on 22 Jan. 2021	As on 22 Jan. 2020	% Change
Rapeseed/Mustard	59.44	73.89	68.84	7.3
Groundnut	7.28	4.57	4.65	-1.7
Safflower	1.18	0.58	0.63	-7.9
Sunflower	2.41	1.01	1.02	-1.0
Sesamum	0.00*	0.44	0.56	-21.4
Linseed	2.75	2.90	3.34	-13.2
Others	0.13	0.21	0.33	-36.4
Total Oilseeds	73.19	83.60	79.37	5.3

Source: MoA, GOI

Disclaimer

The information and opinions contained in the document have been compiled from sources believed to be reliable. The company does not warrant its accuracy, completeness and correctness. Use of data and information contained in this report is at your own risk. This document is not, and should not be construed as, an offer to sell or solicitation to buy any commodities. This document may not be reproduced, distributed or published, in whole or in part, by any recipient hereof for any purpose without prior permission from the Company. IASL and its affiliates and/or their officers, directors and employees may have positions in any commodities mentioned in this document (or in any related investment) and may from time to time add to or dispose of any such commodities (or investment). Please see the detailed disclaimer at http://www.agriwatch.com/Disclaimer.asp