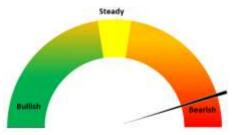


Oilseeds Domestic Fundamentals:

Today's Update-

Today in Indore, soybean plant prices went down by 1.89% to Rs. 5,200/qtl. heavy crop arrivals. In other cash market soybean traded with weak bias. Soybean (plant delivery, Indore) prices are expected to trade with weak bias in the range of 5,000-5,300/qtl levels in the near-term tracking weak soymeal demand, soy meal import and weak demand from crushers on squeeze in crush margin, high ending stock and decline in edible oil prices.



According to the 1st Advance Estimates of production of major Kharif crops for 2022-23 released by the Ministry of Agriculture and Farmers Welfare, total kharif oilseed production during 2022-23 is estimated at 235.73 lakh tonne. Under the Major Oilseeds, Groundnut production is estimated at 83.69 lakh tonne. Soybean and Sunflower production are estimated to be at 128.92 lakh tonne and 1.4 lakh tonne, respectively.

| Crop | 4th advance estimate 2021-22 | 1st advance estimate 2022-23 | % Change over previous year | |
|-------------|---------------------------------|---------------------------------|--------------------------------|--|
| Groundnut | 83.75 | 83.69 | -0.1% | |
| Soybean | 129.95 | 128.92 | 0.8% | |
| Castorseed | 16.11 | 15.08 | 6.4% | |
| Sesamum | 7.62 | 6.34 | 6.8% | |
| Nigerseed | 0.34 | 0.3 | 1.8% | |
| Sunflower | 1.12 | 1.4 | 25.0% | |
| Total | 238.88 | 235.73 | 1.3% | |
| Source: MoA | | U | Init: Lakh Tonnes | |

Soybean Sowing Updates and crop condition:

| State wise Soybean sowing progress as on 16th Sept'22 (Lakh Ha) | | | | | | |
|---|--------|--------|----------|--|--|--|
| State | 2022 | | % Change | Cumulative Rainfall Departure (%) 1s June to 21st Sept'22 | | |
| Maharashtra | 48.96 | 46.02 | 6% | 26% | | |
| Madhya Pradesh | 50.18 | 55.14 | -9% | 22% | | |
| Rajasthan | 11.51 | 10.63 | 8% | 34% | | |
| Karnataka | 4.38 | 3.83 | 14% | 36% | | |
| Telangana. | 1.75 | 1.47 | 19% | 48% | | |
| Others | 3.92 | 3.69 | 6% | | | |
| Total | 120.70 | 120.78 | 0.1% | | | |



From 1st June'22- 21st Sept'22, cumulative rainfall recorded above average by 26% in Maharashtra, 22% in MP, in Rajasthan cumulative rainfall remained above average at 34%. As on 16th Sept'22 All India Kharif soybean sowing progress is down by 0.1% to 120.70 Lakh hectare as compared to 120.78 Lakh hectare last year in the same period.

According to industry sources, Soybean crop all across India is in normal to good condition. Vegetative growth is excellent. Most crop is in flowering and pod formation stage. Soybean fields are mostly weed-free and there is no significant attack of insects or diseases. Due to excessive and continuous rains, in some districts of Maharashtra and Madhya Pradesh, water logging has been seen in low lying areas, causing yellowing of leaves and there may be some damage to crop and also yield loss in these areas. Yellow mosaic is not a major concern in any state. Overall rainfall is good in key growing districts of all the three states. Acreage in MP has declined by 9% due to acreage shift to maize and pulses. If the weather remains favourable in September and there is no sudden and significant variation in temperature and there are no continuous rains at pod filling stage or harvest time, it is expected to reap a good soybean crop this year.

According to SOPA, India's Oct-Jul soy arrivals fell to 82 Lakh tonnes from 90.25 Lakh tonnes year ago, crushing shrank to 67.50 Lakh tonnes from 87.50 Lakh tonnes year ago while stocks with millers, traders, farmers swell to 40.52 Lakh tonnes from only 8.82 Lakh tonnes a year ago. Low Soymeal export demand and squeeze in crush margin resulted into low crushing.

International market update:

During the week under review CBOT Soybean (Nov'22 expiry) went down by 1.02% to \$14.11 a bushel following broad declines in commodities tied to worries about global recession curbing demand.

As per sources, Soymeal prices in China, the world's top consumer of the animal feed ingredient, are at record highs as rising demand from farmers follows months of lacklustre soybean imports.

| USA Soybeans Harvested | | | | | |
|--|--|--|--|--|--|
| September 25, 2021 September 18, 2022 September 25, 2022 2017-2021 Average | | | | | |
| 15% 3% 8% 13% | | | | | |

China, largest soybean importer, bought 7.17 MMT in AUG22, -25% vs AUG 21 (9.49m), -9% vs JUL22 (7.88m), lowest imported quantity since 2014 for a month of August, decline explains by deteriorated demand of domestic market due to continuous lockdowns & negative crush margins.

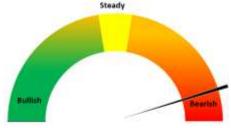


RM seed Today's Update-

Today Jaipur RM seed prices went marginally down by 0.4% at Rs. 6,325/qtl. amid rebound in arrivals in cash market and weak mustard oil demand. In other market, RM seed traded with weak bias. In Newai, Rajasthan most of the expellers are shut and only kachhi ghani is operational amid disparity in crushing. Mustard is currently premium over competing oils such as soy oil and CPO. Hence, there is weak demand of Mustard in the market and has kept RM seed prices under pressure. RM seed prices are expected to trade with weak bias in the range of 6,300-6500 in near term tracking weak demand from crushers.

International:

Statistics Canada lowered its production forecast to 19.1 million tonnes from the previous estimate of 19.5 million tonnes. ICE Canola in last two weeks went up by more than 6% amid lower production estimates.



According to USDA latest production estimates, global canola production was increased by 14% from 72.31 MMT last year to 82.48 MMT this year due to increased output from Canada, Russia, USA and UK on higher yields resulting from favourable weather conditions.

Previous Updates-

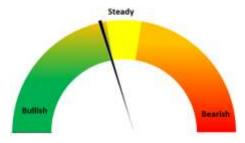
For 2022-23, the area seeded to canola is expected to decrease by 7% to 8.5 million hectares (Mha) based on Statistics Canada's Seeding Intentions Survey.

Statistics Canada has pegged Canada's 2022 canola plantings at 20.9 million acres, down 7% from last year, 6% below the five-year average and lighter than analyst expectations of 22.1 million.

According to of Agriculture and Agri-Food Canada's (AAFC), Demand for Canadian Canola remains firm on a strong world oilseed crush and high prices for competing oilseeds and vegetable oils. Disruption of Black Sea exports of sunflower seed oil as a result of the Russian invasion of Ukraine is tightening world supplies and supporting world prices. Domestically, the processing of canola is estimated to fall to 8.5 Mt, a drop of 18% from last year, while exports are expected to fall by 49% to 5.4 Mt, as commercial buyers outbid exporters for the tight supplies. For the crop year, the major importers of Canadian canola to-date are China, Japan, Mexico and the European Union.

Groundnut:

Crop loss due to excessive rains in key growing regions such as Kutchh, Porbandar, Dwarka, Gir Somnath and Junagarh, Low ending stock, lag in sowing progress, good domestic groundnut oil demand and rebound in groundnut oil export demand has kept Groundnut bold 60/70 prices elevated. 60/70 Groundnut bold average prices are likely to trade with firm bias in the range of INR 10,000 -10,500/Qtl. in the short run.





As on 16th Sept'22 All India Kharif Groundnut sowing progress is lagging by 7% to 45.49 Lakh hectare as compared to 49.08 Lakh hectare last year in the same period. From 1st June'22 to 21st Sept'22 cumulative

rainfall departure recorded up by 34% in Gujarat, 34% in Rajasthan, 39% in Karnataka and 17% in Andhra Pradesh. Agriwatch expects Groundnut 2022-23 Kharif sowing acreage is likely to decline by 8-12%. Acreage is likely to shift to cotton on lucrative prices.

| Statewise Groundnut sowing progress as on 16th Sept'22 (Lakh Ha) | | | | | | |
|--|-------|-------|----------|---|--|--|
| | 2022 | 2021 | % Change | Cumulative Rainfall Departure (%) 1st June to 21st Sept'22 | | |
| Gujarat | 17.09 | 19.10 | -1 | 32% | | |
| Rajasthan | 7.90 | 7,77 | 2% | 34% | | |
| Karnataka | 3.70 | 4.76 | 2200 | 36% | | |
| Andhra Pradesh | 5.47 | 6.27 | -106 | 13% | | |
| Others | 11.33 | 11.19 | 1% | | | |
| Total | 45.49 | 49.08 | -7% | | | |

International:

With China being the largest producer of peanuts in the world, knowing the status of the crop is very important for the market. Out of the total production in Henan and Shandong in South China, 50% is the

production of Groundnut. Due to temperature rise in these 2 regions in the last week, 20% crop is estimated to be damaged. Groundnut production in China is estimated to decline by 20% in the current year. At present, the price of the new crop in comparison to the price of the old crop is higher by 200 yuan per ton as the sowing of peanuts in China is reduced by 10-15%. New arrivals of peanuts will start in China from 15th September. Due to heavy rainfall, there is news of crop damage.

Oilseed Prices at Key Spot Markets:

| Commodity / Centre | | Prices (Rs/QtI) | | | Change |
|------------------------------|------|-----------------|--------|-----------|--------|
| Coulogo | 27-S | 27-Sep-22 | | 26-Sep-22 | |
| Soybean | Low | High | Low | High | |
| Indore -Plant | 4800 | 5200 | 5200 | 5300 | -100 |
| Indore-Mandi | 4000 | 5000 | Closed | Closed | - |
| Nagpur-Plant | 4800 | 5315 | 5200 | 5250 | 65 |
| Nagpur – Mandi | 4200 | 5115 | 5000 | 5050 | 65 |
| Latur – Mandi | 3900 | 5130 | 4405 | 5150 | -20 |
| Akola – Mandi | 3550 | 5005 | 4075 | 5205 | -200 |
| Kota-Plant | 4300 | 5000 | 4600 | 5200 | -200 |
| Kota – Mandi | 4500 | 4950 | Closed | Closed | - |
| Bundi-Plant | 4500 | 4800 | 4800 | 5050 | -250 |
| Bundi-Mandi | 4400 | 4700 | Closed | Closed | - |
| Baran-Plant | 4200 | 4935 | 4400 | 5200 | -265 |
| Baran-Mandi | 4300 | 4820 | Closed | Closed | - |
| Bhawani Mandi Jhalawar-Plant | 4100 | 4935 | 4500 | 5250 | -315 |



| Jhalwar-Mandi | 4400 | 4800 | Closed | Closed | - |
|--------------------------------|------|------|---------------------------------------|---------------------------------------|------|
| Rapeseed/Mustard | | | | | |
| Jaipur-(Condition) | 6300 | 6325 | 6325 | 6350 | -25 |
| Alwar-(Condition) | 5850 | 5950 | 5900 | 6000 | -50 |
| Sri Ganganagar-(Non-Condition) | 5550 | 5750 | 5600 | 5800 | -50 |
| New Delhi-(Condition) | 6150 | 6200 | 6050 | 6100 | 100 |
| Kota-(Condition) | 5700 | 5900 | Closed | Closed | - |
| Agra-(Condition) | 6410 | 6600 | 6357 | 6548 | 52 |
| Neewai-(Condition) | 5450 | 5950 | 5350 | 5850 | 100 |
| Hapur (UP)-(Condition) | 6300 | 6400 | 6300 | 6400 | Unch |
| Groundnut Seed | | | | | |
| Rajkot | 1000 | 1000 | 975 | 975 | 25 |
| Sunflower Seed | | | | | |
| Gulbarga | NA | NA | NA | NA | - |
| Latur | 5300 | 5500 | 5500 | 5600 | -100 |
| Sholapur | 5300 | 5500 | 5500 | 5600 | -100 |
| | | | · · · · · · · · · · · · · · · · · · · | · · · · · · · · · · · · · · · · · · · | |

Soybean Prices are in INR/qtl. (1 bag=90 kg). Mandi prices – Loose, Mustard Seed Prices are in INR/qt (1 bag=85 kg) C – Condition (42%), *Groundnut seed in Rs/20 kg, Sunflower Seed in Rs/qtl.

Oilseed Arrivals in Key Centers:

| Commodity / Centre | Arrivals i | Arrivals in Bags/Qtl | | | |
|--------------------|------------|----------------------|--------|--|--|
| Soybean | 27-Sep-22 | 26-Sep-22 | | | |
| Madhya Pradesh | 200000 | 70000 | 130000 | | |
| Maharashtra | 175000 | 70000 | 105000 | | |
| Kota | 25000 | 8000 | 17000 | | |
| Bundi (Raj) | 500 | Closed | - | | |
| Baran (Raj) | 1200 | Closed | - | | |
| Jhalawar (Raj) | 2000 | Closed | - | | |
| Rapeseed/Mustard | | | | | |
| Rajasthan | 85000 | 70000 | 15000 | | |
| Alwar | 800 | 600 | 200 | | |
| Sri Ganganagar | 1000 | 800 | 200 | | |
| Kota | 2000 | Closed | - | | |
| Groundnut Seed | | | | | |
| Rajkot (Gujarat) | 5802.5 | 5675 | 127.5 | | |
| Sunflower Seed | | | | | |



| Sholapur (Maharashtra) | 2000 | 1500 | 500 | Ī |
|------------------------|------|------|-----|---|
| Characachia) | _000 | | | 1 |

Other Oilseed Prices at Mumbai (INR/100 Kg):

| Oilseeds | 27-Sep-22 | 26-Sep-22 | Change |
|----------------------------------|-----------|-----------|--------|
| Rajkot Groundnut bold | #REF! | #REF! | - |
| Groundnut Kernel | 8150 | 8200 | -50 |
| Gr. Bolds 60/70 | NA | 10150 | - |
| Gr. Javas 60/70 | 10200 | 10350 | -150 |
| Gr Javas 70/80 | 10100 | 10950 | -850 |
| Gr.Javas 80/90 | 9900 | 10400 | -500 |
| KardiSeed 2% Exp Qly | 5300 | 5200 | 100 |
| Sesame White 98/2/1 FM | 10300 | 10200 | 100 |
| Whitish 95/5/FFA/1FM | 10100 | 10000 | 100 |
| Brown 48/2 FFA/4 FM | 10000 | 9900 | 100 |
| Brown 48/3 FFA/4 FM | 9600 | 9500 | 100 |
| Brown 48/4 FM/* No FFA Guarantee | 9000 | 8900 | 100 |
| Sunflower Seed | 6700 | 6600 | 100 |
| Niger Seed (4% FM) | 8300 | 8200 | 100 |

Disclaimer

The information and opinions contained in the document have been compiled from sources believed to be reliable. The company does not warrant its accuracy, completeness and correctness. Use of data and information contained in this report is at your own risk. This document is not, and should not be construed as, an offer to sell or solicitation to buy any commodities. This document may not be reproduced, distributed or published, in whole or in part, by any recipient hereof for any purpose without prior permission from the Company. IASL and its affiliates and/or their officers, directors and employees may have positions in any commodities mentioned in this document (or in any related investment) and may from time to time add to or dispose of any such commodities (or investment). Please see the detailed disclaimer at http://www.agriwatch.com/disclaimer.php © 2022 Indian Agribusiness Systems Limited