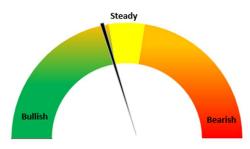


Oilseeds Domestic Fundamentals:

Today's Update-

Today, In Indore Soybean plant prices traded marginally up by 0.01% to INR 5,750/Qtl. In other mandis also, market witnessed upward sentiments. So far Soybean prices are trading well above MSP of 4300 by 35%. Soybean (plant delivery, Indore) prices are expected to trade sideways with upward bias in the range of 5,500-6,000/qtl levels in the near-term amid good demand from millers.



International market update:

On Wednesday, CBOT Soy bean March Contract traded up by 0.32% to \$14.79/bushel from \$14.84/bushel backed short covering.

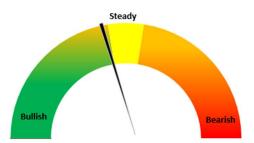
According to Argentina's agency, Rosario Grain Exchange, 37% of soybean planting has been completed, which is lagging by 20 points compared to 57% last year, same timeframe. It also anticipates a yield loss, if sowing gets delayed. According to the Rosario Grain Exchange, in the core production areas, "if the soybean planting is delayed from October 15th to November 15th, the soybean yield can decline on average 25 kg/ha per day or 0.37 bu/ac per day. If the planting is delayed from December 1st to December 10th, the yield can decline 100 kg/ha per day or 1.49 bu/ac per day. Yield losses per day accelerate the longer planting is delayed throughout the month of December."

RM seed Today's Update-

Today Jaipur RM seed prices traded steady at Rs 6,750/qtl. Currently, farmers and stockiest are holding their stocks in anticipation of prices above 7000. RM seed is likely to rebound from current level in the coming day in anticipation of improved demand from millers.

Currently, farmers having more than 13 lakh tonnes and stockiest having 4 lakh tonnes of stocks.

| Mustard and Rapeseed | | | | | |
|--|-------|--------|-----------------------|--|--|
| Area Covered (Lakh Ha) as of 16 December | | | | | |
| State | 2022 | 2021 | % Change | | |
| Rajasthan | 38.78 | 35.143 | 10.36% | | |
| Madhya.Pradesh | 13.62 | 10.8 | 26.11% | | |
| Uttar.Pradesh | 13.05 | 13.743 | -5.04% | | |
| West.Bengal | 6.19 | 5.35 | 15.70% | | |
| Gujarat | 2.985 | 3.2 | -6.72% | | |
| Assam | 2.694 | 2.794 | -3.5 <mark>8</mark> % | | |
| Jharkhand | 2.099 | 1.604 | 30.86% | | |
| Chhattisgarh | 1.231 | 0.954 | 29.04% | | |
| Others | 9.338 | 16.402 | -43.0 <mark>7%</mark> | | |
| Total | 89.99 | 89.99 | 0.00% | | |

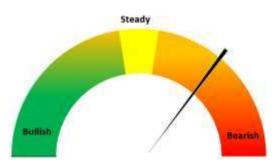


AW AGRIWATCH

Oilseed Daily Fundamental Report 22nd Dec, 2022

Groundnut:

Groundnut Rajkot bold average prices traded up to INR 6,350/Qtl compared to 6,200/Qtl previous day. Inupcoming days, Groundnut is likely to trade in the range of INR 6,000-6,500/Qtl. Oil millers and groundnut seed processors have started buying the commodity in large quantities. Export demand for groundnuts has also increased. Besides, there are encouraging inquiries from Chinese buyers for groundnut oil,



currently prices are stable amid shrinking arrivals. In Andhra Pradesh, farmers are shifting to cotton crop instead of groundnut whose prices are ruling high in the market. As per sources, Govt. have permission to buy up to 1 million tons of groundnut in Gujarat at MSP. However, only limited farmers have registered themselves to sell their produce at these centers. Since they are getting much higher prices in the open market. NAFED centres will remain open till January 26, 2023.

GN oil exports in November'22 jumped up sharply as China's demand for Indian groundnut oil revives. Exports in November stood at 24,914.43 Tonnes compared to the export of 3,952.90 Tonnes in previous month. China's export demand made 97.66% of the total exports at 24,331.69 tonnes.

| Rabi Groundnut Area Covered (Lakh Ha) as of 16 December | | | | |
|--|-------|-------|---------|--|
| | | | | |
| Karnataka | 1.52 | 1.26 | 20.63% | |
| Telangana. | 0.727 | 1.178 | -38.29% | |
| Odisha | 0.43 | 0.214 | 100.93% | |
| Tamil.Nadu | 0.448 | 0.209 | 114.35% | |
| Andhra.Pradesh | 0.42 | 0.29 | 44.83% | |
| Others | 0.056 | 0.025 | 124.00% | |
| Total | 3.601 | 3.601 | 0.00% | |

Sunflower:

Today, sunflower prices at Mumbai remained steady at INR 6,700/Qtl amid lag in sowing progress.

NAFED had released tender to buy 2000 Tonnes of Sunflower seed in Odisha.

Sunflower production is expected to go down by 12% for the 2022-23 season. Although there is higher production expectation in Russia, Argentina and US, as the production in Ukraine is estimated to go down by 43% as compared to the previous year due to ongoing war, the global sunflower seed is also projected to go down. For the 2022-23 season, the expected global production is 50.7 million metric tonnes.

The global sunflower crush is projected to reach 47.79 MMT for the 2022-23 season. The crush volumes are expected to go up in EU, Russia and US and therefore, the oil exports to China, India and other countries are also expected to go up. The US exports are expected to go up in the coming months with the new crop supplies to the crush plants.

As per the USDA oilseed December 2022 (monthly) report, the world total production of sunflower seed is estimated to decrease by 12% and reach 50.7 MMT as compared to 57.3 MMT in the previous year. While the



Oilseed Daily Fundamental Report 22nd Dec, 2022

estimation for Russia is up by 6%, however very low in Ukraine by 43%, down by 8% in the EU, 4% up in Argentina and 9% up in Turkey. While in Russia it is projected to increase by 6%, however a drop of 43% is estimated in Ukraine while an increase of 4% in Argentina and the exports are estimated to be up by 240% in Russia at 0.8 MMT Vs 0.2 MMT previous year while 50% up in Ukraine at 2.4 MMT Vs 1.6 MMT in previous year. The world's total ending stocks are estimated to be down by 24% at 6 MMT Vs 7.9 MMT previous year. While in Russia it is estimated to be up by 28% at 1.2 MMT Vs 0.9 MMT, and down by 43% in Ukraine at 2.6 MMT as compared to previous year at 4.6 MMT

The USDA has projected the Sunflower seed production in 2022-23 in India at 0.21 MT, that is up by 11% since last year that was at 0.19 MT. While the sunflower oil imports are forecast to go down by 5% at 1.8 MT as compared to 1.9 MT previous year.

| Rabi Sunflower | | | | |
|---|-------|-------|------------------------|--|
| Area Covered (Lakh Ha) as of 16 December 2022 | | | | |
| State | 2022 | 2021 | % Change | |
| Karnataka | 0.43 | 0.72 | 40.28% | |
| Tamil.Nadu | 0.036 | 0.021 | 71.43% | |
| Andhra.Pradesh | 0.028 | 0.037 | 24.32% | |
| Odisha | 0.025 | 0.023 | 8.70% | |
| Maharashtra | 0.027 | 0.041 | 34.15% | |
| Others | 0.014 | 0.024 | 41.67% | |
| Total | 0.587 | 0.885 | - <mark>33.67</mark> % | |

Oilseed Prices at Key Spot Markets:

| Commodity / Centre | Prices (Rs/Qtl) Cl | | | | |
|--|---------------------------|-----------------------------|-----------------------------|---------------------------|---------------|
| | 21-Dec-22 | | 20-Dec-22 | | |
| Soybean | Low | High | Low | High | |
| Indore –Plant | 5600 | 5750 | 5700 | 5825 | -75 |
| Indore–Mandi | 5400 | 5525 | 5400 | 5700 | -175 |
| Nagpur-Plant | 5650 | 5825 | 4900 | 5655 | 170 |
| Nagpur – Mandi | 5350 | 5550 | 4500 | 5455 | 95 |
| Latur – Mandi | 5305 | 5805 | 5305 | 5805 | Unch |
| Akola – Mandi | 4750 | 5480 | 4900 | 5450 | 30 |
| Kota-Plant | 5300 | 5600 | 5250 | 5550 | 50 |
| Kota – Mandi | 5200 | 5500 | 5050 | 5450 | 50 |
| Bundi-Plant | 5050 | 5650 | 5025 | 5625 | 25 |
| Bundi-Mandi | 4850 | 5450 | 4800 | 5400 | 50 |
| Baran-Plant | 5200 | 5500 | 5200 | 5600 | -100 |
| Baran-Mandi | 5000 | 5400 | 5100 | 5500 | -100 |
| Bhawani Mandi Jhalawar–Plant | 5200 | 5600 | 5200 | 5600 | Unch |
| Jhalwar-Mandi | 5100 | 5570 | 5100 | 5570 | Unch |
| Rapeseed/Mustard | | • | | • | |
| Jaipur-(Condition) | 6725 | 6750 | 6650 | 6675 | 75 |
| Alwar-(Condition) | 6100 | 6400 | 6100 | 6400 | Unch |
| Sri Ganganagar-(Non-Condition) | 5900 | 6100 | 5900 | 6100 | Unch |
| New Delhi–(Condition) | 6475 | 6575 | 6500 | 6600 | -25 |
| Kota-(Condition) | 6150 | 6450 | 6000 | 6300 | 150 |
| Agra-(Condition) | 6905 | 6952 | 6738 | 6810 | 143 |
| Neewai-(Condition) | 5550 | 6350 | 5600 | 6400 | -50 |
| Hapur (UP)-(Condition) | 6550 | 6650 | 6600 | 6700 | -50 |
| Groundnut Seed | • | | | • | • |
| Rajkot | 1100 | 1380 | 1120 | 1350 | 30 |
| Sunflower Seed | • | • | | • | • |
| Gulbarga | 5000 | 5000 | 5000 | 5000 | Unch |
| Latur | 85000 | 85000 | 95000 | 95000 | -10000 |
| Sholapur | 6575 | 6575 | 6600 | 6600 | -25 |
| Soybean Prices are in INR/qtl. (1 bag Prices are in INR/qt (1 bag=85 kg) C Sunflower Seed in Rs/qtl. | =90 kg). M – Conditior | landi prices n (42%), *G | s – Loose, I Groundnut s | Mustard Se seed in Rs/ | eed 20 kg, |

Oilseed Arrivals in Key Centers:

| Commodity / Centre | Arrivals in Bags/Qtl Cha | | |
|------------------------|--------------------------|---------------|--------|
| Soybean | 21-Dec- 22 | 20-Dec- 22 | |
| Madhya Pradesh | 80000 | 250000 | - |
| Maharashtra | 150000 | 175000 | -25000 |
| Rajasthan | 40000 | 50000 | -10000 |
| Bundi (Raj) | 4000 | 4000 | Unch |
| Baran (Raj) | 10000 | 10000 | Unch |
| Jhalawar (Raj) | 6000 | 4000 | 2000 |
| Rapeseed/Mustard | | | |
| Rajasthan | 85000 | 95000 | -10000 |
| Alwar | 1000 | 1000 | Unch |
| Sri Ganganagar | 1000 | 1500 | -500 |
| Kota | 3000 | 3000 | Unch |
| Groundnut Seed | | | |
| Rajkot (Gujarat) | 6737.5 | 6662.5 | 75 |
| Sunflower Seed | | | |
| Sholapur (Maharashtra) | 6100 | 6100 | Unch |

Other Oilseed Prices at Mumbai (INR/100 Kg):

| Oilseeds | 21-Dec- 22 | 20-Dec- 22 | Change |
|----------------------------------|---------------|---------------|--------|
| Groundnut Kernel | 7950 | 7850 | 100 |
| Gr. Bolds 60/70 | 8650 | 8650 | Unch |
| Gr. Javas 60/70 | 9550 | 9550 | Unch |
| Gr Javas 70/80 | 9450 | 9450 | Unch |
| Gr.Javas 80/90 | 9250 | 9250 | Unch |
| KardiSeed 2% Exp Qly | 5400 | 5400 | Unch |
| Sesame White 98/2/1 FM | 12000 | 12000 | Unch |
| Whitish 95/5/FFA/1FM | 11800 | 11800 | Unch |
| Brown 48/2 FFA/4 FM | 11500 | 11500 | Unch |
| Brown 48/3 FFA/4 FM | 11300 | 11300 | Unch |
| Brown 48/4 FM/* No FFA Guarantee | 10900 | 10900 | Unch |
| Sunflower Seed | 6700 | 6700 | Unch |
| Niger Seed (4% FM) | 9000 | 9000 | Unch |



Disclaimer

The information and opinions contained in the document have been compiled from sources believed to be reliable. The company does not warrant its accuracy, completeness and correctness. Use of data and information contained in this report is at your own risk. This document is not, and should not be construed as, an offer to sell or solicitation to buy any commodities. This document may not be reproduced, distributed or published, in whole or in part, by any recipient hereof for any purpose without prior permission from the Company. IASL and its affiliates and/or their officers, directors and employees may have positions in any commodities mentioned in this document (or in any related investment) and may from time to time add to or dispose of any such commodities (or investment). Please see the detailed disclaimer at http://www.agriwatch.com/disclaimer.php © 2022 Indian Agribusiness Systems Limited