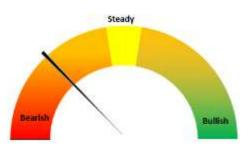


#### **Oilseeds Domestic Fundamentals:**

#### Today's Update-

- Today, In Indore Soybean plant prices went up by 2.80% to INR 5,500/Qtl as compared to previous day amid improved demand. Most of the market witnessed mixed sentiments.
- The prices of Soybean in Indore have fallen to a four-month low. Similarly, soymeal has also declined from a six-month high. The sentiment in the oil and oilseeds segment has been dampened due to a record mustard crop and higher arrivals.



- Despite shrink in arrivals, the prices have become strongly bearish in the short-term due to continuous pressure on crashing mustard seed prices caused by a record crop of this crop year. In the last two months, prices have fallen, reflecting the catastrophic decline in mustard seed prices.
- In near term soybean is likely to trade with weak bias in the range of INR 5,200-5,600/Qtl.
- According to the report by SOPA, the crushing of soybean has increased by 48% between October 2022 and February 2023, reaching 52.5 lakh tonnes. This represents a significant increase from the same period the previous year, which saw 35.5 lakh tonnes crushed. Additionally, arrivals have increased by 29% to 71 lakh tonnes, up from 55 lakh tonnes during the same period last year. Domestic and export demand of soymeal encouraged soybean crushing for the aforementioned period. For the month of Feb'23 crush to arrival ratio stood at 90% and soymeal production projected at 79.82 Lt Vs. 67.05 Lt prev year. Crushing projected at 100 Lt. Vs 84 Lt prev year. Soymeal export projected at 14 Lt vs 6.44 Lt prev year.

CBOT Soy bean Futures (\$/ Bushels)					
Contract	% Change	Open	High	Low	Close
May-23	-10'0 (-0.70%)	14.19	14.23	14.05	14.09
Jul-23	-10'0 (-0.72%)	13.98	14.02	13.83	13.88
Aug-23	-10'2 (-0.76%)	13.53	13.56	13.39	13.43
Sep-23	-6'4 (-0.51%)	12.85	12.90	12.74	12.80

#### International market update:

- As of 2022/23, Brazil has harvested 53% of its soybeans, compared to 64% at the same time last year.
- The soybean harvest in Mato Grosso is nearing completion due to the dry weather, but in Parana and Mato Grosso do Sul, it is lagging behind schedule. AgRural reports that as of late last week, 53% of Brazil's soybeans were harvested, which is lower than last year's 64% and the average of 57%. The harvest progress advanced by 10% in the previous week. Mato Grosso has almost completed its harvest, with 96.7% of soybeans harvested, while Parana's progress remains slow.
- Last week, both the Buenos Aires Grain Exchange and the Rosario Grain Exchange reduced their 2022/23 Argentina soybean estimates. The Buenos Aires Grain Exchange estimated a decrease of

## **Oil Seed Daily Fundamental**



#### 27th March, 2023

4.5 million tons to 29.0 million, while the Rosario Grain Exchange estimated a decrease of 7.5 million tons to 27.0 million. Additionally, the March WASDE Report from the USDA also lowered the 2022/23 Argentina soybean estimate by 8.0 million tons to 33.0 million.

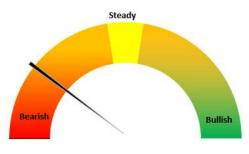
- As of late last week, the 2022/23 soybeans in Argentina were rated 71% poor/very poor, 27% fair, and 2% good/excellent. The good/excellent percentage remained unchanged from the previous week. Moreover, the soil moisture for soybeans was rated 75% short/very short, and only 25% was rated favorable/optimum. This favorable/optimum percentage declined by 1 point from the prior week.
- Regarding the growth of soybeans in Argentina, early-planted soybeans are approximately 45% filling pods, with only 3% being mature and less than 1% harvested. On the other hand, late-planted soybeans are about 56% setting pods.



Oil Seed Daily Fundamental 27th March, 2023

# RM seed Today's Update-

In Jaipur, the price of RM seeds prices remained steady at INR 5,675 per quintal, as compared to previous day amid decreased arrivals and crop loss in multiple districts of Rajasthan, UP and MP. All over India, the number of RM seed arrivals for the day was recorded at 12.25 Lakh bags, whereas the previous day's number was 11 Lakh bags. In Rajasthan, the arrivals increased from 5.75 Lakh bags the previous day to 6.25 Lakh bags.



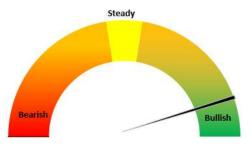
Moderate rainfall ranging from scattered to fairly widespread was reported in various regions of Rajasthan such as Bikaner, Jaipur, Baran, Ramganj, and Nokha, as well as in Astha, Guna, Beena, Sihore, Ganjbasoda, Ratlam, Indore, Neemuch, Ashoknagar, and Ujjain in Madhya Pradesh, and Bareilly, Badaun, Barabanki, Deoria, and Lalitpur in Uttar Pradesh. This weather condition is likely to have affected the mustard crop yield in UP and Rajasthan. The IMD has issued warnings of thunderstorms, rainfall, gusty wind, and hailstorms in various regions including Ajmer, Baran, Bharatpur, Bhilwara, Bundi, Jaipur, Jhalawar, Jhunjhunu, Sikar, Tonk, Churu, Hanumangarh, and SriGanganagar for the 23rd and 24th of March. In the event of heavy rain in Rajasthan, the moisture content of the harvested mustard crop may increase, adversely affecting seed quality as they are kept in the field for drying. In UP, crop yield losses are expected mainly in Bareilly, Badaun, and Barabanki due to excess rainfall and hailstorms, as the mustard crop is still in the field and therefore more susceptible to damage. HAFED has initiated bids for procuring 20,000 MT of mustard with specifications such as 8% moisture content and 39-40% oil content, starting from March 22nd, 2023 in Haryana.



#### Groundnut:

Rajkot groundnut bold premium prices remained stable at INR 7,425/Qtl. as compared to previous day. In upcoming days, Groundnut average prices is likely to trade range bound in the range of INR 6,500-7,500/Qtl.

GN Oil prices retreated from all time high price of Rs 1750 to Rs 1700/10Kg at benchmark Rajkot market as domestic demand



slackened off amid higher premium of GN oil over competing oils. Demand substitution is also witnessed in Gujarat from GN oil to cheaper oils like corn oil and cotton seed oil.

#### Sunflower:

Today, Sunflower in Maharashtra/Karnataka remained stable at INR 6,100/Qtl.

As per the USDA oilseed March 2023 (monthly) report, the world total production of sunflower seed is estimated to decrease by 12% and reach 50.29 MMT as compared to 57.3 MMT in the previous year. While in Russia it is projected to increase by 3%, however a drop of 41% is estimated in Ukraine while an decrease of 6% in Argentina and the sun oil exports are estimated to be up in Russia to 4 MMT Vs 3.1 MMT previous year while down in Ukraine at 3.95 MMT Vs 4.46 MMT in previous year. The world's total ending stocks are estimated to be down at 4.3 MMT Vs 8.0 MMT previous year.

#### Sesame

Today, sesame (White ) sesame traded steady at INR 12900/Qtl. amid subdued trading activities.

# Oil Seed Daily Fundamental

# AW AGRIWATCH

27th March, 2023

#### **Oilseed Prices at Key Spot Markets:**

25-M Low	ar-23	24-M	ar-23	
Low				
	High	Low	High	
5300	5500	5250	5350	150
5100	5300	5150	5300	Unch
5300	5400	5300	5400	Unch
4900	5000	4700	4970	30
NA	NA	5200	5300	-
4800	5090	5050	5100	-10
5350	5400	5350	5400	Unch
5100	5300	5100	5300	Unch
5300	5500	5300	5500	Unch
5100	5200	5100	5200	Unch
5200	5400	5200	5400	Unch
5000	5250	5000	5225	25
5200	5400	5300	5450	-50
5050	5250	5100	5300	-50
			-	
5650	5675	5650	5675	Unch
5150	5250	5150	5200	50
5000	5200	5000	5200	Unch
5450	5500	5450	5500	Unch
5200	5400	5200	5400	Unch
5667	5714	5667	5714	Unch
5000	5150	5125	5225	-75
5275	5325	5275	5325	Unch
NA	NA	4675	7425	-
NA	NA	NA	NA	-
6500	7500	6500	7500	Unch
0/50)				
11000	11000	11000	11000	Unch
6100	6100	6100	6100	Unch
á	5300 4900 NA 4800 5350 5100 5300 5100 5200 5200 5050 5050 5050 5050 5450 5200 5450 5275 5000 5275 5000 5275 NA NA 6500 0/50) 11000	5300 5400   4900 5000   NA NA   4800 5090   5350 5400   5100 5300   5100 5300   5100 5200   5100 5200   5200 5400   5200 5400   5000 5250   5000 5250   5050 5250   5050 5250   5150 5250   5000 5250   5000 5250   5000 5200   5450 5500   5200 5400   5200 5400   5200 5400   5200 5400   5200 5400   5200 5400   5200 5400   5200 5400   5200 5150   5275 5325   NA NA   NA NA   NA <td< td=""><td>5300 5400 5300   4900 5000 4700   NA NA 5200   4800 5090 5050   5350 5400 5350   5100 5300 5100   5300 5500 5300   5100 5200 5100   5200 5400 5200   5000 5250 5000   5200 5400 5300   5000 5250 5100   5050 5250 5100   5050 5250 5100   5050 5250 5150   5000 5250 5150   5000 5200 5000   5450 5500 5450   5200 5400 5200   5450 55150 5125   5275 5325 5275   5000 5150 5125   5275 5325 5275   NA NA NA</td><td>5300 5400 5300 5400   4900 5000 4700 4970   NA NA 5200 5300   4800 5090 5050 5100   5350 5400 5350 5400   5100 5300 5100 5300   5100 5300 5100 5300   5100 5200 5100 5200   5100 5200 5100 5200   5200 5400 5200 5400   5000 5250 5000 5225   5200 5400 5300 5450   5050 5250 5100 5300   5050 5250 5100 5300   5150 5250 5150 5200   5000 5200 5400 5200   5000 5200 5400 5200   5200 5400 5200 5400   5200 5400 5200 5400</td></td<>	5300 5400 5300   4900 5000 4700   NA NA 5200   4800 5090 5050   5350 5400 5350   5100 5300 5100   5300 5500 5300   5100 5200 5100   5200 5400 5200   5000 5250 5000   5200 5400 5300   5000 5250 5100   5050 5250 5100   5050 5250 5100   5050 5250 5150   5000 5250 5150   5000 5200 5000   5450 5500 5450   5200 5400 5200   5450 55150 5125   5275 5325 5275   5000 5150 5125   5275 5325 5275   NA NA NA	5300 5400 5300 5400   4900 5000 4700 4970   NA NA 5200 5300   4800 5090 5050 5100   5350 5400 5350 5400   5100 5300 5100 5300   5100 5300 5100 5300   5100 5200 5100 5200   5100 5200 5100 5200   5200 5400 5200 5400   5000 5250 5000 5225   5200 5400 5300 5450   5050 5250 5100 5300   5050 5250 5100 5300   5150 5250 5150 5200   5000 5200 5400 5200   5000 5200 5400 5200   5200 5400 5200 5400   5200 5400 5200 5400



### **Oilseed Arrivals in Key Centers:**

Commodity / Centre	Arrivals i	Change	
Soybean	25-Mar-23	24-Mar-23	
Madhya Pradesh	25000	90000	-65000
Maharashtra	70000	80000	-10000
Rajasthan	12000	14000	-2000
Indore(MP)	1000	3500	-2500
Latur(MH)	NA	20000	-
Kota (Raj)	3000	2600	400
Rapeseed/Mustard			
All India	1175000	1225000	-50000
Rajasthan	625000	625000	Unch
Alwar	5000	7000	-2000
Sri Ganganagar	5000	5000	Unch
Kota	12500	13000	-500
Groundnut Seed			
Rajkot (Gujarat)	NA	800	-
Sunflower Seed			
Sholapur (Maharashtra)	Closed	Closed	-

# Other Oilseed Prices at Mumbai (INR/100 Kg):

Oilseeds	25-Mar-23	24-Mar-23	Change
Groundnut Kernel	8500	8500	Unch
Gr. Bolds 60/70	10000	9800	200
Gr. Javas 60/70	11300	11100	200
Gr Javas 70/80	11000	10800	200
Gr.Javas 80/90	10800	10600	200
KardiSeed 2% Exp Qly	4800	4800	Unch
Sesame White 98/2/1 FM	12900	12900	Unch
Whitish 95/5/FFA/1FM	12700	12700	Unch
Brown 48/2 FFA/4 FM	12100	12100	Unch
Brown 48/3 FFA/4 FM	11900	11900	Unch
Brown 48/4 FM/* No FFA Guarantee	11500	11500	Unch
Sunflower Seed	6400	6400	Unch
Niger Seed (4% FM)	9200	9200	Unch



#### Disclaimer

The information and opinions contained in the document have been compiled from sources believed to be reliable. The company does not warrant its accuracy, completeness and correctness. Use of data and information contained in this report is at your own risk. This document is not, and should not be construed as, an offer to sell or solicitation to buy any commodities. This document may not be reproduced, distributed or published, in whole or in part, by any recipient hereof for any purpose without prior permission from the Company. IASL and its affiliates and/or their officers, directors and employees may have positions in any commodities (or investment) and may from time to time add to or dispose of any such commodities (or investment). Please see the detailed disclaimer at http://www.agriwatch.com/disclaimer.php © 2023 Indian Agribusiness Systems Limited