

Oilseeds Weekly Research Report

Contents

- ***** Executive Summary
- Outlook Cash Market
- **❖** AW Oilseeds Index
- International Highlights
- Planted Area
- **❖** Soybean Domestic & International
- Soy meal
- * Technical Analysis Soybean
- * Rapeseed Mustard
- * RM Seed Supply, Rajasthan
- Technical Analysis RM Seed
- **Annexure Prices etc.**



Executive Summary

Domestic soybean and soymeal fell primarily on newly harvested oilseeds' arrival. The soybean and groundnut supplies are picking up the pace with harvesting in gaining momentum.

Overall, the fundamentals of the soy complex is weak on slack in soymeal demand and its weak exports, increasing soyoil imports at competitive price.

Besides, forecast of higher soybean production for India this season will continue to pressure the market in future too.

However, the rapeseed-mustard fundamentals continues to be strong on good buying support from the oilseeds' crushers, mainly on good mustard oil demand and improved rapeseed extract exports in recent months.

Ban on blending any other edible oils with rapeseed-mustard oil, recently, should improve the demand in the seed by millers

Besides, the Government of India has increased the MSP of rapeseed-mustard for 2021-22 crop by Rs.225, well ahead the season lending support to the seed prices at higher levels.

In the final official progressive kharif planting report, India's area under oilseeds coverage is reported up by 10.5%. This year area coverage under soybean is 121.21 lha, up by 7% from the 113.41 lha normal area. Agriwatch has pegged India's 2020/21 soybean output up 38% from previous season after increase in the sown area under the bean.

Soy fundamentals are expected to remain weak in near-to-medium term on fall in demand while the rapeseed-mustard fundamentals will remain strong on better demand and good crush margin to crushers. However, we feel rapeseed-mustard prices will come under pressure with increase in the new crop soybean supplies.

We expect soybean and soymeal prices to feature range-bound movement with weak-bias on bearish domestic and global supply outlook.





Outlook - Cash Market

Outlook - Soybean (Spot, Indore): The soybean prices will feature range-bound movement with weak bias on the commencement of newly harvested bean arrivals, weak soymeal demand and higher soyoil imports. Further, expectation of higher soybean production this season will continue to weigh on the soy prices. However, fresh buying will limit any big fall. The prices (Indore, Plant basis) are expected to feature range bound movement in the price band of 3,650 - 3,850 level.

Outlook - Soy meal: Persistent weak demand from poultry sector and poor overseas demand with expectation of higher stock during the season will continue pressuring the domestic soymeal. Soymeal prices are likely to witness range-bound movement with weak bias. Indian meal exporters are advised to explore new markets aggressively and try to regain the lost markets especially traditional South and Far-East Asian destinations including Japan in the coming days. The domestic meal prices are likely to remain under supply pressure and feature range bound movement in near-term. Soy meal, Indore is expected to be in the range of 28,500 - 29,700/MT levels during the week.

Outlook - Rapeseed-Mustard (Spot, Jaipur basis): The rapeseed-mustard is expected to feature range-bound movement with firm bias, on good crushing demand backed by good demand in rapeseed-mustard oil and improved exports of rapeseed-mustard oilcake. The seed arrivals are gradually falling week-on-week. The seed prices are likely to be under pressure with the commencement of newly harvested soybean supplies and witness the levels between 5,600-5,800/Qtl; levels during the week.



International Highlights

- US soybean exports may surge to 46-48 Mn T in Sept/Feb 2020/21. Huge exports to China will tighten supplies for the rest of the world.
- US soybean harvesting is progressing well and yields are better than expected.
- NOPA has reported US August 2020 soybean crush at 165.055 million bushels, the lowest monthly crush since November. It was down from 172.794 million bushels in July 2020 and 168.085 million bushels processed in August 2019
- ❖ In the September'20 report, the USDA has slashed US 2020/21 soybean production to 117.3 million tonnes from 120.4 million tonnes forecast in August'20 report.
- The data shows that US processed 172.794 million bushels million bushels of soybean in July, the largest July soybean crush on record, up from 167.263 million bushels in June and the 168.09 million bushels processed in July 2019.
- China's August imports of soybeans from Brazil increased by 22% from a year ago, China brought in 8.15 million tonnes of soybean from Brazil in August, up from 6.68 million tonnes last year, data from GAC.
- Revised September'20: Brazil's 2020/21 soybean output is forecast up by around 5-6% between 127.3 million tonnes to 133.5 million tonnes by various agribusiness consultancies like Rabobank (127.3 Mn T), Abiove (131.5 Mn T), Datagro (131.69 Mn T), Celeres (131.4 Mn T), AgRural (131.3 Mn T) and Conab (133.5 Mn T) and USDA has pegged it at 133 Mn T currently.
- ❖ These agencies have pegged the Brazil's 2020/21 planted area to 37.9 38.2 million hectares (an increase of 1.3 2.5 million hectares over the 2019/20 final estimates).
- Brazil has harvested 125.5 million tonnes of soybean in 2019/20 which is slightly higher than 125 million tonnes in 2018/19.
- Argentina's 2020/21 soybean output is pegged at 50 million tonnes by Rosario Grain Exchange. The country harvested 50.7 million tonnes in 2019/20. The Buenos Aires Grains Exchange soy crop has estimated at 46.5 million tonnes vs 49.6 million tonnes last season. And increase the area under bean by by 0.6% this year vs 17.3 million hectares.



Sown Area - Kharif Oilseeds, India

In the last official Kharif oilseeds planting report dated 25th September 2020, by the Ministry of Agriculture, the total coverage area under Kharif oilseeds is reported at 197.18 lakh hectares, an increase by 9.8% from 179.63 lakh ha in the corresponding period of last year. Of the major oilseeds, soybean sowing is reported up by 6.4% at 121.24 lha compared to 113.95 lha during the corresponding period of last year, groundnut at 50.98 lha vs 39.48 lha, sesamum 14.14 lha vs 13.73 lha, castor seed at 7.92 lha vs 9.44 lha and niger at 1.67 lha vs 2.04 lha, during the same period last year. We feel country's final area under oilseeds to be above normal by 8-9% this season.

Area in Lakh Hectares

Сгор	Normal Area (5 Year Avg.)	As on 25 Sep. 2020	As on 25 Sep. 2019	% Change
Groundnut	42.43	50.98	39.48	29.1
Soybean	111.49	121.24	113.95	6.4
Sunflower	1.84	1.23	0.99	24.2
Sesamum	14.13	14.14	13.73	3.0
Niger	2.41	1.67	2.04	-18.1
Castor	9.65	7.92	9.44	-16.1
Total Oilseeds	181.95	197.18	179.63	9.8

Source: MoA, GOI



Soybean

Soybean couldn't sustain the previous week's gain on bearish supply scenario this season. The harvesting of soybean is gaining momentum across all the key growing states and the arrivals are picking up the pace.

The moisture in the newly harvested soybean is reported between 10%-17%, where 10% is considered under the FAQ and it is also within NCDEX quality specifications. Any lot above with moisture 17% or above is rejected by the millers.

Forecast of higher soybean production this season, decline in local soymeal demand, weak soymeal export sales and increasing soyoil imports continued to remain bearish for the soy complex.

The agriculture traders in Madhya Pradesh are still on strike in about 270 cash market yards beginning for reduction in the mandi fee on the purchase of agricultural produce.

The traders' body said that they are not opposing the farm bill passed recently by the government but urge the state government to protect their business interest by reducing *mandi* duty.

They have demanded the state government to slash the *mandi* fee on the purchase of agriculture produce to 0.5% from the current 1.5%.

The arrivals of the newly harvested soybean have been already hit in mandis of the state and is expected to extend until there is no way out between the state government and the *mandi* samiti.

Forecast of higher soybean production for the new season, weak soymeal demand and increasing soyoil imports will continue to pressure the soybean complex and the keep the crush margins lower in medium-to-long term.

India's soyoil imports surged by 14% to 2,78,9867 tonnes during the last five months (Apr.-Aug.) of oil year 2019-20 compared to 2,45,2362 tonnes during the corresponding period last year.

Soymeal exports are reported down by 24% during April-August 2020 compared to the same period last season.

In the last progressive planting report by the Ministry of Agriculture dated September 25, 2020, India's soybean sowing is reported up by 6.4% at 121.24 lha compared to 113.95 lha during the corresponding period of last year.

IMD's subdivision rainfall data of 30 September 2020 reveals that the West Madhya Pradesh has received 971 mm of rainfall vs 858 mm (+13% departure), Vidarbha 852 mm vs 943 mm (-10% departure) and East Rajasthan received 592 mm rainfall vs 603 mm normal (-2% departure).

Agriwatch has pegged India's 2020/21 soybean output at 12.06 million tonnes, up 38% from 8.74 million tonnes in 2019/20. SOPA has pegged India's 2020 soybean output at 12.25 Mn T after a recent crop survey. USDA has pegged it at 11.2 Mn T, up from the 10.5 Mn T previous estimate.

In the latest update by SOPA, the association has revised the import of soybean for the oil year 2019/20 upwards from 3 lakh tonnes to 5 lakh tonnes, soybean crushing during the same period is revised upwards from 73 lakh





tonnes to 81 lakh tonnes, soymeal consumption for food from 6 lakh tonnes to 6.5 lakh tonnes and for feed from 47 lakh tonnes to 52.5 lakh tonnes.

Agriwatch has estimated the carry out stock of soybean in October 2020 to 1.0 million tonnes while SOPA has estimated India's carry out stock 0.61 million tonnes for the same.

Soybean plant delivery prices have fell in Indore cash market at Rs 3,725 - 3,950 a quintal compared Rs 3,880 -4,020 to the previous week.

The supplies of bean were not reported in the cash market yards of Madhya Pradesh last week bags which were 4,00,000 bags a week ago.

Government has set the MSP of soybean for kharif marketing season at Rs. 3880/Qtl vs Rs. 3710/Qtl last season. This will lend some support to the bean.

The major buyers are as follows: Agrawal, Neemuch, Shanti Overseas, Living Food, Goyal Protein, Bansal-Bhopal, Vippy-Dewas, ABIS, Sneha, Ruchi Soya, Shalimar Katol, Vippy Dewas, Dhanuka Neemuch, Avi Agri Ujjain, M.S. Neemuch, RH Seoni, Prakash, Kriti Dewas, Mahakali, Prestige Dewas, Itarsi Oil, Sanwaria Itarsi, MS Solvex Neemuch, MS Soya Pachore, during the week.

The domestic soybean prices are likely to feature range-bound movement with weak bias on slack in soymeal demand, higher soybean oil imports and expectation of good crop this season.

International:

Argentina has temporarily slashed soybean export duty by 3% points to 30% to help stimulate trades, the government announced, as the country struggles with recession and declining foreign reserves.

Sovoil and soymeal export taxes, which had been at 33%, will fall to 28% in October, then rise to 29.5% in November, 30% in December and 31% in January, as planned by the Economy Ministry.

In the latest USDA, September'20, report, the department has slashed US 2020/21 soybean production to 117.3 million tonnes from 120.4 million tonnes forecast in August'20 report.

Overall, the global soybean supplies for 2020/21 season is projected to be bearish.

Revised September'20: Brazil's 2020/21 soybean output is forecast up by around 5-6% between 127.3 million tonnes to 133.5 million tonnes by various agribusiness consultancies like Rabobank (127.3 Mn T), Abiove (131.5 Mn T), Datagro (131.69 Mn T), Celeres (131.4 Mn T), AgRural (131.3 Mn T) and Conab (133.5 Mn T) and USDA at 133 Mn T.

These agencies have pegged the Brazil's 2020/21 planted area to 37.9 - 38.2 million hectares which is up 1.3 -2.5 million hectares estimated by these agencies for 2019/20.





Industry estimates suggest this year's Brazilian soybean export may reach 80 million tonnes or more, which means another 12 million tonnes could be exported over the next few months. Shipping lineup, showed 5.3 million tonnes of soybeans scheduled for August. China will be the largest buyers from Brazil.

The above statements with data reveal bearish global oilseeds supply scenario in the upcoming season.

China's domestic soybean production is seen at 18.81 million tonnes in 2020, up 3.9% from the previous year, according to forecasts of the agriculture ministry. The country's soybean crushing volumes were pegged at 85.98 million tonnes this year.

The strong Chinese buying will continue to lend support to the international soy prices during the season.

Argentina's 2019/20 soybean yield is estimated an average of 2.96 tonnes per hectare and the country's soybean production is pegged at 49.5 million tonnes, said the Buenos Aires Grains Exchange. The reduction is mainly due to the dry weather during the crop development phase.

The international soybean prices are expected to feature range bound movement with weak bias on better US soybean crop prospect and South American supply scenario. However, strong Chinese buying will limit the downside.

Soymeal

Soymeal extended losses on expectation of increase in the newly harvested soybean supplies which will eventually improve in the volume of crushing the bean.

Besides, forecast of higher soybean output in India this season, have again created the bearish supply scenario in soymeal in the coming season.

Weak local demand in soymeal and decline in export sales in the same will continue to pressure the soymeal prices. The domestic poultry demand is still weak and way behind the pre-COVID levels.

The soybean crush margins have slightly improved after relative increase in the prices of soy products ahead festivities.

We feel the volume in soybean crushing to improve on seasonal fundamentals after rise in the availability of the bean with harvesting gaining momentum. Seasonally, India's soybean crushing is at peak during October-March.

India's export of oilmeals for the month of August 2020 is reported at 171,515 tonnes compared to 228,484 tonnes in August, 2019 i.e. down by 25%.

The overall export of oilmeals during April to August 2020 is provisionally also reported down at 1,013,177 tonnes compared to 1,146,295 tonnes during the same period of previous year i.e. down by 12%.



05 October 2020

The soymeal exports fell by 6% to 58,190 tonnes in August 2020 compared to 61,957 tonnes in the same period last year. Besides, it fell by 24% to 2,49,339 tonnes during the last five months (Apr.-Aug.) of financial year 2020-21 compared to 3,28,633 tonnes during the corresponding period last year.

The soy complex is under pressure after crush margins are weak with multiple bearish factors including forecast of higher soybean output for the new season, slack in local and overseas demand for soymeal of Indian origin and increasing soyoil imports.

Vietnam, Indonesia, Philippines, Thailand, S. Korea and Japan combined together is forecast to import 19.75 Mn T of soymeal in 2020/21 mainly from Argentina, Brazil and US.

The domestic average soymeal prices at Indore, witnessed losses to Rs. 30,000/MT and was quoted between Rs 29,700 – 30,500/MT compared to the average of Rs 30,950/MT traded between the price range of Rs 30,5000 – 31,500/MT previous week.

At Latur soymeal prices fell to Rs 32,500 - 33,500/MT from Rs 33,000 - 34,000/MT a week ago and in Nanded it was quoted lower at Rs. 33,000 - 33,500/MT compared to Rs. 33,700 - 34,500/MT a week ago. Besides, in Kota, the meal too fell to Rs 31,800 - 32,500/MT compared to Rs 32,800 - 33,500/MT previous week.

India's Y-o-Y soy meal prices, Indore, are currently lower. Soy meal Indore was quoted higher between Rs 29,700 – 30,500/MT during the week compared to Rs 34,000 – 36,425/MT during the corresponding period last year.

The soy meal prices (Indore) are likely to feature range-bound movement between Rs. 28,500 – 29,700/MT on slack in demand from poultry sector, in near to medium-term.

Previous updates:

AGRIWATCH

India has lost the traditional South East Asian markets to South America in recent years as the markets have switched to GM soymeal and India has lost its non-GM advantage it enjoyed until recently. Japan was the biggest buyer of non-GM soymeal of Indian origin earlier.

Soymeal exports to SE Asian countries are continues to remain weak and given the bumper South American soybean crop and expectation of good US bean crop, it is unlikely India's soymeal export prices could compete with them.

SOPA is concerned about the falling demand from the traditional buyers like France, Japan, Iran, Korea and Nepal of soymeal of Indian origin.

In a major blow to the domestic soymeal market, which was already reeling under pressure, DGFT has blocked the online registration of Merchandise Export from India Scheme Claims (MEIS), this week, on its portal from exports undertaken 01.04.2020 onwards.

This will result in further decline in soymeal exports from India, as MEIS benefit of 5% is a significant incentive to compete in the world market. SOPA has made a representation to the government to revoke the suspension of the MEIS benefit immediately.





05 October 2020

The revenue department have argued against continuing the MEIS, calling it wasteful and inefficient.

Instead of extending the Merchandise Exports of India Scheme, which cost Rs 43,500 crore in 2019-20, the NITI Aayog and the Ministry of Finance have called for putting financial resources into new Production-Linked Incentive (PLI) schemes in select sectors with core competency and potential for global exports.

However, SOPA has sought a stimulus package from the Centre to support the soybean industry, which has been hit by the lockdown and the collapse of poultry sector. It has asked the Center to increase the import duty in edible oils.

Besides, the SOPA members in a letter addressed to Ministry of Agriculture and Farmers Welfare have demanded exemption of GST on soybean and soymeal, the same time.

The poultry sector consumes 60% of the soymeal in India and there are no takers for it leading around half of the processing units being shut.

India's soymeal shipments may fall to around 500,000 MT in 2019-20 (Oct-Sep), less than one fourth of the yearago figure of 2.1 million tonnes due to subdued demand from traditional overseas buyers amid ongoing countrywide lockdown, said Soybean Processors Association of India Chairman Davish Jain.

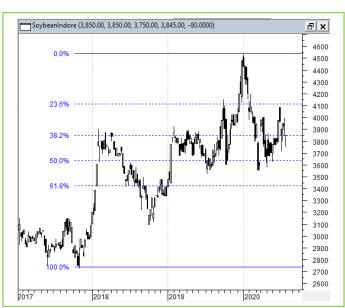


Technical Analysis:

NCDEX Soybean Futures



Soybean Spot, Indore



*Note: Daily Chart

Support & Resistance NCDEX Soybean - Nov. contract

S 1	S2	PCP	R1	R2
3736	3600	3920	4150	4250

- Soybean extended losses on selling pressure in the market.
- Prices closed above 18-day EMA.
- > RSI and stochastic are falling in the neutral zone.
- MACD is easing in the positive territory.
- ➤ The prices are expected to feature losses in the coming week.
- ➤ Trade Recommendation (NCDEX Soybean Nov.) Week: SELL Below 3930. Levels: T1 3830; T2-3730, SL 3990.

Rapeseed - Mustard Seed

Rapeseed-mustard extended the rally on robust buying support ahead festivities to meet the fresh edible oil demand.



05 October 2020

Good crush margin in crushing the seed followed by fall in rapeoil (canola) imports, improved overseas demand in the rapeseed-mustard extract remained supportive for the strong seed prices.

Further, the MSP for rapeseed-mustard has been increased to Rs. 4,650 per quintal for marketing season 2021-22 from Rs. 4,425 per quintal in 2020-21 an increase of Rs. 225 a quintal.

Besides, the government of India has prohibited blending of any other edible oil with rapeseed-mustard oil for domestic consumption, in public interest.

This should improve the demand in the seed by the millers, especially when imports of rapeseed (canola) oil have declined. Though India has imported the rapeseed (canola) oil only in August after last importing in March, the overall decline in rapeseed oil imports during the oil year (Nov.-Oct.) has limited the decline to the domestic rapeseed-mustard complex.

Millers are aggressively crushing the rapeseed-mustard as the crush margins are good this season. But, we feel that rapeseed-mustard prices will remain under short-term pressure with the increase in kharif oilseeds' supplies.

NAFED and HAFED are offloading their stock in the market.

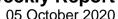
Export of rapeseed meal performed well, during the last five months of financial year 2020-21 and reported at 487,060 tonnes against last year during the same period at 460,212 tonnes i.e. up by 6%.

Overall, the rapeseed-mustard sentiments are strong with good buying support and high MSP for the seed.

The all India rapeseed-mustard supplies slightly improved week-on-week and were reported at 7.85 lakh bags during the week compared to around 8.05 lakh bags, previous week. The supplies were 7.75 lakh bags during the corresponding period last year.

RM seed prices improved by 1.2% to Rs 5,570 - 5,635 a quintal from Rs 5,470 - 5,600 a quintal previous week and Rs 4,160 - 4,225 a quintal during the corresponding period last year in Jaipur.

At NCDEX futures, the November contract rapeseed-mustard posted gains at 5,536/Qtl compared to 5,458/Qtl previous week.





Previous Updates

The MSP for rapeseed-mustard has been increased in line with the recommendations of Swaminathan Commission to Rs. 4,650 per quintal for marketing season 2021-22 from Rs. 4,425 per quintal in 2020-21 an increase of Rs. 225 a quintal.

India has imported rapeseed oil (canola) of about 20,801 metric tonnes in August for the first time in last four months.

The total procurement of rapeseed-mustard by Nafed under PSS in 2020/21 from major seed producing states (Uttar Pradesh, Rajasthan, Gujarat, Haryana and Madhya Pradesh) stands at 8,03,853.33 metric tonnes with a total value of Rs. 3,55,705.10 Lakh and the total number of farmers benefiting from the scheme so far stands at 3,18,540.

Total procurement of the seed by Hafed in 2020/21 stands at 5,30,000 metric tonnes.

Agriwatch has projected India's MY 2020/21 rapeseed production at 7.2 million tonnes while Solvent Extractors of India has estimated the seed production at 7.7 million tonnes.

India's 2019/20 rapeseed oil import estimate has been reduced to 0.25 lakh tons from 1.2 lakh tons in its earlier estimate, lower by 79.2 percent. Rapeseed oil consumption have been reduced to 27.30 lakh tons from 27.80 lakh tons in its earlier estimate, lower by 1.8 percent. End stocks of rapeseed oil in 2019/20 raised to 1.89 lakh ton from 1.38 lakh tons, lower by 36.95 percent, United States Department of Agriculture (USDA) has left unchanged its previous estimate.

Strategie Grains has raised its forecast for 2020-21 rapeseed production in the European Union plus Britain to 16.79 million tonnes from 16.54 million in its previous estimates.

The upward revision, after six consecutive downward monthly projections was mainly due to favourable weather condition in Poland and Lithuania.

The rapeseed outturn is estimated to be still below previous year's poor crop harvest of 17.12 million tonnes, due to weak output in France, Britain, Central and Eastern Europe.

The production is hit mainly due to the very dry spring in parts of Europe as well widespread damage due to insects.

Strategie Grains has estimated EU rapeseed 2020-21 import to record 6.1 million tonnes, after estimating 6.2 million tonnes a month ago. EU had imported 6.0 million tonnes of rapeseed in 2019/20 season

Outlook: The rapeseed-mustard is expected to stay strong and feature range-bound movement with firm bias, as the stockists and the solvent extractors have almost covered their stocks, in the cash market. Good rapeseedmustard oil demand and improved overseas demand in rapeseed extract will continue to lend support to the seed prices are higher levels.



Technical Analysis:

NCDEX RM Seed Futures

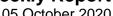
RMSEED 2011(NCRMDX0)2020/10/02 - Daily B:5555.00 A:5559.00 O 5536.00 H 5536.00 L 5536.00 C 5536.00 ↑ V 18,020 I 21,440 0 +0.00% EMA(9) 5476.4 (18) 5430.3 5550 5500 5450 5400 5350 5300 5250 5200 5150 5100 5050 5000 4950 4900 85 75 65 55 140 90 40 -10 *Note: Daily Chart

RM Seed Spot, Jaipur



Support & Resistance NCDEX RM Seed - Nov. contract						
S1	S2	PCP	R1	R2		
5200	5100	5536	5800	5900		

- > RM seed witnessed gains on buying interest.
- > Prices closed above 18-day EMA.
- > RSI and stochastic are rising in the neutral zone.
- MACD is heading in positive territory.
- The prices are expected to feature gains during the week.
- ➤ Trade Recommendation (NCDEX Rapeseed-Mustard Nov.) Week: BUY Above 5530. Levels: Target 5630; T2- 5730, SL –.5470.





Annexure

Oilseed Prices at Key Spot Markets:

Prices (Rs/QtI)				Change
01-0	ct-20	25-S	ep-20	
Low	High	Low	High	
3820	3870	3825	3875	-5
Closed	Closed	Closed	Closed	-
3930	3980	4050	4100	-120
3400	3730	3000	3750	-20
3425	3780	3365	3775	5
3075	3725	3380	3810	-85
3765	3825	3855	3915	-90
3650	3785	3740	3875	-90
3685	3735	3780	3830	-95
3535	3635	3630	3730	-95
3735	3835	3855	3955	-120
3485	3565	3605	3685	-120
3745	3865	3835	3955	-90
3515	3645	3605	3725	-80
•	•	•	•	
5630	5635	5570	5575	60
5200	5250	5150	5200	50
5050	5150	4950	5000	150
5330	5335	5325	5330	5
5225	5325	5100	5200	125
5524	5714	5357	5548	167
5105	5225	5070	5190	35
5450	5500	5350	5400	100
810	810	830	830	-20
•	•	•	•	
NA	NA	3050	4500	-
	Low 3820 Closed 3930 3400 3425 3075 3765 3650 3685 3535 3735 3485 3745 3515 5630 5200 5050 5330 5225 5524 5105 5450	Low High 3820 3870 Closed Closed 3930 3980 3400 3730 3425 3780 3075 3725 3765 3825 3650 3785 3685 3735 3535 3635 3745 3865 3745 3865 3515 3645 5630 5635 5200 5250 5050 5150 5330 5335 5225 5325 5450 5500 810 810	Low High Low 3820 3870 3825 Closed Closed Closed 3930 3980 4050 3400 3730 3000 3425 3780 3365 3075 3725 3380 3765 3825 3855 3650 3785 3740 3685 3735 3780 3535 3635 3630 3735 3835 3855 3485 3565 3605 3745 3865 3835 3515 3645 3605 5630 5635 5570 5200 5250 5150 5050 5150 4950 5330 5335 5325 5225 5325 5100 5524 5714 5357 5105 5225 5070 5450 5500 5350	Low High Low High 3820 3870 3825 3875 Closed Closed Closed Closed 3930 3980 4050 4100 3400 3730 3000 3750 3425 3780 3365 3775 3075 3725 3380 3810 3765 3825 3855 3915 3650 3785 3740 3875 3685 3735 3780 3830 3535 3635 3630 3730 3735 3835 3855 3955 3485 3565 3605 3685 3745 3865 3835 3955 3515 3645 3605 3725 5630 5635 5570 5575 5200 5250 5150 5200 5330 5335 5325 5330 5225 5325 5100 5200 <





Latur	4900	5000	5100	5200	-200
Sholapur	4400	4900	0	0	4900

Soybean Prices are in INR/qtl. (1 bag=90 kg). Mandi prices – Loose, Mustard Seed Prices are in INR/qt (1 bag=85 kg) C – Condition (42%), *Groundnut seed in Rs/20 kg, Sunflower Seed in Rs/qtl.

Oilseed Arrivals in Key Centers:

Commodity / Centre	Arrivals	Arrivals in Bags/Qtl	
Soybean	01-Oct-20	25-Sep-20	
Madhya Pradesh	NA	NA	-
Maharashtra	70000	70000	Unch
Rajasthan	35000	20000	15000
Bundi (Raj)	1800	800	1000
Baran (Raj)	5000	1200	3800
Jhalawar (Raj)	2500	1700	800
Rapeseed/Mustard			
Rajasthan	75000	70000	5000
Alwar	900	5000	-4100
Sri Ganganagar	600	1000	-400
Kota	1000	1500	-500
Groundnut Seed			
Rajkot (Gujarat)	1000	300	700
Sunflower Seed			
Sholapur (Maharashtra)	1500	0	1500

Other Oilseed Prices at Mumbai (INR/100 Kg):

Oilseeds	1-Oct-20	25-Sep-20	Change
Groundnut Kernel	6250	6350	-100
Gr. Bolds 60/70	NA	0	-
Gr. Javas 60/70	NA	0	-
Gr Javas 70/80	NA	0	-
Gr.Javas 80/90	NA	0	
KardiSeed 2% Exp Qly	4000	4000	Unch
Sesame White 98/2/1 FM	8700	8700	Unch
Whitish 95/5/FFA/1FM	8500	8500	Unch



05 October 2020

Brown 48/2 FFA/4 FM	8300	8300	Unch
Brown 48/3 FFA/4 FM	7900	7900	Unch
Brown 48/4 FM/* No FFA Guarantee	7500	7500	Unch
Sunflower Seed	4200	4200	Unch
Niger Seed (4% FM)	6600	6600	Unch

MSP of Rabi Oilseeds for Marketing Season 2021-22-GOI

SI. No	Crops	MSP for Rabi 2021-22	MSP for Rabi 2020-21	Increase in MSP (Absolute)
1	Rapeseed-mustard	4,650	4,425	225
2	Safflower	5,327	5,215	112

The Cabinet Committee on Economic Affairs (CCEA) chaired by the Hon'ble Prime Minister Shri Narendra Modi has approved the increase in the Minimum Support Prices (MSPs) for all mandated Rabi crops for marketing season 2021-22.

Government has increased the MSP of Rabi crops for marketing season 2021-22, to ensure remunerative prices to the growers for their produce. This increase in MSP is in line with the recommendations of Swaminathan Commission.

Among the Rabi oilseeds the MSP for rapeseed-mustard has been increased to Rs. 4,650 per quintal for marketing season 2021-22 from Rs. 4,425 per quintal in 2020-21 an increase of Rs. 225 a quintal.

The MSP of safflower to Rs. 5,327 a quintal from earlier Rs. 5,215 per quintal an increase of Rs 112 per quintal.



MSP of Kharif Oilseeds for Marketing Season 2020-21 - GOI

SI. No	Crops	MSP for Kharif 2020-21	MSP for Kharif 2019-20	Increase in MSP (Absolute)
1	Groundnut	5275	5090	185
2	Sunflower seed	5885	5650	235
3	Soybean (yellow)	3880	3710	170
4	Sesamum	6855	6485	370
5	Nigerseed	6695	5940	755

The Cabinet Committee on Economic Affairs (CCEA) chaired by the Hon'ble Prime Minister Shri Narendra Modi has approved the increase in the Minimum Support Prices (MSPs) for all mandated Kharif crops for marketing season 2020-21.

Government has increased the MSP of Kharif crops for marketing season 2020-21, to ensure remunerative prices to the growers for their produce.

Among the Kharif oilseeds the MSP for groundnut has been increased to Rs. 5275 per quintal for marketing season 2020-21 from Rs.5090 per quintal in 2019-20 an increase of Rs.185 a quintal.

The MSP of sunflower to Rs. 5885 a quintal from earlier Rs. 5650 per quintal an increase of Rs 235 per quintal, Soybean-yellow to Rs. 3880 a quintal to Rs. 3710 per quintal last season, an increase of Rs. 170 a quintal, Sesamum to Rs. 6855 a quintal from 6485 earlier, an increase of Rs. 370 a quintal and the MSP of Nigerseed have been increased to Rs. 6695 a quintal from Rs. 5940 a quintal earlier, increase of Rs 755 per quintal.

Among all the Kharif crops, the highest increase in MSP is proposed for Nigerseed (Rs 755 per quintal) followed by Sesamum (Rs 370 per quintal), Urad (Rs 300 per quintal) and Cotton (long staple) (Rs 275 per quintal). The differential remuneration is aimed at encouraging crop diversification.



India's Oilseeds Production Seen at 25.73 Mn T vs 22.32 Mn in 1st Adv Est. for 2020-21- GOI

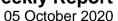
The 1st Advance Estimates of production of oilseeds for 2020-21 have been released by the Department of Agriculture, Cooperation and Farmers Welfare on 22nd September, 2020. The assessment of production of different crops is based on the feedback received from States and validated with information available from other sources.

The estimated production of major Kharif Oilseeds during 2020-21 is as under:

Kharif Oilseeds - 257.29 lakh tonnes in 2020-21 vs 223.16 lakh tonnes in 2019-20

- Groundnut 95.35 lakh tonnes vs 83.67 lakh tonnes in the 4th Advance Estimate.
- Castorseed 17.24 lakh tonnes vs 18.49 lakh tonnes
- Sesamum 7.49 lakh tonnes vs 7.50 lakh tonnes
- Nigerseed 0.63 lakh tonnes vs 0.42 lakh tonnes
- Soybean 135.83 lakh tonnes vs 112.15 lakh tonnes
- Sunflower 0.75 lakh tonnes vs 0.94 lakh tonnes.

The production estimates does not include the Rabi oilseeds' (rapeseed-mustard, safflower, rabi groundnut, rabi sunflower and Linseed) output estimates as its marketing season starts from February.





Sown Area – *Rabi* Oilseeds, India

In the final official Rabi oilseeds planting report, by the Ministry of Agriculture, the total coverage area under Rabi oilseeds is reported at 80.3 lakh hectares, slightly down 0.1% from 80.37 lakh ha in the corresponding period of last year. Of the major oilseeds, rapeseed-mustard sowing is reported down by 0.4% at 69.51 lha compared to 69.76 lha during the corresponding period of last year. Groundnut at 4,76 lha vs 4.59 lha, safflower at 0.63 lha vs 0.43 lha, sunflower at 1.04 lha vs 1.13 lha, sesamum 0.56 vs 0.71 and Linseed at 3.46 lha vs 3.44 lha during the same period last year.

Area in Lakh Hectares

Сгор	Normal Area (5 Year Avg.)	2019-20	2018-19	% Change
Rapeseed/Mustard	60.48	69.51	69.76	-0.4
Groundnut	7.76	4.76	4.59	3.7
Safflower	1.41	0.63	0.43	46.5
Sunflower	2.96	1.04	1.13	-8.0
Sesamum	3.12	0.56	0.71	-21.1
Linseed	2.99	3.46	3.44	0.6
Others	0.14	0.34	0.31	9.7
Total Oilseeds	78.86	80.3	80.37	-0.1

Source: MoA, GOI

The information and opinions contained in the document have been compiled from sources believed to be reliable. The company does not warrant its accuracy, completeness and correctness. Use of data and information contained in this report is at your own risk. This document is not, and should not be construed as, an offer to sell or solicitation to buy any commodities. This document may not be reproduced, distributed or published, in whole or in part, by any recipient hereof for any purpose without prior permission from the Company. IASL and its affiliates and/or their officers, directors and employees may have positions in any commodities mentioned in this document (or in any related investment) and may from time to time add to or dispose of any such commodities (or investment). Please see the detailed disclaimer at http://www.agriwatch.com/Disclaimer.asp

© 2020 Indian Agribusiness Systems Pvt Ltd.