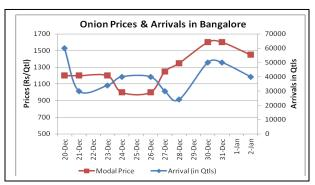
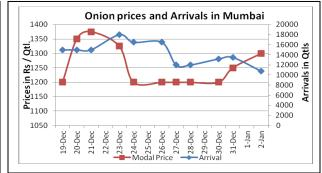
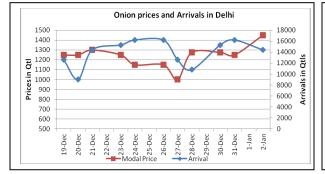
Onion Fundamentals:

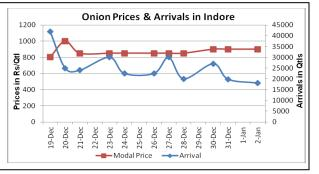
- In Delhi, wholesale prices are in the range of Rs 1300 to Rs 1600/ quintal whereas prices in retail market are in the range of Rs 2500/ quintal.
- Across the country prices of onion are continuously falling with increase in arrivals from major producing regions like Maharashtra, Rajasthan, M.P and Karnataka.
- In Delhi, 60% onion is arriving in market from Rajasthan and rest is arriving in market from M.P, Gujarat and little quantity from Maharashtra.
- Government has slashed the MEP (Minimum Export Price) to \$ 150/ ton from \$ 350/ton so that onion export may be encouraged.
- In Lasalgaon and Pimaplgaon market daily average arrival is approximately 25000 quintal and modal prices are hovering in the range of Rs 1000-Rs 1400/ quintal each respectively.

Onion wholesale Prices & Arrivals in Producing & Consumption Centers









(Source: AGRIWATCH)

Onion Prices & Arrivals in Major Mandis as on 2.1.2014

Mandis	Nashik	Lasalgaon	Pimpalgaon	Niphad	Pune	Indore	Delhi	Bangalore
Price (Rs/Qtl)	1100-1300	1100-1450	1000-1300	600-1100	1000-1400	500-1300	1300-1600	1400-1500
Arrivals (Qtl)	1000	30000	32500	7500	12000	18000	14400	40000

Onion Prices & Arrivals in Major Mandis as on 31.12.2013

Mandis	Nashik	Lasalgaon	Pimpalgaon	Niphad	Pune	Indore	Delhi	Bangalore
Price (Rs/Qtl)	1100-1500	1000-1350	1000-1250	700-1224	1100-1500	500-1300	1000-1500	1400-1800
Arrivals (Qtl)	1000	28000	30000	6250	8250	19800	16200	50000

(Source: AGRIWATCH)





Onion Prices in major markets - Wholesale vs. Retail as on 2 January 2014

Centre	Min. Price	Max. Price	Modal Price	Retail Price
AHMEDABAD	900	1300	1100	1200
BANGALORE	1000	1600	1300	2300
BARAUT	1300	1400	1350	1700
BHOPAL	700	900	800	1100
BHUBANESHWAR	2100	2200	2150	2500
CHANDIGARH	1300	1500	1400	2200
CHENNAI	1600	1800	1700	2800
DELHI	1187	1675	1431	2500
GUWAHATI	1700	1800	1750	2500
INDORE	500	1300	900	2000
JAIPUR	1100	1200	1160	2000
JAMMU	1300	1400	1350	1800
LASALGAON	1000	1450	1200	1700
LUCKNOW	1000	1150	1075	1400
MUMBAI	1200	1400	1300	2500
NASIK	1000	1400	1210	1600
PATNA	1500	1600	1550	2000
PIMPALGAON	1000	1511	1201	1750
PUNE	1000	1400	1200	2000
RAIPUR	1300	1500	1400	2000
SRINAGAR	2500	2800	2600	3000
SURAT	1200	1500	1400	2500
TRIVANDRUM	1800	2200	2000	2700

(Source: State Civil Supplies Dept)

Disclaimer

The information contained in this document has been compiled by Agriwatch from sources believed to be reliable, such as NHB, Agmarknet, etc. and directly from traders in mandis. However, users of this data are requested to use the information with due caution and crosscheck with other sources. This document is not, and should not be construed as an offer to sell or buy any commodities. This document may not be reproduced, distributed or published without the express consent of SFAC



