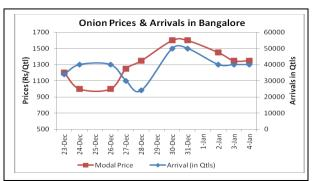
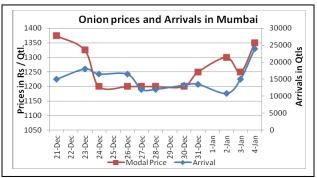
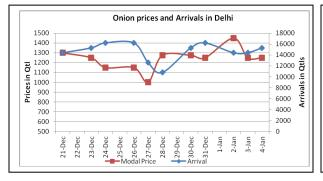
Onion Fundamentals:

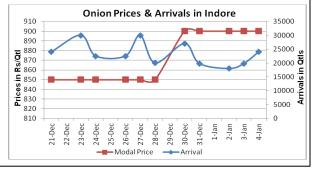
- In Delhi, 60% onion is arriving in market from Rajasthan and rest is arriving in market from M.P, Gujarat and little quantity from Maharashtra.
- In Delhi, wholesale prices are in the range of Rs 1000 to Rs 1500/ quintal whereas prices in retail market are in the range of Rs 2500/ quintal.
- Across the country prices of onion are continuously falling with increase in arrivals from major producing regions like Maharashtra, Rajasthan, M.P and Karnataka.
- Government has slashed the MEP (Minimum Export Price) to \$ 150/ ton from \$ 350/ton so that onion export may be encouraged.
- In Lasalgaon and Pimaplgaon market daily average arrival is approximately 25000 quintal and modal prices are hovering in the range of Rs 1000-Rs 1400/ quintal each respectively.

Onion wholesale Prices & Arrivals in Producing & Consumption Centers









(Source: AGRIWATCH)

Onion Prices & Arrivals in Major Mandis as on 4.1.2014

• • • • • • • • • • • • • • • • • • • •	<u> </u>	iviajo: iviai						
Mandis	Nashik	Lasalgaon	Pimpalgaon	Niphad	Pune	Indore	Delhi	Bangalore
Price (Rs/Qtl)	1000-1200	Closed	Closed	500-1300	Closed	500-1300	1000-1500	1200-1500
Arrivals (Qtl)	1000			5250		24000	15300	40000

Onion Prices & Arrivals in Major Mandis as on 3.1.2014

Mandis	Nashik	Lasalgaon	Pimpalgaon	Niphad	Pune	Indore	Delhi	Bangalore
Price (Rs/Qtl)	1200-1500	1200-1300	1000-1250	Closed	1100-1300	500-1300	1000-1500	1200-1500
Arrivals (Qtl)	2000	22500	30000	-	14000	19800	14400	40000

(Source: AGRIWATCH)





Onion Prices in major markets - Wholesale vs. Retail as on 4 January 2014

Centre	Min. Price	Max. Price	Modal Price	Retail Price
BHUBANESHWAR	1500	1700	1600	2250
CHANDIGARH	1500	2000	1750	2000
CHENNAI	1600	1800	1700	2600
DELHI	1187	1700	1443	2500
GUWAHATI	1600	1800	1700	2500
INDORE	500	1300	900	2300
JAIPUR	1150	1250	1205	2100
JAMMU	1400	1500	1450	2000
LUCKNOW	950	1100	1025	1300
MUMBAI	1250	1600	1400	2000
NASIK	1100	1300	1210	1500
PATNA	1600	1700	1650	2000
RAIPUR	1400	1500	1450	2000
RANCHI	1200	1600	1300	2000
SHIMLA	1400	1600	1450	2000
SRINAGAR	2200	2500	2400	2800
SURAT	1100	1200	1150	2200
TRIVANDRUM	1600	2300	1850	2700

(Source: State Civil Supplies Dept)

Disclaimer

The information contained in this document has been compiled by Agriwatch from sources believed to be reliable, such as NHB, Agmarknet, etc. and directly from traders in mandis. However, users of this data are requested to use the information with due caution and crosscheck with other sources. This document is not, and should not be construed as an offer to sell or buy any commodities. This document may not be reproduced, distributed or published without the express consent of SFAC



