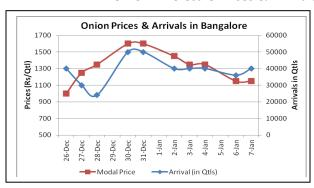
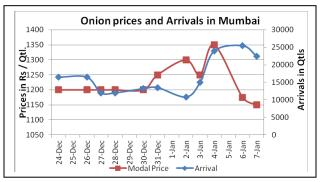
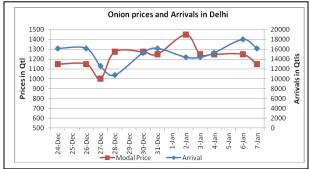
Onion Fundamentals:

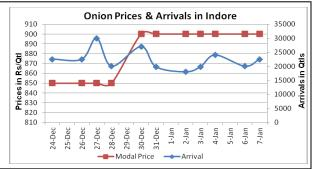
- In December, onion export was almost doubled to 133290 MT compared to previous month total export of 66236 MT
- In Delhi, wholesale prices are in the range of Rs 900 to Rs 1500/ quintal whereas prices in retail market are in the range of Rs 2500/ quintal.
- In Solapur and Bangalore, approximately 40000 quintals of onion are arriving on a daily basis which is maximum arrivals across all the markets.
- Across the country prices of onion are continuously falling with increase in arrivals from major producing regions like Maharashtra, Rajasthan, M.P and Karnataka.
- In Lasalgaon and Pimaplgaon market daily average arrival is approximately 22000 and 27000 quintal respectively whereas modal prices are hovering in the range of Rs 1100-Rs 1250/ quintal each respectively.

Onion wholesale Prices & Arrivals in Producing & Consumption Centers









(Source: AGRIWATCH)

Onion Prices & Arrivals in Major Mandis as on 7.1.2014

Mandis	Nashik	Lasalgaon	Pimpalgaon	Niphad	Pune	Indore	Delhi	Bangalore
Price (Rs/Qtl)	-	1000-1200	1000-1300	600-1150	1000-1400	500-1300	900-1400	1000-1300
Arrivals (Qtl)	-	20000	10000	30000	16875	22500	16200	40000

Onion Prices & Arrivals in Major Mandis as on 6.1.2014

Mandis	Nashik	Lasalgaon	Pimpalgaon	Niphad	Pune	Indore	Delhi	Bangalore
Price (Rs/Qtl)	1000-1200	1000-1300	1000-1200	600-1150	900-1300	500-1300	1000-1500	1000-1300
Arrivals (Qtl)	2000	18000	37500	30000	20000	20000	18000	36000

(Source: AGRIWATCH)





Onion Prices in major markets - Wholesale vs. Retail as on 7 January 2014

Centre	Min. Price	Max. Price	Modal Price	Retail Price
BANGALORE	950	1350	1160	1800
BARAUT	1300	1400	1350	1700
BHUBANESHWAR	1700	1900	1800	2300
CHANDIGARH	1150	1250	1200	1800
DELHI	1125	1650	1387	2500
GUWAHATI	1900	2100	2000	2500
HYDERABAD	700	1000	800	1400
JAIPUR	1050	1150	1105	1900
JAMMU	1400	1500	1450	2000
LASALGAON	901	1401	1125	1600
LUCKNOW	1300	1500	1400	2000
MUMBAI	1100	1500	1300	2000
NAGPUR	1125	1500	1313	4000
NASIK	1100	1300	1210	1500
PATNA	1700	1800	1750	2400
PIMPALGAON	911	1312	1051	1500
PUNE	1000	1400	1200	2000
RANCHI	1250	1550	1460	2000
SHIMLA	1400	1600	1500	2000
SRINAGAR	2000	2500	2300	2800
SURAT	600	800	700	1600

(Source: State Civil Supplies Dept)

Disclaimer

The information contained in this document has been compiled by Agriwatch from sources believed to be reliable, such as NHB, Agmarknet, etc. and directly from traders in mandis. However, users of this data are requested to use the information with due caution and crosscheck with other sources. This document is not, and should not be construed as an offer to sell or buy any commodities. This document may not be reproduced, distributed or published without the express consent of SFAC



