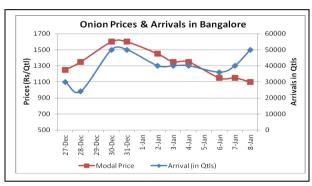
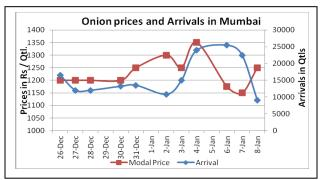
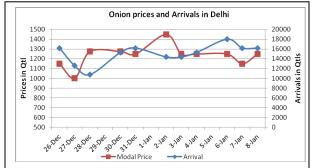
Onion Fundamentals:

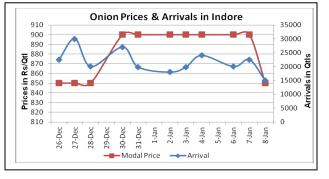
- According to sources in Pimpalgaon, approximately 70% of kharif onion has already arrived in market and rest is expected to come in next few weeks.
- In Nashik and Satana, arrival of kharif crop has almost over and late kharif arrival has started arriving in market.
- In Delhi, wholesale prices are in the range of Rs 900 to Rs 1500/ quintal whereas prices in retail market are in the range of Rs 2500/ quintal.
- In Solapur and Bangalore, approximately 40000 quintals of onion are arriving on a daily basis which is maximum arrivals across all the markets.
- In Lasalgaon and Pimaplgaon market daily average arrival is approximately 22000 and 27000 quintal respectively whereas modal prices are hovering in the range of Rs 1100-Rs 1250/ quintal each respectively.

Onion wholesale Prices & Arrivals in Producing & Consumption Centers









(Source: AGRIWATCH)

Onion Prices & Arrivals in Major Mandis as on 8.1.2014

Mandis	Nashik	Lasalgaon	Pimpalgaon	Niphad	Pune	Indore	Delhi	Bangalore
Price (Rs/Qtl)	1000-1200	1000-1300	1000-1150	400-1100	1100-1400	500-1200	1000-1500	1000-1200
Arrivals (Qtl)	1400	12000	20000	30000	23400	15000	16200	50000

Onion Prices & Arrivals in Major Mandis as on 7.1.2014

Mandis	Nashik	Lasalgaon	Pimpalgaon	Niphad	Pune	Indore	Delhi	Bangalore
Price (Rs/QtI)	-	1000-1200	1000-1300	600-1150	1000-1400	500-1300	900-1400	1000-1300
Arrivals (QtI)	-	20000	10000	30000	16875	22500	16200	40000

(Source: AGRIWATCH)





Onion Prices in major markets - Wholesale vs. Retail as on 8 January 2014

Centre Name	Min. Price (Rs/QtI)	Max. Price (Rs/Qtl)	Modal Price (Rs/Qtl)	Retail Price (Rs/QtI)	
AMRITSAR	1100	1350	1250	2000	
BANGALORE	900	1260	1100	1800	
BARAUT	1400	1500	1450	1800	
BHOPAL	700	900	800	1000	
BHUBANESHWAR	1600	1800	1700	2200	
CHANDIGARH	1125	1625	1375	2000	
CHENNAI	1400	1600	1500	2600	
DELHI	1125	1650	1387	2500	
GUWAHATI	2000	2200	2100	2500	
HYDERABAD	800	1400	1000	1600	
JAIPUR	1100	1200	1160	2000	
JAMMU	1400	1500	1450	2000	
LASALGAON	900	1325	1075	1525	
LUCKNOW	1400	1800	1600	2000	
NASIK	1000	1200	1110	1400	
PATNA	1600	1650	1625	2200	
PIMPALGAON	900	1371	1100	1600	
PUNE	1100	1400	1300	2000	
RAIPUR	1400	1500	1450	2000	
RANCHI	1300	1600	1550	2000	
SRINAGAR	2000	2400	2200	2800	
SURAT	1000	1200	1100	2000	

(Source: State Civil Supplies Dept)

The information contained in this document has been compiled by Agriwatch from sources believed to be reliable, such as NHB, Agmarknet, etc. and directly from traders in mandis. However, users of this data are requested to use the information with due caution and crosscheck with other sources. This document is not, and should not be construed as an offer to sell or buy any commodities. This document may not be reproduced, distributed or published without the express consent of SFAC



