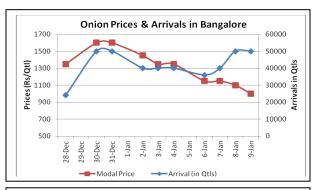
Market Intelligence System

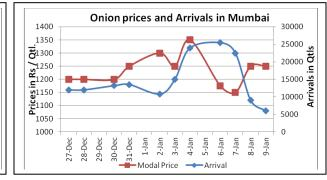
Daily Onion Report 10th January 2014

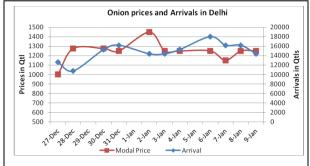
Onion Fundamentals:

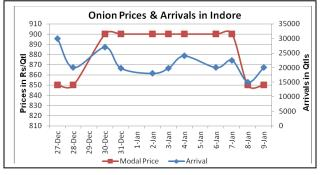
- According to sources in Pimpalgaon, approximately 70% of kharif onion has already arrived in market and rest is expected to come in next few weeks.
- In Nashik and Satana, arrival of kharif crop has almost over and late kharif arrival has started arriving in market.
- In Delhi, wholesale prices are in the range of Rs 900 to Rs 1500/ quintal whereas prices in retail market are in the range of Rs 2500/ quintal.
- In Solapur and Bangalore, approximately 40000 quintals of onion are arriving on a daily basis which is maximum arrivals across all the markets.
- In Lasalgaon and Pimaplgaon market daily average arrival is approximately 22000 and 27000 quintal respectively whereas modal prices are hovering in the range of Rs 1100-Rs 1250/ quintal each respectively.

Onion wholesale Prices & Arrivals in Producing & Consumption Centers









(Source: AGRIWATCH)

Onion Prices & Arrivals in Major Mandis as on 9.1.2014

Mandis	Nashik	Lasalgaon	Pimpalgaon	Niphad	Pune	Indore	Delhi	Bangalore
Price (Rs/Qtl)	900-1100	900-1100	1000-1200	300-1100	900-1200	500-1200	1000-1500	800-1200
Arrivals (Qtl)	2000	18000	22500	22500	13125	20000	14400	50000

Onion Prices & Arrivals in Major Mandis as on 8.1.2014

Mandis	Nashik	Lasalgaon	Pimpalgaon	Niphad	Pune	Indore	Delhi	Bangalore
Price (Rs/Qtl)	1000-1200	1000-1300	1000-1150	400-1100	1100-1400	500-1200	1000-1500	1000-1200
Arrivals (Qtl)	1400	12000	20000	30000	23400	15000	16200	50000

(Source: AGRIWATCH)





Onion Prices in major markets - Wholesale vs. Retail as on 9 January 2014

Centre Name	Min. Price (Rs/Qtl)	Max. Price (Rs/Qtl)	Modal Price (Rs/Qtl)	Retail Price (Rs/Qtl)
AHMEDABAD	1000	1600	1300	1450
AMRITSAR	1200	1400	1300	2000
BANGALORE	850	1300	1075	1800
BHUBANESHWAR	1800	2000	1900	2400
CHANDIGARH	1250	1375	1313	2000
CHENNAI	1400	1600	1500	2600
DEHRADUN	900	1100	1000	2000
DELHI	1000	1562	1281	2200
GANGATOK	2000	2400	2300	2800
HYDERABAD	800	1400	1100	1600
JAIPUR	1150	1250	1205	2100
JAMMU	1500	1600	1550	2000
LASALGAON	900	1361	1050	1600
LUCKNOW	1500	1800	1650	2000
MUMBAI	1000	1400	1200	2000
NASIK	1150	1250	1210	1450
PATNA	1600	1700	1650	2200
PIMPALGAON	850	1301	1001	1500
PUNE	1000	1300	1200	1600
RAIPUR	1400	1500	1455	2000
RANCHI	1270	1600	1580	2000
SRINAGAR	2000	2200	2100	2500
SURAT	1000	1200	1100	2000
TRIVANDRUM	1700	2100	1900	2700

(Source: State Civil Supplies Dept)

Disclaime

The information contained in this document has been compiled by Agriwatch from sources believed to be reliable, such as NHB, Agmarknet, etc. and directly from traders in mandis. However, users of this data are requested to use the information with due caution and crosscheck with other sources. This document is not, and should not be construed as an offer to sell or buy any commodities. This document may not be reproduced, distributed or published without the express consent of SFAC



