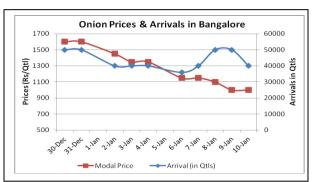
Market Intelligence System

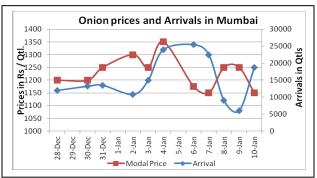
Daily Onion Report 11th January 2014

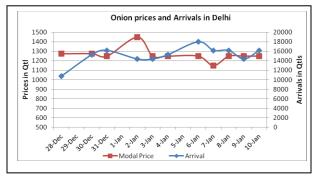
Onion Fundamentals:

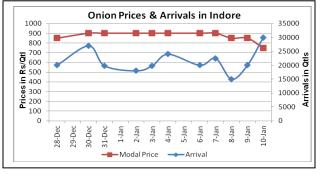
- According to sources in Pimpalgaon, approximately 70% of kharif onion has already arrived in market and rest is expected to come in next few weeks.
- In Nashik and Satana, arrival of kharif crop has almost over and late kharif arrival has started arriving in market
- In Delhi, wholesale prices are in the range of Rs 900 to Rs 1500/ quintal whereas prices in retail market are in the range of Rs 2500/ quintal.
- In Solapur and Bangalore, approximately 40000 quintals of onion are arriving on a daily basis which is maximum arrivals across all the markets.
- In Lasalgaon and Pimaplgaon market daily average arrival is approximately 22000 and 27000 quintal respectively whereas modal prices are hovering in the range of Rs 1100-Rs 1250/ quintal each respectively.

Onion wholesale Prices & Arrivals in Producing & Consumption Centers









(Source: AGRIWATCH)

Onion Prices & Arrivals in Major Mandis as on 10.1.2014

Mandis	Nashik	Lasalgaon	Pimpalgaon	Niphad	Pune	Indore	Delhi	Bangalore
Price (Rs/C	(tl) 1000-1250	800-1000	850-1150	Closed	700-1000	500-1000	1000-1500	800-1200
Arrivals (Q	tl) 2500	20000	22500	Closed	22500	30000	16200	40000

Onion Prices & Arrivals in Major Mandis as on 9.1.2014

Mandis	Nashik	Lasalgaon	Pimpalgaon	Niphad	Pune	Indore	Delhi	Bangalore
Price (Rs/QtI)	900-1100	900-1100	1000-1200	300-1100	900-1200	500-1200	1000-1500	800-1200
Arrivals (QtI)	2000	18000	22500	22500	13125	20000	14400	50000

(Source: AGRIWATCH)





Onion Prices in major markets - Wholesale vs. Retail as on 10 January 2014

Centre	Min. Price	Max. Price	Modal Price	Retail Price
AHMEDABAD	900	1550	1225	1300
AMRITSAR	1100	1400	1250	2000
BANGALORE	1000	1200	1100	2000
BARAUT	1200	1300	1250	1600
BHUBANESHWAR	1700	1900	1800	2300
CHANDIGARH	1500	1750	1625	2500
CHENNAI	1400	1600	1500	2600
DELHI	1000	1562	1281	2200
GANGATOK	2300	2500	2400	2900
GUWAHATI	1900	2100	2000	2500
HYDERABAD	800	1400	1200	1700
JAIPUR	1100	1200	1160	2000
JAMMU	1400	1600	1500	2000
KOLKATA	1500	1625	1563	2300
LASALGAON	600	1299	930	1500
LUCKNOW	1500	1700	1600	2000
MUMBAI	1000	1400	1200	2000
NASIK	1000	1200	1110	1400
PATNA	1600	1650	1625	2000
PIMPALGAON	750	1131	900	1250
PUNE	1100	1400	1300	2000
RAIPUR	1300	1400	1340	2000
RANCHI	1300	1618	1500	2000
SHIMLA	1300	1500	1400	2000
SRINAGAR	2100	2300	2200	2700
SURAT	1000	1200	1100	2000

(Source: State Civil Supplies Dept)

Disclaime

The information contained in this document has been compiled by Agriwatch from sources believed to be reliable, such as NHB, Agmarknet, etc. and directly from traders in mandis. However, users of this data are requested to use the information with due caution and crosscheck with other sources. This document is not, and should not be construed as an offer to sell or buy any commodities. This document may not be reproduced, distributed or published without the express consent of SFAC



