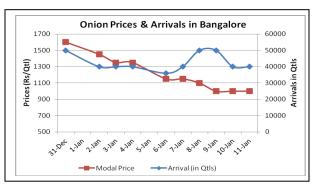
Market Intelligence System

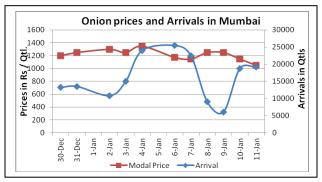
Daily Onion Report 13th January 2014

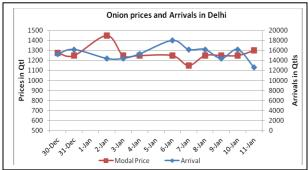
Onion Fundamentals:

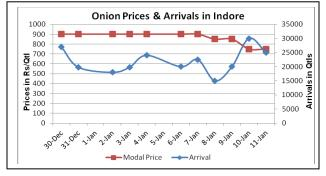
- Sources revealed that, in Pimpalgaon, approximately 70% of kharif onion has already arrived in market and rest is expected to come in next few weeks.
- In Delhi, wholesale prices are in the range of Rs 1000 to Rs 1600/ quintal whereas prices in retail market are in the range of Rs 2500/ quintal.
- In Nashik and Satana, arrival of kharif crop has almost over and late kharif arrival has started arriving in market.
- In Solapur and Bangalore, approximately 40000 quintals of onion are arriving on a daily basis which is maximum arrivals across all the markets.
- In Lasalgaon and Pimaplgaon market daily average arrival is approximately 22000 and 27000 quintal respectively whereas modal prices are hovering in the range of Rs 1100-Rs 1250/ quintal each respectively.

Onion wholesale Prices & Arrivals in Producing & Consumption Centers









(Source: AGRIWATCH)

Onion Prices & Arrivals in Major Mandis as on 11.1.2014

Mandis	Nashik	Lasalgaon	Pimpalgaon	Niphad	Pune	Indore	Delhi	Bangalore
Price (Rs/Qtl)	-	Closed	Closed	600-1100	Closed	500-1000	1000-1600	800-1200
Arrivals (Qtl)	-	Closed	Closed	18000	Closed	25000	12600	40000

Onion Prices & Arrivals in Major Mandis as on 10.1.2014

Mandis	Nashik	Lasalgaon	Pimpalgaon	Niphad	Pune	Indore	Delhi	Bangalore
Price (Rs/Qtl)	1000-1250	800-1000	850-1150	Closed	700-1000	500-1000	1000-1500	800-1200
Arrivals (Qtl)	2500	20000	22500	Closed	22500	30000	16200	40000

(Source: AGRIWATCH)





Market Intelligence System

Onion Prices in major markets – Wholesale vs. Retail as on 11 January 2014

Centre	Min. Price	Max. Price	Modal Price	Retail Price
AHMEDABAD	750	1500	1125	1350
BANGALORE	1000	1200	1100	2000
BHUBANESHWAR	1500	1600	1550	1900
CHANDIGARH	1200	1400	1300	2000
CHENNAI	1600	1800	1700	2800
DEHRADUN	800	1200	1000	2000
GANGATOK	2000	2400	2300	2800
GUWAHATI	1900	2000	1950	2500
HYDERABAD	700	1000	800	1500
JAIPUR	1200	1300	1255	2200
JAMMU	1500	1600	1550	2000
MUMBAI	900	1200	1050	2000
NASIK	1100	1300	1210	1500
PATNA	1400	1500	1450	2000
RAIPUR	1300	1400	1350	2000
SHIMLA	1200	1400	1300	2000
SRINAGAR	2000	2300	2200	3000
SURAT	900	1100	1000	1800

(Source: State Civil Supplies Dept)

Disclaimer

The information contained in this document has been compiled by Agriwatch from sources believed to be reliable, such as NHB, Agmarknet, etc. and directly from traders in mandis. However, users of this data are requested to use the information with due caution and crosscheck with other sources. This document is not, and should not be construed as an offer to sell or buy any commodities. This document may not be reproduced, distributed or published without the express consent of SFAC



